

BAY AREA AIR QUALITY MANAGEMENT

# BOARD OF DIRECTORS MOBILE SOURCE AND CLIMATE IMPACTS COMMITTEE

#### **COMMITTEE MEMBERS**

DAVID CANEPA – CO-CHAIR ROB RENNIE – VICE CHAIR PAULINE RUSSO CUTTER LYNDA HOPKINS DAVINA HURT LORI WILSON KATIE RICE – CO-CHAIR MARGARET ABE-KOGA JOHN GIOIA DAVE HUDSON KAREN MITCHOFF

# THIS MEETING WILL BE CONDUCTED UNDER PROCEDURES AUTHORIZED BY EXECUTIVE ORDER N-29-20 ISSUED BY GOVERNOR GAVIN NEWSOM

# • THE PUBLIC MAY OBSERVE THIS MEETING THROUGH THE WEBCAST BY CLICKING THE LINK AVAILABLE ON THE AIR DISTRICT'S AGENDA WEBPAGE AT

www.baaqmd.gov/bodagendas

# • THE PUBLIC MAY PARTICIPATE REMOTELY VIA ZOOM AT THE FOLLOWING LINK OR BY PHONE

https://bayareametro.zoom.us/j/87255577922

(669) 900-6833 or (408) 638-0968

WEBINAR ID: 872 5557 7922

• THOSE PARTICIPATING BY PHONE WHO WOULD LIKE TO MAKE A COMMENT CAN USE THE "RAISE HAND" FEATURE BY DIALING "\*9". IN ORDER TO RECEIVE THE FULL ZOOM EXPERIENCE, PLEASE MAKE SURE YOUR APPLICATION IS UP TO DATE THURSDAY APRIL 22, 2021 9:30 A.M.

# AGENDA

#### 1. CALL TO ORDER - ROLL CALL

#### PLEDGE OF ALLEGIANCE

#### PUBLIC MEETING PROCEDURE

The Committee Co-Chair shall call the meeting to order and the Clerk of the Boards shall take roll of the Committee members.

This meeting will be webcast. To see the webcast, please visit <u>www.baaqmd.gov/bodagendas</u> at the time of the meeting. Closed captioning may contain errors and omissions and are not certified for their content or form.

**Public Comment on Agenda Items** The public may comment on each item on the agenda as the item is taken up. Members of the public who wish to speak on matters on the agenda for the meeting, will have three minutes each to address the Committee. No speaker who has already spoken on that item will be entitled to speak to that item again.

Staff/Phone (415) 749-

#### 2. APPROVAL OF THE MINUTES OF MARCH 25, 2021

Clerk of the Boards/5073

The Committee will consider approving the attached draft minutes of the Mobile Source and Climate Impacts Committee meeting of March 25, 2021.

# 3. PROJECTS AND CONTRACTS WITH PROPOSED GRANT AWARDS OVER \$100,000 A. Shapiro/8441

<u>ashapiro@baaqmd.gov</u>

The Committee will consider recommending the Board of Directors approve the award of the Carl Moyer Program funding to projects with proposed grant awards in excess of \$100,000 and authorize the Executive Officer/APCO to execute grant agreements for the recommended projects.

#### 4. TRANSPORTATION FUND FOR CLEAN AIR (TFCA) AUDIT #21 RESULTS: AIR DISTRICT-SPONSORED PROGRAMS AND COUNTY PROGRAM MANAGER FUND PROJECTS K. Mak/8660 kmak@baaqmd.gov

The Committee will receive the second part of an informational report summarizing the findings of the compliance audits (Audit #21) of Transportation Fund for Clean Air (TFCA) Air District-Sponsored Programs and County Program Manager Fund Projects.

#### 5. TRANSPORTATION FUND FOR CLEAN AIR COUNTY PROGRAM MANAGER EXPENDITURE PLANS FOR FISCAL YEAR ENDING 2022

H. Cha/8722 hcha@baaqmd.gov

The Committee will consider recommending the Board of Directors approve the award of Fiscal Year Ending 2022 Transportation Fund for Clean Air funds proposed in the County Program Manager Expenditure Plans.

## 6. CLEAN CARS FOR ALL PROGRAM FUNDING

T. Le/8666 tle@baaqmd.gov

The Committee will receive an update on the Clean Cars for All Program and will consider recommending to the Board of Directors adopt a resolution authorizing the Executive Officer/APCO to accept, obligate, and expend up to \$3 million from the California Air Resources Board for the Bay Area Clean Cars for All Program.

#### 7. PUBLIC COMMENT ON NON-AGENDA MATTERS

Members of the public who wish to speak on matters not on the agenda for the meeting, will have three minutes each to address the Committee.

# 8. **COMMITTEE MEMBER COMMENTS**

Any member of the Committee, or its staff, on his or her own initiative or in response to questions posed by the public, may: ask a question for clarification, make a brief announcement or report on his or her own activities, provide a reference to staff regarding factual information, request staff to report back at a subsequent meeting concerning any matter or take action to direct staff to place a matter of business on a future agenda. (Gov't Code § 54954.2)

#### 9. TIME AND PLACE OF NEXT MEETING

Thursday, May 27, 2021, at 9:30 a.m. via webcast, pursuant to procedures authorized by Executive Order N-29-20 issued by Governor Gavin Newsom.

# 10. ADJOURNMENT

The Committee meeting shall be adjourned by the Committee Co-Chair.

# CONTACT: MANAGER, EXECUTIVE OPERATIONS 375 BEALE STREET, SAN FRANCISCO, CA 94105 vjohnson@baaqmd.gov

(415) 749-4941 FAX: (415) 928-8560 BAAQMD homepage: <u>www.baaqmd.gov</u>

• Any writing relating to an open session item on this Agenda that is distributed to all, or a majority of all, members of the body to which this Agenda relates shall be made available at the Air District's offices at 375 Beale Street, Suite 600, San Francisco, CA 94105, at the time such writing is made available to all, or a majority of all, members of that body.

# **Accessibility and Non-Discrimination Policy**

The Bay Area Air Quality Management District (Air District) does not discriminate on the basis of race, national origin, ethnic group identification, ancestry, religion, age, sex, sexual orientation, gender identity, gender expression, color, genetic information, medical condition, or mental or physical disability, or any other attribute or belief protected by law.

It is the Air District's policy to provide fair and equal access to the benefits of a program or activity administered by Air District. The Air District will not tolerate discrimination against any person(s) seeking to participate in, or receive the benefits of, any program or activity offered or conducted by the Air District. Members of the public who believe they or others were unlawfully denied full and equal access to an Air District program or activity may file a discrimination complaint under this policy. This non-discrimination policy also applies to other people or entities affiliated with Air District, including contractors or grantees that the Air District utilizes to provide benefits and services to members of the public.

Auxiliary aids and services including, for example, qualified interpreters and/or listening devices, to individuals who are deaf or hard of hearing, and to other individuals as necessary to ensure effective communication or an equal opportunity to participate fully in the benefits, activities, programs and services will be provided by the Air District in a timely manner and in such a way as to protect the privacy and independence of the individual. Please contact the Non-Discrimination Coordinator identified below at least three days in advance of a meeting so that arrangements can be made accordingly.

If you believe discrimination has occurred with respect to an Air District program or activity, you may contact the Non-Discrimination Coordinator identified below or visit our website at <u>www.baaqmd.gov/accessibility</u> to learn how and where to file a complaint of discrimination.

Questions regarding this Policy should be directed to the Air District's Non-Discrimination Coordinator, Terri Levels, at (415) 749-4667 or by email at <u>tlevels@baaqmd.gov</u>

# BAY AREA AIR QUALITY MANAGEMENT DISTRICT 375 BEALE STREET, SAN FRANCISCO, CA 94105 FOR QUESTIONS PLEASE CALL (415) 749-4941 EXECUTIVE OFFICE: MONTHLY CALENDAR OF AIR DISTRICT MEETINGS

# **APRIL 2021**

| <b>TYPE OF MEETING</b>                                                | DAY       | DATE | TIME      | ROOM                                             |
|-----------------------------------------------------------------------|-----------|------|-----------|--------------------------------------------------|
| Board of Directors Stationary Source and<br>Climate Impacts Committee | Monday    | 19   | 9:00 a.m. | Webcast only pursuant to Executive Order N-29-20 |
| Board of Directors Administration<br>Committee                        | Wednesday | 21   | 9:30 a.m. | Webcast only pursuant to Executive Order N-29-20 |
| Board of Directors Legislative Committee                              | Wednesday | 21   | 1:00 p.m. | Webcast only pursuant to Executive Order N-29-20 |
| Board of Directors Mobile Source and<br>Climate Impacts Committee     | Thursday  | 22   | 9:30 a.m. | Webcast only pursuant to Executive Order N-29-20 |

# **MAY 2021**

| TYPE OF MEETING                                                                    | DAY       | DATE | TIME       | ROOM                                             |
|------------------------------------------------------------------------------------|-----------|------|------------|--------------------------------------------------|
| Board of Directors Special Meeting Budget<br>Hearing                               | Wednesday | 5    | 9:30 a.m.  | Webcast only pursuant to Executive Order N-29-20 |
| Board of Directors Special Meeting                                                 | Wednesday | 5    | 10:00 a.m. | Webcast only pursuant to Executive Order N-29-20 |
| Board of Directors Community Equity,<br>Health and Justice Committee               | Thursday  | 6    | 9:30 a.m.  | Webcast only pursuant to Executive Order N-29-20 |
| Board of Directors Stationary Source and<br>Climate Impacts Committee              | Monday    | 17   | 9:00 a.m.  | Webcast only pursuant to Executive Order N-29-20 |
| Board of Directors Administration<br>Committee                                     | Wednesday | 19   | 9:30 a.m.  | Webcast only pursuant to Executive Order N-29-20 |
| Board of Directors Legislative Committee                                           | Wednesday | 19   | 1:00 p.m.  | Webcast only pursuant to Executive Order N-29-20 |
| Board of Directors Mobile Source and<br>Climate Impacts Committee                  | Thursday  | 27   | 9:30 a.m.  | Webcast only pursuant to Executive Order N-29-20 |
| Board of Directors Technology<br>Implementation Office (TIO) Steering<br>Committee | Friday    | 28   | 1:00 p.m.  | Webcast only pursuant to Executive Order N-29-20 |

## BAY AREA AIR QUALITY MANAGEMENT DISTRICT Memorandum

- To: Chairpersons David Canepa and Katie Rice, and Members of the Mobile Source and Climate Impacts Committee
- From: Jack P. Broadbent Executive Officer/APCO
- Date: April 14, 2021

Re: Approval of the Minutes of March 25, 2021

#### RECOMMENDED ACTION

Approve the attached draft minutes of the Mobile Source and Climate Impacts Committee (Committee) meeting of March 25, 2021.

#### DISCUSSION

Attached for your review and approval are the draft minutes of the Mobile Source and Climate Impacts Committee meeting of March 25, 2021.

Respectfully submitted,

Jack P. Broadbent Executive Officer/APCO

| Prepared by: | <u>Marcy Hiratzka</u> |
|--------------|-----------------------|
| Reviewed by: | Vanessa Johnson       |

Attachment 2A: Draft Minutes of the Mobile Source and Climate Impacts Committee Meeting of March 25, 2021

# AGENDA: 2A-ATTACHMENT

Draft Minutes - Mobile Source and Climate Impacts Committee Meeting of March 25, 2021

Bay Area Air Quality Management District 375 Beale Street, Suite 600 San Francisco, California 94105 (415) 749-5073

#### **DRAFT MINUTES**

Summary of Board of Directors Mobile Source and Climate Impacts Committee Meeting Thursday, March 25, 2021

This meeting was conducted under procedures authorized by executive order N-29-20 issued by Governor Gavin Newsom. Members of the committee participated by teleconference.

#### 1. CALL TO ORDER – ROLL CALL

Mobile Source and Climate Impacts Committee (Committee) Co-Chairperson, Katie Rice, called the meeting to order at 9:32 a.m.

- Present: Co-Chairpersons David Canepa and Katie Rice; Vice Chair Rob Rennie; and Directors Pauline Russo Cutter, John Gioia, Lynda Hopkins, David Hudson, and Karen Mitchoff.
- Absent: Directors Margaret Abe-Koga, Davina Hurt, and Lori Wilson.

Also Present: None.

#### 2. Approval of the Minutes of Meeting of February 25, 2021

Public Comments

No requests received.

#### Committee Comments

None.

#### Committee Action

Director Hudson made a motion, seconded by Director Cutter, to **approve** the Minutes of the Meeting of February 25, 2021; and the motion carried by the following vote of the Committee:

| AYES:    | Canepa, Cutter, Gioia, Hopkins, Hudson, Mitchoff, Rennie, Rice. |
|----------|-----------------------------------------------------------------|
| NOES:    | None.                                                           |
| ABSTAIN: | None.                                                           |
| ABSENT:  | Abe-Koga, Hurt, Wilson.                                         |

# 3. DISCUSSION ON MOBILE SOURCE AND CLIMATE IMPACTS COMMITTEE MISSION STATEMENT, CLIMATE AGENDA, AND SCHEDULE FOR 2021

Damian Breen, Senior Deputy Executive Officer of Operations, gave the staff presentation *Mission Statement, Climate Agenda, and Schedule for 2021*, including: outcome; outline; requested action; background; previous committees' mission statements; proposed mission statement; funding for Electric Vehicles (EV), funding for cleaner vehicles and trip reduction, reducing greenhouse gases (GHG) from transportation; statewide and national coordination; Committee calendar; and feedback requested/prompt.

## Public Comments

No requests received.

## Committee Comments

The Committee and staff discussed the request to enhance and prioritize EV charging infrastructure; whether the Air District's EV Action Plan address the decline in driving, due to the pandemic; concerns about poor land use planning impacting desired vehicle miles travel reductions; lack of EV charging infrastructure at multi-family dwellings; the suggestion of adding language regarding equity goals in the proposed mission statement for the Committee; how many Clean Cars for All transactions have occurred through the Air District, how much money has been allocated for that program; and how many low-income households were awarded funds within that program; the request for regular status updates on the Clean Cars for All Program.

#### Committee Action

Director Mitchoff made a motion, seconded by Director Hudson, to recommend the Board **approves** the proposed Calendar for the Mobile Source and Climate Impacts Committee Meetings for 2021; and the motion carried by the following vote of the Committee:

| AYES:    | Canepa, Cutter, Gioia, Hopkins, Hudson, Mitchoff, Rennie, Rice. |
|----------|-----------------------------------------------------------------|
| NOES:    | None.                                                           |
| ABSTAIN: | None.                                                           |
| ABSENT:  | Abe-Koga, Hurt, Wilson.                                         |

## 4. PROJECTS AND CONTRACTS WITH PROPOSED GRANT AWARDS OVER \$100,000

Chengfeng Wang, Air Quality Program Manager, gave the staff presentation *Projects and Contracts with Proposed Awards over \$100,000*, including: outcome; outline; requested actions; Carl Moyer Program (CMP)/Mobile Source Incentive Fund (MSIF), Community Health Protection Program (CHP), and Funding Agricultural Replacement Measures for Emissions Reductions (FARMER); Transportation Fund for Clean Air (TFCA); incentive funding awarded and recommended since July 2020 by revenue source, project category, and county; and feedback requested/prompt.

#### Public Comments

No requests received.

#### Committee Comments

The Committee and staff discussed the estimated emissions reductions for Project No. 22SBP14 (Milpitas Unified School District electric school bus replacement project); whether there are pending project applications or a lack of applications (across all grant programs); and whether the Air District anticipates that all available grant funding will be allocated by the programs' deadlines, and whether that typically happens.

#### Committee Action

Director Hopkins made a motion, seconded by Director Hudson, to recommend the Board **approves** the award of Carl Moyer Program and Transportation Fund for Clean Air Program funding to projects with proposed grant awards in excess of \$100,000 and **authorizes** the Executive Officer/Air Pollution Control Officer (APCO) to execute grant agreements for the recommended projects; and the motion carried by the following vote of the Committee:

| AYES:    | Canepa, Cutter, Gioia, Hopkins, Hudson, Mitchoff, Rennie, Rice. |
|----------|-----------------------------------------------------------------|
| NOES:    | None.                                                           |
| ABSTAIN: | None.                                                           |
| ABSENT:  | Abe-Koga, Hurt, Wilson.                                         |

# 5. FISCAL YEAR ENDING (FYE) 2022 TRANSPORTATION FUND FOR CLEAN AIR FUNDING ALLOCATION

Ken Mak, Supervising Staff Specialist, gave the staff presentation *TFCA Allocation FYE 2022*, including: outcome; outline; requested action; TFCA background; strategies for reducing emissions; proposed FYE 2022 TFCA funding allocation; trip reduction; clean air vehicles; Air District-sponsored programs; proposed cost effectiveness of Air District-sponsored programs; cost effectiveness evaluation of Air District-sponsored programs; FYE 2022 TFCA timeline; and feedback/requested prompt.

#### Public Comments

No requests received.

#### Committee Comments

The Committee and staff discussed concerns about some of the proposed updates to the costeffectiveness limits for the Air District-sponsored TFCA-funded programs and projects; the decline in transit ridership (prior to and during the pandemic; and how much funding to give transit systems when they are not being frequently used.

# Committee Action

Director Mitchoff made a motion, seconded by Director Cutter, to recommend the Board **approves** the proposed new funding allocation of the TFCA revenues for FYE 2022, the proposed costeffectiveness limits for Air District-sponsored TFCA programs, and **authorizes** the Executive Officer/APCO to enter into funding agreements and contracts up to \$100,000 for recommended projects; and the motion carried by the following vote of the Committee:

| AYES:    | Canepa, Cutter, Gioia, Hopkins, Hudson, Mitchoff, Rennie, Rice. |
|----------|-----------------------------------------------------------------|
| NOES:    | None.                                                           |
| ABSTAIN: | None.                                                           |
| ABSENT:  | Abe-Koga, Hurt, Wilson.                                         |

# 6. PUBLIC COMMENT ON NON-AGENDA MATTERS

No requests received.

# 7. COMMITTEE MEMBER COMMENTS

Director Hudson reported that at a League of California Cities' Roundtable Discussion on March 24, the moderator, Susan Price, Assistant City Manager for the City of Costa Mesa, highlighted specific efforts to address homelessness in Sonoma County.

# 8. TIME AND PLACE OF NEXT MEETING

Thursday, April 22, 2021, at 9:30 a.m., via webcast, pursuant to procedures authorized by Executive Order N-29-20 issued by Governor Gavin Newsom.

# 9. ADJOURNMENT

The meeting adjourned at 10:48 a.m.

Marcy Hiratzka Clerk of the Boards

#### BAY AREA AIR QUALITY MANAGEMENT DISTRICT Memorandum

- To: Chairpersons David Canepa and Katie Rice, and Members of the Mobile Source and Climate Impacts Committee
- From: Jack P. Broadbent Executive Officer/APCO

Date: April 14, 2021

Re: <u>Projects and Contracts with Proposed Grant Awards Over \$100,000</u>

## RECOMMENDED ACTIONS

Recommend Board of Directors:

- 1. Approve recommended projects with proposed grant awards over \$100,000 as shown in Attachment 1; and
- 2. Authorize the Executive Officer/APCO to enter into all necessary agreements with applicants for the recommended projects.

#### BACKGROUND

The Bay Area Air Quality Management District (Air District) has participated in the Carl Moyer Program (CMP), in cooperation with the California Air Resources Board (CARB), since the program began in fiscal year 1998-1999. The CMP provides grants to public and private entities to reduce emissions of nitrogen oxides (NOx), reactive organic gases (ROG), and particulate matter (PM) from existing heavy-duty engines by either replacing or retrofitting them. Eligible heavy-duty diesel engine applications include on-road trucks and buses, off-road equipment, marine vessels, locomotives, and stationary agricultural pump engines. Since 2018, this funding may also be used to incentivize the installation of infrastructure that will support the deployment of new zero-emissions vehicles and equipment.

Assembly Bill (AB) 923 (Firebaugh), enacted in 2004 (codified as Health and Safety Code (HSC) Section 44225), authorized local air districts to increase their motor vehicle registration surcharge up to an additional \$2 per vehicle. The revenues from the additional \$2 surcharge are deposited in the Air District's Mobile Source Incentive Fund (MSIF). AB 923 stipulates that air districts may use the revenues generated by the additional \$2 surcharge for projects eligible under the CMP.

On March 4, 2020, the Board of Directors (Board) authorized Air District participation in Year 22 of the CMP and authorized the Executive Officer/APCO to execute grant agreements and amendments for projects funded with CMP funds or MSIF revenues with individual grant award amounts up to \$100,000.

In 2017, AB 617 directed the CARB, in conjunction with local air districts to establish the Community Air Protection Program (CAPP). AB 617 provides a new community-focused action framework to improve air quality and reduce exposure to criteria air pollutants and toxic air contaminants in communities most impacted by air pollution. AB 617 includes a variety of strategies to address air quality issues in impacted communities, including community-level monitoring, uniform emission reporting across the State, stronger regulation of pollution sources, and incentives for reducing air pollution and public health impacts from mobile and stationary sources. Funding for incentives to support the AB 617 effort was approved by the California Legislature beginning in fiscal year ending (FYE) 2018. Funding for the CAPP comes from the State's Greenhouse Gas Reduction Fund (GGRF), which is used to reduce criteria pollutants, toxic air contaminants, and greenhouse gases.

In May 2020, the Governor issued a revised budget that authorized up to \$200 million for a third cycle of CAPP incentive funding. On June 17, 2020, the Board authorized the Air District to accept, obligate, and expend up to \$40 million in year-3 CAPP. These funds are primarily distributed through the Air District's Community Health Protection Grant Program to implement projects eligible under the CMP and optionally on-road truck replacements under the Proposition 1B Goods Movement Emission Reduction Program. Staff has also begun working with CARB to expand eligibility to include stationary source projects and projects that have been identified and prioritized by communities with a Community Emissions Reduction Program, pursuant to HSC Section 44391.2.

In February 2018, CARB developed the Funding Agricultural Replacement Measures for Emission Reductions (FARMER) Program Guidelines that outlines requirements for eligible equipment, e.g., agricultural harvesting equipment, heavy-duty trucks, agricultural pump engines, tractors, and other equipment used in agricultural operations. On October 21, 2019, CARB's Executive Officer approved an update to the FARMER Program Guidelines to include eligibility criteria for demonstration projects. The 2020 California State Budget appropriated \$65 million in Fiscal Year 2019-20 GGRF funds to the CARB for the continued reduction of criteria, toxic, and greenhouse gas emissions from the agricultural sector through the FARMER Program. On November 20, 2019, the Board authorized the Air District's participation in the current cycle of the FARMER program.

In 1991, the California State Legislature authorized the Air District to impose a \$4 surcharge on motor vehicles registered within the nine-county Bay Area to fund projects that reduce on-road motor vehicle emissions within the Air District's jurisdiction. The statutory authority and requirements for the Transportation Fund for Clean Air (TFCA) are set forth in the HSC Sections 44241 and 44242. Sixty percent of TFCA funds are awarded by the Air District to eligible projects and programs implemented directly by the Air District (e.g., Spare the Air program) and to a program referred to as the Regional Fund. Each year, the Board allocates funding and adopts policies and evaluation criteria that govern the expenditure of TFCA monies. The remaining forty percent of TFCA funds are passed through to the designated County Program Manager in each of the nine counties within the Air District's jurisdiction that in turn award TFCA funds to eligible projects within their communities.

On April 15, 2020 and July 15, 2020, the Board authorized funding allocations for use of the sixty percent of the TFCA revenue in FYE 2021, cost-effectiveness limits for Air District-sponsored FYE 2021 programs, and the Executive Officer/APCO to execute grant agreements and amendments for projects with individual grant award amounts up to \$100,000. On June 3, 2020, the Board adopted policies and evaluation criteria for the FYE 2021 Regional Fund program.

Projects with grant award amounts over \$100,000 are brought to the Mobile Source and Climate Impacts Committee for consideration at least on a quarterly basis. Staff reviews and evaluates grant applications based upon the respective governing policies and guidelines established by the CARB, the Board, and other funding agencies.

## DISCUSSION

# **Carl Moyer Program and Community Health Protection Grant Program:**

For the FYE 2021, the Air District had approximately \$45.9 million available in CMP, MSIF, Community Health Protection (CHP) Grant Program, and FARMER funds for eligible projects, including approximately \$3.4 million from prior year funds. The Air District accepts project applications on a rolling basis and evaluates them on a first-come, first-served basis.

As of March 22, 2021, the Air District had received or evaluated 106 project applications. Of the applications that were evaluated between February 23, 2021 and March 22, 2021, five eligible projects have proposed grant awards over \$100,000. Three off-road agricultural projects will replace four pieces of mobile, diesel-powered equipment. One marine project will replace two propulsion diesel engines of a tugboat. One school bus project will replace four compressed natural gas school buses with cleaner CNG buses. These projects will reduce over 21.4 tons of NOx, ROG, and PM per year. Staff recommends the allocation of \$4,206,270 for these projects from a combination of CMP, FARMER, Community Health Protection, and MSIF revenues. Attachment 1, Table 1, provides additional information on these projects.

Attachment 2 lists all of the eligible projects that have been awarded by the Air District between July 1, 2020 and March 22, 2021, and includes information about equipment category, award amounts, estimated emissions reductions, and county location. To date, approximately 66% of the funds<sup>1</sup> have been awarded or allocated to low-income residents or to projects that reduce emissions in Air District designated Community Air Risk Evaluation (CARE) areas or disadvantaged (Senate Bill (SB) 535) and/or low-income (AB 1550) communities. This percentage will change over time as the remaining funds are awarded later in the fiscal year and as more complete information about the location of projects and program participants becomes available.

<sup>&</sup>lt;sup>1</sup> For the purpose of determining whether funding was awarded or allocated to low-income residents or to projects that reduce emissions in CARE, SB 535, and/or low-income AB 1550 communities, funds awarded and allocated to date does not include any amounts awarded to regional projects where all communities receive the benefit. It also does not include amounts awarded to projects where the location of the benefit is unknown until additional information becomes available.

## **Transportation Fund for Clean Air Program:**

For the FYE 2021, the Air District had approximately \$31.44 million in TFCA monies available for eligible projects and programs consisting of new and prior-year revenues. The Air District accepts project applications for certain project categories on a rolling basis and evaluates them on a first-come, first-served basis. As of March 22, 2021, the Air District had received six project applications. There were no other projects evaluated between February 23, 2021, and March 22, 2021, with proposed grant awards over \$100,000.

Attachment 3, Table 1, lists all eligible TFCA projects that have been evaluated and awarded between July 1, 2020 and March 22, 2021, including information about the project category, award amount, estimated emissions reduction, and county location. To date, approximately 89% of the funds have been awarded or allocated to low-income residents or to projects that reduce emissions in CARE, SB 535, and/or low-income AB 1550 communities. This percentage will change over time as the remaining funds are awarded later in the fiscal year and as more complete information about the location of projects and program participants becomes available.

## BUDGET CONSIDERATION/FINANCIAL IMPACT

None. The Air District distributes the CMP, MSIF, Community Health Protection Grant Program, and TFCA funding to project sponsors on a reimbursement basis. Funding for administrative costs is provided by each funding source.

Respectfully submitted,

Jack P. Broadbent Executive Officer/APCO

| 1 2           | Alona Davis, Linda Hui, and Chad White<br>Karen Schkolnick              |
|---------------|-------------------------------------------------------------------------|
| A., 1 , 1     |                                                                         |
| Attachment I: | Projects with grant awards greater than \$100,000                       |
| Attachment 2: | CMP/MSIF, FARMER and Community Health Protection Grant Program projects |
|               | awarded and allocated between 7/1/20 and 3/22/21                        |
| Attachment 3: | TFCA projects awarded and allocated projects between 7/1/20 and 3/22/21 |
| Attachment 4: | Summary of funding awarded and allocated between 7/1/20 and 3/22/21     |

#### Table 1 - Carl Moyer Program/ Mobile Source Incentive Fund, FARMER, and Community Health Protection Grant Program projects with grant awards greater than \$100k (Evaluated between 2/23/21 and 3/22/21)

| Project # | Applicant name Project Category Project Description |              | Proposed contract award                                                                                                                                                                  | Total project cost |               | ion Redu<br>ns per ye | County |       |              |
|-----------|-----------------------------------------------------|--------------|------------------------------------------------------------------------------------------------------------------------------------------------------------------------------------------|--------------------|---------------|-----------------------|--------|-------|--------------|
|           |                                                     |              |                                                                                                                                                                                          |                    |               | NOx                   | ROG    | PM    | Ī            |
| 22MOY101  | Foss Maritime Company LLC                           | Marine       | Replacement of tugboat's two Tier 2 marine propulsion engines with Tier<br>4 propulsion engines                                                                                          | \$ 2,886,000       | \$ 3,038,487  | 16.443                | 1.467  | 0.548 | Contra Costa |
| 22MOY67   | Morrison Dairy                                      | Off-Road/Ag  | Replace one diesel ag tractor Tier-2 engine with one diesel ag tractor<br>Tier-4 engine. Replace additional diesel ag tractor Tier-1 engine with<br>one diesel ag tractor Tier-4 engine. | \$ 107,400         | \$ 170,807.00 | 0.201                 | 0.026  | 0.023 | Sonoma       |
| 22MOY100  | Poncia Fertilizer, Inc.                             | Off-Road/Ag  | Replace one diesel ag tractor Tier-0 engine with one diesel ag tractor<br>Tier-4 engine                                                                                                  | \$ 166,700         | \$ 185,272    | 1.140                 | 0.111  | 0.059 | Sonoma       |
| 22MOY85   | Bordessa Family Dairies                             | Off-Road/Ag  | Replace one diesel ag tractor Tier-0 engine with one diesel ag tractor<br>Tier-4 engine                                                                                                  | \$ 218,350         | \$ 272,991    | 0.717                 | 0.066  | 0.041 | Sonoma       |
| 22SBP9    | Napa Valley Unified School District                 | School Bus   | Replace four CNG school buses with four low-NOx CNG school buses                                                                                                                         | \$ 827,820         | \$ 827,820    | 0.564                 | 0.055  | 0.000 | Napa         |
|           | · · ·                                               | \$ 4,206,270 | \$ 4,495,377                                                                                                                                                                             | 19.065             | 1.725         | 0.671                 |        |       |              |

|           | AGENDA 3 - ATTACHMENT 2<br>CMP/MSIF, FARMER and Community Health Protection Grant Program projects awarded and allocated |                                    |              |                            |                                                      |       |                                  |       |                           |              |                       |              |
|-----------|--------------------------------------------------------------------------------------------------------------------------|------------------------------------|--------------|----------------------------|------------------------------------------------------|-------|----------------------------------|-------|---------------------------|--------------|-----------------------|--------------|
|           |                                                                                                                          | CMP/N                              | ISIF, FARME  |                            | / Health Protection Gran<br>(between 7/1/20 and 3/2) | 2/21) |                                  |       | ed and allo               | ocated       |                       |              |
| Project # | Equipment category                                                                                                       | Project type                       | # of engines | Proposed contract<br>award | Applicant name                                       |       | sion Reduc<br>fons per ye<br>ROG |       | Board<br>approval<br>date | CARE<br>Area | AB1550/<br>SB535 Area | County       |
| 21MOY203  | Ag/ off-road                                                                                                             | Equipment replacement              | 1            | \$ 60,000.00               | Rider Vineyards dba Joseph<br>Rider                  | 0.104 | 0.005                            | 0.006 | APCO                      | No           | No                    | Napa         |
| 21MOY198  | On-road                                                                                                                  | Equipment replacement              | 1            | \$ 10,000.00               | EPP Transport, LLC                                   | 0.181 | 0.015                            | 0.000 | APCO                      | Yes          | Yes                   | Alameda      |
| 21MOY206  | Ag/ off-road                                                                                                             | Equipment replacement              | 2            | \$ 90,840.00               | Hudson Vineyards LLC                                 | 0.162 | 0.005                            | 0.009 | APCO                      | No           | No                    | Napa         |
| 21MOY210  | On-road                                                                                                                  | Equipment replacement              | 1            | \$ 20,000.00               | Samuel's Trucking                                    | 0.466 | 0.039                            | 0.003 | APCO                      | Yes          | Yes                   | Alameda      |
| 21MOY217  | On-road                                                                                                                  | Equipment replacement              | 1            | \$ 25,000.00               | Daxin Trucking, LLC.                                 | 0.566 | 0.048                            | 0.000 | APCO                      | Yes          | Yes                   | Alameda      |
| 21MOY208  | Ag/ off-road                                                                                                             | Equipment replacement              | 2            | \$ 76,300.00               | M. German & Son Partnership                          | 0.345 | 0.055                            | 0.028 | APCO                      | No           | No                    | Solano       |
| 21MOY209  | Ag/ off-road                                                                                                             | Equipment replacement              | 1            | \$ 48,800.00               | Lum Family Farms Inc                                 | 0.145 | 0.026                            | 0.018 | APCO                      | No           | No                    | Solano       |
| 21MOY214  | Ag/ off-road                                                                                                             | Equipment replacement              | 5            | \$ 255,400.00              | Robledo Vineyard Mgmt LLC                            | 0.563 | 0.092                            | 0.061 | 10/7/2020                 | No           | No                    | Sonoma/ Napa |
| 21MOY212  | On-road                                                                                                                  | Equipment replacement              | 1            | \$ 55,000.00               | Ram Harak & Son Trucking                             | 0.352 | 0.030                            | 0.002 | APCO                      | Yes          | Yes                   | Alameda      |
| 21MOY235  | Ag/ off-road                                                                                                             | Equipment replacement              | 1            | \$ 51,600.00               | Mertens Dairy                                        | 0.213 | 0.038                            | 0.028 | APCO                      | No           | No                    | Sonoma       |
| 21MOY228  | Ag/ off-road                                                                                                             | Equipment replacement              | 3            | \$ 130,200.00              | Turnbull Wine Cellars                                | 0.191 | 0.037                            | 0.026 | 10/7/2020                 | No           | No                    | Napa         |
| 21MOY239  | Ag/ off-road                                                                                                             | Equipment replacement              | 4            | \$ 170,100.00              | Michael Wolf Vineyard Services<br>Inc.               | 0.206 | 0.016                            | 0.021 | 10/7/2020                 | No           | Yes                   | Napa         |
| 21MOY121  | On-road                                                                                                                  | Equipment replacement              | 1            | \$ 15,000.00               | Prabhjit                                             | 0.321 | 0.027                            | 0.000 | APCO                      | No           | Yes                   | San Joaquin  |
| 21MOY218  | Ag/ off-road                                                                                                             | Equipment replacement              | 2            | \$ 76,100.00               | Richard A. Zimmerman                                 | 0.194 | 0.030                            | 0.017 | APCO                      | No           | No                    | Solano       |
| 21MOY240  | On-road                                                                                                                  | Equipment replacement              | 1            | \$ 20,000.00               | Sunny Trucking                                       | 0.301 | 0.025                            | 0.000 | APCO                      | No           | Yes                   | San Joaquin  |
| 21MOY227  | On-road                                                                                                                  | Equipment replacement              | 1            | \$ 40,000.00               | Streamline Trans Inc., dba DM<br>Trucking            | 0.836 | 0.071                            | 0.006 | APCO                      | Yes          | Yes                   | Alameda      |
| 21MOY246  | On-road                                                                                                                  | Equipment replacement              | 1            | \$ 30,000.00               | Ali Transportation                                   | 0.375 | 0.032                            | 0.000 | APCO                      | Yes          | No                    | Alameda      |
| 21MOY241  | Ag/ off-road                                                                                                             | Equipment replacement              | 1            | \$ 62,950.00               | Wight Vineyard Management,<br>Inc.                   | 0.126 | 0.008                            | 0.008 | APCO                      | No           | Yes                   | Napa         |
| 21MOY102  | Off-Road                                                                                                                 | Equipment replacement              | 1            | \$ 48,850.00               | San Mateo Union High School<br>District              | 0.184 | 0.041                            | 0.033 | APCO                      | No           | Yes                   | San Mateo    |
| 21MOY166  | Ag/ off-road                                                                                                             | 2-for-1<br>Equipment<br>Replacment | 1            | \$ 39,400.00               | Beckstoffer Vineyards Napa<br>Valley                 | 0.250 | 0.037                            | 0.025 | APCO                      | No           | No                    | Napa         |
| 21MOY223  | On-road                                                                                                                  | Equipment replacement              | 1            | \$ 30,000.00               | Oakland Container Trucking                           | 0.525 | 0.038                            | 0.000 | APCO                      | Yes          | Yes                   | Alameda      |

|           |                       |                       |              |                            | /between 7/1/20 and 3/22                                  | ,     | /21)<br>Emission Reductions |       |                           |              |                       |                                            |
|-----------|-----------------------|-----------------------|--------------|----------------------------|-----------------------------------------------------------|-------|-----------------------------|-------|---------------------------|--------------|-----------------------|--------------------------------------------|
| Project # | Equipment<br>category | Project type          | # of engines | Proposed contract<br>award | Applicant name                                            |       | ons per ye<br>ROG           |       | Board<br>approval<br>date | CARE<br>Area | AB1550/<br>SB535 Area | County                                     |
| 21MOY265  | Ag/ off-road          | Equipment replacement | 1            | \$ 182,700.00              | Paul P. Bianchi, Inc                                      | 1.251 | 0.138                       | 0.079 | 11/18/2020                | No           | No                    | Sonoma                                     |
| 21MOY245  | Ag/ off-road          | Equipment replacement | 4            | \$ 143,400.00              | Ilsley Brothers Farming, LLC                              | 0.209 | 0.078                       | 0.035 | 11/18/2020                | No           | No                    | Napa                                       |
| 21MOY236  | Ag/ off-road          | Equipment replacement | 1            | \$ 604,150.00              | Morrison Cazares Boyer<br>Construction inc.               | 1.060 | 0.098                       | 0.056 | 11/18/2020                | No           | No                    | Napa                                       |
| 21MOY232  | Off-Road              | Equipment replacement | 1            | \$ 125,000.00              | L.H. Voss Materials                                       | 0.725 | 0.036                       | 0.018 | 11/18/2020                | Yes          | Yes                   | Alameda/ Contra<br>Costa                   |
| 21SBP196  | School Bus            | Equipment replacement | 2            | \$ 258,081.00              | Fairfield-Suisun Unified School<br>District               | 0.113 | 0.001                       | 0.000 | 11/18/2020                | No           | Yes                   | Solano                                     |
| 21MOY249  | On-road               | Equipment replacement | 1            | \$ 25,000.00               | Jeevan Trucking Inc                                       | 0.478 | 0.040                       | 0.000 | APCO                      | Yes          | Yes                   | Alameda                                    |
| 21MOY221  | Ag/ off-road          | Equipment replacement | 2            | \$ 91,650.00               | Robert J Camozzi II                                       | 0.211 | 0.024                       | 0.021 | APCO                      | No           | No                    | Sonoma                                     |
| 21MOY257  | On-road               | Equipment replacement | 1            | \$ 25,000.00               | Harpinderpal Singh                                        | 0.466 | 0.035                       | 0.000 | APCO                      | Yes          | Yes                   | Alameda                                    |
| 21MOY238  | Ag/ off-road          | Equipment replacement | 1            | \$ 64,700.00               | Foley Family Farms, LLC                                   | 0.141 | 0.018                       | 0.012 | APCO                      | No           | No                    | Sonoma                                     |
| 21MOY281  | Ag/ off-road          | Equipment replacement | 1            | \$ 42,200.00               | Palm Drive Vineyards LLC                                  | 0.044 | 0.005                       | 0.006 | APCO                      | No           | No                    | Sonoma                                     |
| 21MOY233  | Ag/ off-road          | Equipment replacement | 1            | \$ 62,000.00               | RR Farms                                                  | 0.071 | 0.011                       | 0.008 | APCO                      | No           | No                    | Sonoma                                     |
| 21MOY272  | Ag/ off-road          | Equipment replacement | 1            | \$ 58,000.00               | StoneMar Properties, LLC                                  | 0.100 | 0.005                       | 0.006 | APCO                      | No           | No                    | Contra Costa                               |
| 21MOY280  | Ag/ off-road          | Equipment replacement | 1            | \$ 64,400.00               | Barbour Vineyards Management<br>LLC                       | 0.113 | 0.007                       | 0.007 | APCO                      | No           | No                    | Napa                                       |
| 21MOY274  | Ag/ off-road          | Equipment replacement | 3            | \$ 120,500.00              | Green Valley Cattle Co.                                   | 0.205 | 0.035                       | 0.021 | 12/16/2020                | No           | No                    | Solano                                     |
| 21MOY251  | Ag/ off-road          | Equipment replacement | 1            | \$ 50,300.00               | Wild Oak Vineyards LLC                                    | 0.086 | 0.019                       | 0.015 | APCO                      | No           | No                    | Solano                                     |
| 22MOY2    | On-road               | Equipment replacement | 1            | \$ 35,000.00               | Mandeep Singh                                             | 0.337 | 0.029                       | 0.000 | APCO                      | Yes          | Yes                   | Alameda                                    |
| 22MOY4    | Marine                | Engine<br>Replacement | 1            | \$ 128,000.00              | Happy Hooker Sportfishing                                 | 0.307 | -0.008                      | 0.019 | 12/16/2020                | Yes          | Yes                   | Alameda                                    |
| 21MOY234  | On-road               | Engine<br>Replacement | 1            | \$ 35,000.00               | Jianye Trucking Inc.                                      | 0.674 | 0.057                       | 0.000 | APCO                      | Yes          | Yes                   | Alameda                                    |
| 21MOY242  | On-road               | Engine<br>Replacement | 1            | \$ 30,000.00               | OJM Trucking Inc.                                         | 0.620 | 0.053                       | 0.000 | APCO                      | Yes          | Yes                   | Alameda                                    |
| 22MOY3    | Marine                | Engine<br>Replacement | 2            | \$ 1,166,000.00            | San Francisco Water Emergency<br>Transportation Authority | 5.570 | 0.500                       | 0.190 | 12/16/2020                | Yes          | Yes                   | Alameda/ Contra<br>Costa/ San<br>Francisco |
| 21MOY172  | Ag/ off-road          | Engine<br>Replacement | 2            | \$ 512,750.00              | George Chiala Farms, Inc.                                 | 1.656 | 0.154                       | 0.089 | 12/16/2020                | No           | No                    | Santa Clara                                |
| 22MOY6    | Ag/ off-road          | Engine<br>Replacement | 1            | \$ 185,400.00              | Mazzetta Dairy                                            | 1.155 | 0.106                       | 0.066 | 12/16/2020                | No           | No                    | Sonoma                                     |
| 21MOY226  | Off-Road              | Engine<br>Replacement | 2            | \$ 141,000.00              | Columbia Electric, Inc.                                   | 0.532 | 0.038                       | 0.035 | 12/16/2020                | Yes          | Yes                   | Alameda/ Contra<br>Costa/ Santa<br>Clara   |

|           | (between 7/1/20 and 3/22/21) Emission Reductions Board Course Approved |                                              |              |                            |                                                    |       |             |       |                  |              |                       |                         |
|-----------|------------------------------------------------------------------------|----------------------------------------------|--------------|----------------------------|----------------------------------------------------|-------|-------------|-------|------------------|--------------|-----------------------|-------------------------|
| Project # | Equipment<br>category                                                  | Project type                                 | # of engines | Proposed contract<br>award | Applicant name                                     |       | ons per yea |       | approval<br>date | CARE<br>Area | AB1550/<br>SB535 Area | County                  |
| 21MOY277  | Off-Road                                                               | Engine<br>Replacement                        | 5            | \$ 345,500.00              | R.J.S. & Associates, Inc.                          | 1.815 | 0.171       | 0.107 | 12/16/2020       | Yes          | Yes                   | Santa Clara/<br>Alameda |
| 22MOY13   | Marine                                                                 | Engine<br>Replacement                        | 1            | \$ 140,000.00              | Lion Fisheries, LLC.                               | 0.898 | -0.013      | 0.036 | 12/16/2020       | No           | No                    | San Mateo               |
| 21MOY237  | Ag/ off-road                                                           | Engine<br>Replacement                        | 2            | \$ 85,300.00               | Dirt Farmer & Company, A<br>California Corporation | 0.272 | 0.054       | 0.037 | APCO             | No           | No                    | Sonoma                  |
| 21MOY225  | On-road                                                                | Engine<br>Replacement                        | 1            | \$ 35,000.00               | Longs Mach                                         | 0.453 | 0.034       | 0.000 | APCO             | Yes          | Yes                   | Alameda                 |
| 21MOY264  | On-road                                                                | Equipment replacement                        | 1            | \$ 60,000.00               | McKim Corp                                         | 2.260 | 0.160       | 0.014 | APCO             | No           | Yes                   | Santa Clara             |
| 21MOY261  | On-road                                                                | Equipment replacement                        | 1            | \$ 20,000.00               | Dhillon Trucking                                   | 0.654 | 0.097       | 0.029 | APCO             | Yes          | No                    | Alameda                 |
| 22MOY15   | On-road                                                                | Equipment replacement                        | 1            | \$ 35,000.00               | NCH Trucking                                       | 0.635 | 0.054       | 0.005 | APCO             | Yes          | No                    | Alameda                 |
| 22MOY16   | On-road                                                                | Equipment replacement                        | 1            | \$ 30,000.00               | Sahara Logistics INC DBA<br>Ibrahim Trucking       | 0.410 | 0.035       | 0.000 | APCO             | Yes          | No                    | Alameda                 |
| 21MOY243  | On-road                                                                | Equipment replacement                        | 1            | \$ 40,000.00               | Gill Freightliner                                  | 0.684 | 0.058       | 0.000 | APCO             | Yes          | Yes                   | Alameda                 |
| 22MOY17   | Off-Road                                                               | Equipment replacement                        | 2            | \$ 103,100.00              | Robledo Inc.                                       | 0.313 | 0.048       | 0.028 | 1/20/2021        | No           | No                    | Solano                  |
| 22MOY34   | On-road                                                                | Equipment replacement                        | 1            | \$ 55,000.00               | 26 Pawar Corporation                               | 1.117 | 0.084       | 0.007 | APCO             | Yes          | Yes                   | Santa Clara             |
| 22MOY1    | Ag/ off-road                                                           | Equipment replacement                        | 1            | \$ 33,000.00               | Gerald & Kristy Spaletta                           | 0.046 | 0.044       | 0.011 | APCO             | No           | No                    | Sonoma                  |
| 21MOY275  | Off-Road                                                               | Equipment<br>replacement +<br>Infrastructure | 2            | \$ 90,100.00               | Pine Cone Lumber Co., Inc.                         | 0.068 | 0.011       | 0.004 | APCO             | No           | No                    | Santa Clara             |
| 21MOY271  | On-road                                                                | Equipment<br>Replacement                     | 1            | \$ 30,000.00               | Sarbjit Singh Deol                                 | 0.325 | 0.028       | 0.000 | APCO             | Yes          | Yes                   | Alameda                 |
| 22MOY10   | On-road                                                                | Equipment<br>Replacement                     | 1            | \$ 10,000.00               | Lam Le                                             | 0.153 | 0.012       | 0.000 | APCO             | Yes          | Yes                   | Alameda                 |
| 21MOY278  | On-road                                                                | Equipment<br>Replacement                     | 1            | \$ 40,000.00               | Gurtej Atwal                                       | 0.764 | 0.052       | 0.006 | APCO             | No           | No                    | Alameda                 |
| 22MOY8    | On-road                                                                | Equipment<br>Replacement                     | 1            | \$ 25,000.00               | MP Trucking                                        | 0.364 | 0.031       | 0.000 | APCO             | No           | No                    | San Joaquin             |
| 22MOY35   | On-road                                                                | Equipment<br>Replacement                     | 1            | \$ 35,000.00               | Sahara Logistics INC DBA<br>Ibrahim Trucking       | 0.391 | 0.033       | 0.000 | APCO             | Yes          | No                    | Alameda                 |
| 21MOY285  | On-road                                                                | Equipment<br>Replacement                     | 1            | \$ 40,000.00               | G S Trucking                                       | 0.658 | 0.056       | 0.004 | APCO             | Yes          | Yes                   | Alameda                 |
| 22MOY38   | On-road                                                                | Equipment<br>Replacement                     | 1            | \$ 20,000.00               | Primo Express Transport, Inc                       | 0.394 | 0.033       | 0.003 | APCO             | Yes          | Yes                   | Contra Costa            |
| 21MOY283  | On-road                                                                | Equipment<br>Replacement                     | 1            | \$ 40,000.00               | Sall Trucking                                      | 0.943 | 0.156       | 0.008 | APCO             | Yes          | Yes                   | Alameda                 |
| 22MOY25   | On-road                                                                | Equipment<br>Replacement                     | 1            | \$ 40,000.00               | Sarbjit S Bains                                    | 0.687 | 0.058       | 0.005 | APCO             | No           | Yes                   | Santa Clara             |
| 22MOY26   | On-road                                                                | Equipment<br>Replacement                     | 1            | \$ 25,000.00               | Dharmender Singh Barn                              | 0.530 | 0.045       | 0.000 | APCO             | Yes          | No                    | Alameda                 |

|           |                       |                                              |              |                            | /between 7/1/20 and 3/2                                      | ,      | sion Reduc                            | tions | Board     |     |     |              |
|-----------|-----------------------|----------------------------------------------|--------------|----------------------------|--------------------------------------------------------------|--------|---------------------------------------|-------|-----------|-----|-----|--------------|
| Project # | Equipment<br>category | Project type                                 | # of engines | Proposed contract<br>award | Applicant name                                               |        | (Tons per year) approval CARE AB1550/ |       | County    |     |     |              |
| 22MOY33   | Off-Road              | Equipment<br>Replacement                     | 3            | \$ 153,600.00              | Cornerstone Certified Vineyard                               | 0.396  | 0.068                                 | 0.051 | 1/20/2021 | No  | No  | Sonoma       |
| 22MOY43   | Off-Road              | Equipment<br>Replacement                     | 3            | \$ 128,300.00              | Atlas Vineyard Management,<br>Inc.                           | 0.158  | 0.033                                 | 0.024 | 3/3/2021  | No  | No  | Napa         |
| 22MOY18   | Off-Road              | Equipment<br>Replacement                     | 2            | \$ 259,100.00              | Willotta Ranch                                               | 1.073  | 0.130                                 | 0.073 | 1/20/2021 | No  | No  | Solano       |
| 22MOY39   | Off-Road              | Equipment<br>Replacement                     | 1            | \$ 53,200.00               | Romero Vineyard Management<br>LLC                            | 0.066  | 0.016                                 | 0.012 | APCO      | No  | No  | Napa         |
| 22MOY19   | Marine                | Engine<br>Replacement                        | 6            | \$ 3,715,000.00            | San Francisco Water Emergency<br>Transportation Authority    | 16.822 | 1.500                                 | 0.562 | 1/20/2021 | Yes | Yes | Alameda      |
| 22MOY30   | Marine                | Engine<br>Replacement                        | 2            | \$ 298,000.00              | A.C. Fishing Charters Inc., dba<br>Tigerfish Sportfishing    | 0.515  | 0.002                                 | 0.027 | 1/20/2021 | No  | No  | Alameda      |
| 22MOY21   | Marine                | Engine<br>Replacement                        | 1            | \$ 120,000.00              | Jerry Harold Pemberton                                       | 0.244  | 0.003                                 | 0.009 | 1/20/2021 | No  | No  | San Mateo    |
| 22MOY24   | Ag/ off-road          | Engine<br>Replacement                        | 1            | \$ 139,900.00              | Stanley J Poncia                                             | 0.256  | 0.047                                 | 0.036 | 1/20/2021 | No  | Yes | Sonoma       |
| 21MOY134  | Ag/ off-road          | Equipment replacement                        | 1            | \$ 34,000.00               | Dutton Ranch Corp.                                           | 0.061  | 0.003                                 | 0.003 | APCO      | No  | No  | Sonoma       |
| 22MOY46   | Ag/ off-road          | Equipment replacement                        | 2            | \$ 93,800.00               | Shafer Vineyards                                             | 0.208  | 0.057                                 | 0.024 | APCO      | No  | No  | Napa         |
| 22MOY61   | Ag/ off-road          | Equipment replacement                        | 1            | \$ 141,600.00              | Larry's Produce LLC                                          | 0.360  | 0.039                                 | 0.023 | 3/3/2021  | No  | No  | Solano       |
| 22MOY27   | Ag/ off-road          | Equipment replacement                        | 1            | \$ 223,500.00              | Mark and Lisa Shelley                                        | 1.205  | 0.111                                 | 0.069 | 3/3/2021  | No  | No  | Sonoma       |
| 21SBP211  | School Bus            | Equipment<br>replacement +<br>Infrastructure | 3            | \$ 560,575.00              | Menlo Park City School District                              | 0.160  | 0.011                                 | 0.001 | 3/3/2021  | No  | Yes | San Mateo    |
| 22MOY37   | Ag/ off-road          | Equipment replacement                        | 1            | \$ 347,400.00              | Morrison Chopping, LLC                                       | 2.073  | 0.199                                 | 0.108 | 3/3/2021  | No  | No  | Sonoma       |
| 22MOY68   | Ag/ off-road          | Equipment replacement                        | 1            | \$ 20,000.00               | Roger King                                                   | 0.013  | 0.010                                 | 0.003 | APCO      | No  | No  | Solano       |
| 22MOY51   | Ag/ off-road          | Equipment replacement                        | 1            | \$ 30,100.00               | Robert Lauritsen                                             | 0.024  | 0.023                                 | 0.006 | APCO      | No  | No  | Napa         |
| 22MOY55   | Ag/ off-road          | Equipment replacement                        | 1            | \$ 56,200.00               | Thomas W. Crane                                              | 0.137  | 0.021                                 | 0.012 | APCO      | No  | No  | Sonoma       |
| 22MOY60   | Ag/ off-road          | Equipment replacement                        | 1            | \$ 33,800.00               | Karl Bucher                                                  | 0.019  | 0.017                                 | 0.005 | APCO      | No  | No  | Napa         |
| 22MOY58   | Ag/ off-road          | Equipment replacement                        | 1            | \$ 42,000.00               | Sweetlane Nursery and<br>Vineyards, Inc. dba Grossi<br>Farms | 0.031  | 0.008                                 | 0.007 | APCO      | No  | No  | Sonoma       |
| 22MOY5    | Marine                | Engine<br>replacement                        | 2            | \$ 293,000.00              | Golden Eye 2000                                              | 2.471  | -0.025                                | 0.097 | TBD       | Yes | Yes | Alameda      |
| 22MOY79   | Ag/ off-road          | Equipment replacement                        | 1            | \$ 43,500.00               | Loma del sol farming inc.                                    | 0.088  | 0.020                                 | 0.015 | APCO      | No  | No  | Sonoma       |
| 22MOY82   | Ag/ off-road          | Equipment replacement                        | 1            | \$ 40,800.00               | Gilardi's Family Farm                                        | 0.050  | 0.008                                 | 0.006 | APCO      | No  | Yes | Sonoma       |
| 22MOY69   | Ag/ off-road          | Equipment replacement                        | 2            | \$ 276,450.00              | lelmorini Custom Spreading,<br>LLC                           | 2.124  | 0.200                                 | 0.116 | TBD       | No  | Yes | Marin/Sonoma |

|           | Equipment    |                                              |              | Proposed contract |                                        |          | sion Reduc        |           | Board            | CARE | AB1550/    |              |
|-----------|--------------|----------------------------------------------|--------------|-------------------|----------------------------------------|----------|-------------------|-----------|------------------|------|------------|--------------|
| Project # | category     | Project type                                 | # of engines | award             | Applicant name                         | (1<br>(1 | ons per ye<br>ROG | ar)<br>PM | approval<br>date | Area | SB535 Area | County       |
| 22MOY72   | Ag/ off-road | Equipment replacement                        | 1            | \$ 318,200.00     | West Marin Compost LLC                 | 0.945    | 0.042             | 0.024     | TBD              | No   | Yes        | Marin        |
| 22MOY80   | Ag/ off-road | Equipment replacement                        | 5            | \$ 300,900.00     | Renteria Vineyard Management<br>LLC    | 0.699    | 0.098             | 0.072     | TBD              | No   | No         | Napa/Sonoma  |
| 22SBP14   | School Bus   | Equipment<br>replacement +<br>Infrastructure | 2            | \$ 622,556.00     | Milpitas Unified School District       | 0.191    | 0.018             | 0.001     | TBD              | No   | Yes        | Santa Clara  |
| 22MOY81   | Ag/ off-road | Equipment replacement                        | 2            | \$ 101,800.00     | Stephen Tenbrink                       | 0.285    | 0.033             | 0.022     | TBD              | No   | No         | Solano       |
| 22MOY64   | Ag/ off-road | Equipment replacement                        | 2            | \$ 166,500.00     | Joseph Rider                           | 0.152    | 0.030             | 0.022     | TBD              | No   | No         | Napa         |
| 22MOY77   | Ag/ off-road | Equipment replacement                        | 1            | \$ 41,000.00      | Marc Mondavi                           | 0.035    | 0.008             | 0.006     | APCO             | No   | No         | Napa         |
| 22MOY88   | Ag/ off-road | Equipment replacement                        | 1            | \$ 43,500.00      | Anselmo Farms LLC                      | 0.049    | 0.005             | 0.005     | APCO             | No   | No         | Solano       |
| 21MOY185  | Ag/ off-road | Equipment replacement                        | 1            | \$ 57,300.00      | Wente Bros. dba. Wente<br>Vineyards    | 0.213    | 0.034             | 0.026     | APCO             | Yes  | No         | Solano       |
| 22MOY85   | Ag/ off-road | Equipment replacement                        | 1            | \$ 218,350.00     | Bordessa Family Dairies                | 0.717    | 0.066             | 0.041     | TBD              | No   | No         | Sonoma       |
| 21MOY222  | Ag/ off-road | Equipment replacement                        | 1            | \$ 40,950.00      | Jack Neal and Son Inc                  | 0.092    | 0.015             | 0.011     | APCO             | No   | No         | Napa         |
| 22MOY87   | Ag/ off-road | Equipment replacement                        | 1            | \$ 60,000.00      | Mike K. Waller                         | 0.092    | 0.011             | 0.006     | APCO             | No   | No         | Solano       |
| 22MOY99   | Ag/ off-road | Equipment replacement                        | 1            | \$ 60,000.00      | Daylight Vineyard Management,<br>inc.  | 0.062    | 0.005             | 0.007     | APCO             | No   | No         | Sonoma       |
| 22MOY100  | Ag/ off-road | Equipment replacement                        | 1            | \$ 166,700.00     | Poncia Fertilizer, Inc.                | 1.140    | 0.111             | 0.059     | TBD              | No   | Yes        | Sonoma       |
| 22MOY67   | Ag/ off-road | Equipment replacement                        | 2            | \$ 107,400.00     | Morrison Dairy                         | 0.201    | 0.026             | 0.023     | TBD              | No   | No         | Sonoma       |
| 22SBP9    | School Bus   | Equipment replacement                        | 4            | \$ 827,820.00     | Napa Valley Unified School<br>District | 0.564    | 0.055             | 0.000     | TBD              | No   | Yes        | Napa         |
| 22MOY101  | Marine       | Equipment replacement                        | 2            | \$ 2,886,000.00   | Foss Maritime Company LLC              | 16.443   | 1.467             | 0.548     | TBD              | Yes  | Yes        | Contra Costa |
|           | 106          | Projects                                     | 163          | \$ 20,005,572     |                                        | 88.0     | 8.1               | 3.4       |                  |      |            |              |

|          |                           | Table 1 - TFCA projects a                                                                                                                 |              |                                          |       | 512212   | 1)      |                           |              |                   |              |
|----------|---------------------------|-------------------------------------------------------------------------------------------------------------------------------------------|--------------|------------------------------------------|-------|----------|---------|---------------------------|--------------|-------------------|--------------|
|          |                           |                                                                                                                                           |              |                                          | Emiss | on Red   | uctions | Board/ APCO Approval Date | CARE<br>Area | AB1550<br>/ SB535 | County       |
| Project# | Project Category          | Project Description                                                                                                                       | Award Amount | Applicant Name                           | (tor  | is per y | ear)    |                           |              |                   |              |
|          |                           |                                                                                                                                           |              |                                          | NOX   | ROG      | РМ      |                           | Alea         | Area              |              |
| 20R30    | Bicycle Facilities        | Upgrade 12.6 miles of Class II bikeways to Class IV in Fremont                                                                            | \$130,000    | City of Fremont                          | 0.005 | 0.006    | 0.014   | 7/15/20                   | No           | No                | Alameda      |
| 20R31    | Bicycle Facilities        | Install and maintain 520 electronic bicycle locker spaces at 22 Caltrain<br>stations in San Francisco, San Mateo and Santa Clara counties | \$1,041,000  | Peninsula Corridor Joint Powers<br>Board | 0.097 | 0.139    | 0.306   | 7/15/20                   | No           | No                | Multi-County |
| 20R32    | Bicycle Facilities        | Install 1.9 miles of Class IV bikeways in Hayward                                                                                         | \$200,790    | City of Hayward                          | 0.040 | 0.055    | 0.134   | 10/7/20                   | Yes          | Yes               | Alameda      |
| 21HMF01  | LD Vehicles               | Lease and operate 200 light-duty electric vehicles                                                                                        | \$1,000,000  | Flexdrive Services, LLC                  | 0.241 | 0.132    | 0.297   | 7/15/20                   | Yes          | Yes               | Regional     |
| 21R02    | LD Vehicles               | Vehicle Buy Back Program                                                                                                                  | \$300,000    | BAAQMD                                   | N/A   | N/A      | N/A     | 6/3/20                    | N/A          | N/A               | Regional     |
| 21R04    | LD Vehicles               | Clean Cars For All                                                                                                                        | \$10,000,000 | BAAQMD                                   | N/A   | N/A      | N/A     | 7/15/20                   | TBD*         | Yes               | Regional     |
| 20R35    | On-road Trucks &<br>Buses | Purchase four electric delivery vans and scrap six existing vehicles                                                                      | \$116,000    | Santa Clara VTA                          | 0.061 | 0.017    | 0.005   | 11/18/20                  | TBD*         | TBD*              | Santa Clara  |
| 20R14    | Trip Reduction            | State Route 37 Rideshare                                                                                                                  | \$184,500    | Solano Transportation Authority          | 0.104 | 0.113    | 0.169   | 12/16/20                  | No           | No                | Multi-County |
| 21R01    | Trip Reduction            | Enhanced Mobile Source & Commuter Benefits Enforcement                                                                                    | \$850,000    | BAAQMD                                   | N/A   | N/A      | N/A     | 7/15/20                   | N/A          | N/A               | Regional     |
| 21R03    | Trip Reduction            | Spare The Air/Intermittent Control Programs                                                                                               | \$2,290,000  | BAAQMD                                   | N/A   | N/A      | N/A     | 6/3/20                    | N/A          | N/A               | Regional     |
| 21RSB01  | School Bus                | Match funding for Project #21SBP211 for the replacement of two diesel<br>buses with electric school buses                                 | \$732,552    | BAAQMD                                   | N/A** | N/A**    | N/A**   | 3/3/21                    | No           | Yes               | San Mateo    |
| 21RSB02  | School Bus                | Match funding for Project #22SBP14 for the replacement of one diesel<br>bus with a electric school bus                                    | \$204,598    | BAAQMD                                   | N/A** | N/A**    | N/A**   | Pending                   | No           | Yes               | Santa Clara  |
| Total    | 12                        | Projects                                                                                                                                  | \$17,049,440 |                                          | 0.548 | 0.463    | 0.924   |                           |              |                   |              |

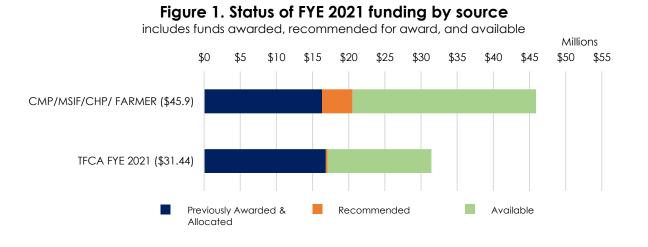
Table 1 - TFCA projects awarded and allocated (between 7/1/20 and 3/22/21)

\*Funds have been allocated to these programs and project and results will be determined at the end of project period. \*\*Emission reductions are fully reported under the Carl Moyer Program to prevent double counting.

# Figures 1-3 Summary of funding awarded and allocated between 7/1/20 and 3/22/21 from the following revenue sources:

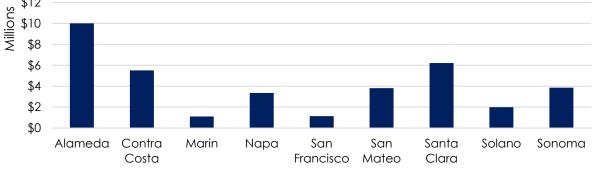
Carl Moyer Program (CMP)

- Mobile Source Incentive Fund (MSIF)
- Transportation Fund for Clean Air (TFCA)
- Community Health Protection Program (CHP) Funding Agricultural Replacement Measures for Emission Reductions (FARMER)

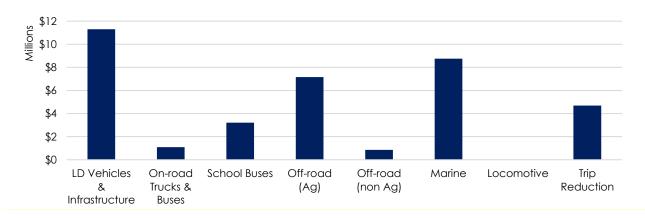


# Figure 2. Funding awarded and allocated in FYE 2021 by county:

includes funds awarded & recommended for award







Attachment 4 | Page 1

\$12

#### BAY AREA AIR QUALITY MANAGEMENT DISTRICT Memorandum

- To: Chairpersons David Canepa and Katie Rice, and Members of the Mobile Source and Climate Impacts Committee
- From: Jack P. Broadbent Executive Officer/APCO
- Date: April 14, 2021
- Re: Transportation Fund for Clean Air (TFCA) Audit #21 Results: Air District-Sponsored <u>Programs and County Program Manager Fund Projects</u>

## **RECOMMENDED ACTION**

None; receive and file.

#### BACKGROUND

In 1991 the California State Legislature authorized the Bay Area Air Quality Management District (Air District) to impose a \$4 surcharge on motor vehicles registered within the nine-county Bay Area to fund projects that reduce on-road motor vehicle emissions. Since 1992, the Air District has allocated these funds to its Transportation Fund for Clean Air (TFCA) Program to fund eligible projects and programs. The statutory authority for the TFCA and requirements of the program are set forth in California Health and Safety Code (HSC) Sections 44241 and 44242.

Sixty percent of TFCA funds are awarded by the Air District to eligible projects and programs implemented directly by the Air District (i.e., Air District-sponsored programs) and through a grant program known as the Regional Fund. The remaining 40% of TFCA funds are forwarded to the designated agency within each Bay Area county to be distributed via the County Program Manager Fund.

HSC Section 44242 requires that the Air District conduct an audit of projects and programs funded with TFCA monies, at least once every two years. The Air District typically conducts an audit of Regional Fund projects and Air District-Sponsored programs annually and County Program Manager Fund projects biennially. On October 4, 2017, the Air District's Board of Directors (Board) approved the award of a contract to Simpson & Simpson, LLP for audit services, including a financial and compliance review of TFCA-funded projects and programs. On January 20, 2021, the Board approved an extension of that contract of up to two additional years.

#### **DISCUSSION**

The *Audit Summary Reports*, included as Attachments 1 & 2, summarize the results of Audit #21 conducted by Simpson & Simpson covering Regional Fund projects, Air District-sponsored programs, and County Program Manager Fund projects that were completed prior to June 30, 2019. There were no findings for the Regional Fund projects and the results of this audit were presented to the Mobile Source Committee on December 2, 2020.

This staff report focuses only on the results of the audited Air District-sponsored programs and the County Program Manager Fund projects. For the purpose of the TFCA audits, projects and programs are considered "completed" after all funded project equipment has been purchased and placed into service or all contracted services have been conducted and the Air District has approved a project sponsor's final invoice, which documents the project sponsor's expenditure of all eligible project funds. *For the audit of Air District-sponsored projects and County Manager Fund programs no financial findings were identified, but one compliance finding, which is further discussed below in the County Program Manager Fund section, was identified.* A list of the projects and programs that were reviewed for Audit #21 is available in Appendix B in each of the attached reports.

Audit field work was conducted by Simpson & Simpson, LLP during the months of March 2020 through February 2021. Following the completion of field work, Simpson & Simpson, LLP issued a draft audit report to each of the project sponsors and offered an opportunity to those with any preliminary findings to provide a management response.

#### **Results for TFCA Air District-Sponsored Programs**

The Audit Summary Report for the TFCA Air District-Sponsored Programs is included as Attachment 1. Appendix B of this report contains a list of the projects and programs that were audited. **There were no reported findings.** 

The lack of findings in Air District-Sponsored Program projects reflects an overall improvement in the Air District's adherence to program requirements and is the result of actions taken by Air District staff over the years to improve and strengthen its own administrative processes.

#### **Results for TFCA County Program Manager Fund Program**

The Audit Summary Report for the County Program Manager Fund is included as Attachment 2. Appendix B of this report contains a list of the projects and programs that were audited. There was one compliance finding reported regarding Contra Costa Transportation Authority's (CCTA) TFCA County Program Manager administrative funds. The auditors noted that they were unable to verify the administrative funds expended because CCTA historically has allocated hours allowed for this TFCA Program by the budget, which is set annually, instead of by actual expenditures.

The CCTA's management response acknowledges that CCTA has since changed their payroll procedure to timecards and will be able to meet future audit requirements. For this reason, staff considers this audit finding to be corrected and CCTA remains in good standing as long as they continue to abide by the improvements that are described in their own management's response.

Air District staff will continue to work closely with the County Program Managers to improve and strengthen administrative processes and will also be updating the County Program Manager Fund Expenditure Plan Guidance to clarify the audit-compliant requirements.

A discussion of the audit process, results, and the steps that Air District staff has taken to ensure continued compliance with program requirements will be presented at the Committee meeting.

#### BUDGET CONSIDERATION/FINANCIAL IMPACT

None. Administrative costs for the TFCA audit and staff are provided by the funding source.

Respectfully submitted,

Jack P. Broadbent Executive Officer/APCO

| Prepared by: | <u>Hannah Cha and Linda Hui</u>             |
|--------------|---------------------------------------------|
| Reviewed by: | Karen Schkolnick, Minda Berbeco and Ken Mak |

Attachment 1: TFCA Audit #21 Summary Report for the TFCA Regional Fund and Air District-Sponsored Programs

Attachment 2: TFCA Audit #21 Summary Report for the TFCA County Program Manager Fund Program

# 04/22/2021 MOBILE SOURCE AND CLIMATE IMPACTS COMMITTEE

# **ATTACHMENT 1**

#### BAY AREA AIR QUALITY MANAGEMENT DISTRICT

TRANSPORTATION FUND FOR CLEAN AIR PROGRAM

AUDIT NO. 21 SUMMARY REPORT



# BAY AREA AIR QUALITY MANAGEMENT DISTRICT TRANSPORTATION FUND FOR CLEAN AIR PROGRAM

# **Table of Contents**

# Page

| 1. | Introduction                                       | 1  |
|----|----------------------------------------------------|----|
| 2. | Project Description                                | 1  |
| 3. | Audit Process                                      | 2  |
| 4. | Project Sponsor Findings                           | 3  |
| 5. | Other Program Compliance Review                    | 4  |
| Ap | ppendix:                                           |    |
| A  | A- Health and Safety Code Sections 44241 and 44242 | 6  |
| E  | 3- Listing of Audited Projects                     | 10 |

#### 1 – INTRODUCTION

The Bay Area Air Quality Management District (Air District) was created by the California legislature in 1955. The Air District's structure, operating procedures and authority are established by Division 26 of the California Health and Safety Code.

The Air District includes seven counties: Alameda, Contra Costa, Marin, Napa, San Francisco, San Mateo and Santa Clara and portions of two other counties, Southwestern Solano and Southern Sonoma. The Air District is governed by a twenty-two-member Board of Directors that includes representatives from all of the above counties.

The Air District's jurisdiction is limited principally to policing non-vehicular sources of air pollution within the Bay Area, primarily industry pollution and burning. Any company wishing to build or modify a facility in the Bay area must first obtain a permit from the Air District to ensure that the facility complies with all applicable rules.

The Air District also acts as the program administrator for Transportation Fund for Clean Air (TFCA) funds and Mobile Source Incentive funds (MSIF) derived from Assembly Bill 434 and Assembly Bill 923 respectively. TFCA and MSIF funding comes from a \$4 and \$2 surcharge, respectively, on motor vehicles registered within the Air District. TFCA funding may only be used to fund eligible projects that reduce motor vehicle emissions and support the implementation of the transportation and mobile source control measures in the Clean Air Plan in place at time of award. All projects must fall within the categories listed in State Law (Health and Safety Code Section 44241).

The Health and Safety Code requires the Air District to pass-through no less than 40% of the TFCA revenues raised within a particular county, after audit and administrative costs, to that county's designated Program Manager. The remaining 60% is for Regional Fund grants and is being allocated to projects on a competitive basis. Projects are evaluated using the Air District's Board adopted evaluation and scoring criteria.

#### 2 – PROGRAM DESCRIPTION

Health and Safety Code Section 44223 and 44225 authorize a surcharge on the motor vehicle registration fee (surcharge) to be used by the Bay Area Air Quality Management District (Air District) and local governments specifically for programs to reduce air pollution from motor vehicles. The Department of Motor Vehicles collects the surcharge and allocates the amounts to the Air District. The Air District administers these funds through the Transportation Fund for Clean Air (TFCA) Program. Under the TFCA Program, money is allocated to two funds: (1) 60% is placed in the Regional Fund and allocated to agencies on a competitive basis by the Air District and (2) 40% is placed in the Program Manager Fund and allocated to designated agencies. Allowable projects under Health and Safety Code Section 44241 include the following:

- The implementation of ridesharing programs.
- The purchase or lease of clean fuel buses for school districts and transit operators.
- The provision of local feeder bus or shuttle service to rail and ferry stations and to airports.
- Implementation and maintenance of local arterial traffic management, including, but not limited to, signal timing, transit signal preemption, bus stop relocation and "smart streets."

#### 2 – PROGRAM DESCRIPTION (continued)

- Implementation of rail-bus integration and regional transit information systems.
- Implementation of demonstration projects in telecommuting and in congestion pricing of highways, bridges, and public transit.
- Implementation of vehicle-based projects to reduce mobile source emissions, including, but not limited to, engine repowers, engine retrofits, fleet modernization, alternative fuels, and advanced technology demonstrations.
- Implementation of a smoking vehicles program.
- Implementation of an automobile buy-back scrappage program operated by a governmental agency.
- Implementation of bicycle facility improvement projects that are included in an adopted countywide bicycle plan or congestion management program.
- The design and construction by local public agencies of physical improvements that support development projects that achieve motor vehicle emission reductions. The projects and the physical improvements shall be identified in an approved area-specific plan, redevelopment plan, general plan, or other similar plan.

State law requires that any agency receiving TFCA funding be subject to an audit, at least once every two years. Health and Safety Code Section 44242 provides the legal compliance guidelines for the Air District to follow in the event revenues are not spent appropriately or when projects do not result in emission reductions. Health and Safety Code Sections 44241 and 44242 are provided in Appendix A.

The Air District retained the firm of Simpson and Simpson LLP to conduct TFCA financial and compliance Audit No. 21, which included Regional Fund projects and Air District-sponsored programs completed prior to June 30, 2019. These audits were conducted during the months of March 2020 through February 2021.

A total of 6 individual project sponsors and 11 projects were audited, with \$3,697,129 total funds expended for projects included in Audit No. 21. A listing of the projects audited is provided in Appendix B.

Unmodified opinions were issued on all 6 financial audit reports.

#### **3 – AUDIT PROCESS**

The audits were designed to address numerous financial and compliance objectives; however, the principal objectives of the audits were to (1) provide assurance that amounts reported in the Schedules of Expenditures are fairly stated, and (2) determine whether projects financed through the Air District's Regional Fund met funding agreement requirements. The audit procedures were specifically designed for TFCA financial and compliance requirements, which is described below:

#### Audit of the Schedules of Expenditures

The financial audits were conducted in accordance with auditing standards generally accepted in the United States of America and the standards applicable to financial audits contained in Government Auditing Standards, issued by the Comptroller General of the United States.

## **3 – AUDIT PROCESS (continued)**

Procedures performed included, but were not limited to:

- Gaining an understanding of the project sponsors' internal controls over financial reporting of the TFCA program through observation, inquiry, and supporting documentation.
- Tracing expenditures related to the TFCA program to the project sponsor's accounting records.
- Validating TFCA expenditures related to vendor disbursements, payroll, and administrative charges to supporting documentation.
- Conducting interviews with project sponsors to inquire about known, alleged or suspected fraud related to the program.

#### Compliance Auditing Procedures

The audits were performed in accordance with the requirements outlined in the Health and Safety Code, individual funding agreements and Government Auditing Standards. The principal focus of the compliance auditing procedures was to ensure TFCA expenditures were paid in accordance with the program's objectives (Health and Safety Code Section (HSC) 44241). Compliance audits were planned and performed to obtain reasonable assurance about whether noncompliance with the types of compliance requirements referred to in the HSC could have a direct and material effect on projects reported in the Schedules occurred.

The audit includes examining, on a test basis, evidence about the project sponsor's compliance with those requirements and performing such other procedures as considered necessary in the circumstances.

Auditing procedures performed included, but were not limited to:

- Testing expenditures for allowable costs in accordance with Section 44241 of the Health and Safety Code.
- Verifying that the project sponsor used the TFCA funds for the reduction of emissions from motor vehicles.

#### 4 – PROJECT SPONSOR FINDINGS

#### Audit of the Schedules of Expenditures

No project sponsor findings were identified for the projects audited as part of Audit No. 21.

#### Compliance Auditing Procedures

No project sponsor findings were identified for the projects audited as part of Audit No. 21.

#### **5 – OTHER PROGRAM COMPLIANCE REVIEW**

An Agreed Upon Procedures (AUP) engagement was performed to test the project sponsor's compliance with other aspects of the TFCA Funding Agreement. These procedures were determined and prepared by the Air District for the auditors to perform.

The auditors issued a separate AUP Report over their results of the procedures performed.

APPENDIX A

# HEALTH AND SAFETY CODE SECTIONS 44241 AND 44242

#### BAY AREA AIR QUALITY MANAGEMENT DISTRICT TRANSPORTATION FUND FOR CLEAN AIR PROGRAM Appendix A - Health and Safety Code Sections 44241 and 44242 For Audit No. 21

#### 44241

- (a) Fee revenues generated under this chapter in the bay district shall be subvened to the bay district by the Department of Motor Vehicles after deducting its administrative costs pursuant to Section 44229.
- (b) Fee revenues generated under this chapter shall be allocated by the bay district to implement the following mobile source and transportation control projects and programs that are included in the plan adopted pursuant to Sections 40233, 40717, and 40919:
  - (1) The implementation of ridesharing programs.
  - (2) The purchase or lease of clean fuel buses for school districts and transit operators.
  - (3) The provision of local feeder bus or shuttle service to rail and ferry stations and to airports.
  - (4) Implementation and maintenance of local arterial traffic management, including, but not limited to, signal timing, transit signal preemption, bus stop relocation and "smart streets."
  - (5) Implementation of rail-bus integration and regional transit information systems.
  - (6) Implementation of demonstration projects in telecommuting and in congestion pricing of highways, bridges, and public transit. No funds expended pursuant to this paragraph for telecommuting projects shall be used for the purchase of personal computing equipment for an individual's home use.
  - (7) Implementation of vehicle-based projects to reduce mobile source emissions, including, but not limited to, engine repowers, engine retrofits, fleet modernization, alternative fuels, and advanced technology demonstrations.
  - (8) Implementation of a smoking vehicles program.
  - (9) Implementation of an automobile buy-back scrappage program operated by a governmental agency.
  - (10) Implementation of bicycle facility improvement projects that are included in an adopted countywide bicycle plan or congestion management program.
  - (11) The design and construction by local public agencies of physical improvements that support development projects that achieve motor vehicle emission reductions. The projects and the physical improvements shall be identified in an approved area-specific plan, redevelopment plan, general plan, or other similar plan.

#### BAY AREA AIR QUALITY MANAGEMENT DISTRICT TRANSPORTATION FUND FOR CLEAN AIR PROGRAM Appendix A - Health and Safety Code Sections 44241 and 44242 For Audit No. 21

#### 44241 (continued)

- (c) (1) Fee revenue generated under this chapter shall be allocated by the bay district for projects and programs specified in subdivision (b) to cities, counties, the Metropolitan Transportation Commission, transit districts, or any other public agency responsible for implementing one or more of the specified projects or programs. Fee revenue generated under this chapter may also be allocated by the bay district for projects and programs specified in paragraph (7) of subdivision (b) to entities that include, but are not limited to, public agencies, consistent with applicable policies adopted by the governing board of the bay district. Those policies shall include, but are not limited to, requirements for costsharing for projects subject to the policies. Fee revenues shall not be used for any planning activities that are not directly related to the implementation of a specific project or program.
  - (2) The bay district shall adopt cost-effectiveness criteria for fee revenue generated under this chapter that projects and programs are required to meet. The cost-effectiveness criteria shall maximize emissions reductions and public health benefits.
- (d) Not less than 40 percent of fee revenues shall be allocated to the entity or entities designated pursuant to subdivision (e) for projects and programs in each county within the bay district based upon the county's proportionate share of fee-paid vehicle registration.
- (e) In each county, one or more entities may be designated as the overall program manager for the county by resolutions adopted by the county board of supervisors and the city councils of a majority of the cities representing a majority of the population in the incorporated area of the county. The resolution shall specify the terms and conditions for the expenditure of funds. The entities so designated shall be allocated the funds pursuant to subdivision (d) in accordance with the terms and conditions of the resolution.
- (f) Any county, or entity designated pursuant to subdivision (e), that receives funds pursuant to this section, at least once a year, shall hold one or more public meetings for the purpose of adopting criteria for expenditure of the funds, if those criteria have been modified in any way from the previous year. Any county, or entity designed pursuant to subdivision (e), that receives funds pursuant to this section, at least once a year, shall also hold one or more public meetings to review the expenditure of revenues received pursuant to this section by any designated entity. If any county or entity designated pursuant to subdivision (e) that receives funds pursuant to this section has not allocated all of those funds within six months of the date of the formal approval of its expenditure plan by the bay district, the bay district shall allocate the unallocated funds in accordance with subdivision(c).

#### BAY AREA AIR QUALITY MANAGEMENT DISTRICT TRANSPORTATION FUND FOR CLEAN AIR PROGRAM Appendix A - Health and Safety Code Sections 44241 and 44242 For Audit No. 21

#### 44242

- (a) Any agency which receives funds pursuant to Section 44241 shall, at least once every two years, undertake an audit of each program or project funded. The audit shall be conducted by an independent auditor selected by the bay district in accordance with Division 2 (commencing with Section 1100) of the Public Contract Code. The district shall deduct any audit costs which will be incurred pursuant to this section prior to distributing fee revenues to cities, counties, or other agencies pursuant to Section 44241.
- (b) Upon completion of an audit conducted pursuant to subdivision (a), the bay district shall do both of the following:
  - (1) Make the audit available to the public and to the affected agency upon request.
  - (2) Review the audit to determine if the fee revenues received by the agency were spent for the reduction of air pollution from motor vehicles pursuant to the plan prepared pursuant to Sections 40233 and 40717.
- (c) If, after reviewing the audit, the bay district determines that the revenues from the fees may have been expended in a manner which is contrary to this chapter or which will not result in the reduction of air pollution from motor vehicles pursuant to that plan, the district shall do all of the following:
  - (1) Notify the agency of its determination.
  - (2) Within 45 days of the notification pursuant to paragraph (1), hold a public hearing at which the agency may present information relating to expenditure of the revenues from the fees.
  - (3) After the public hearing, if the district determines that the agency has expended the revenues from the fees in a manner which is contrary to this chapter or which will not result in the reduction of air pollution from motor vehicles pursuant to the plan prepared pursuant to Sections 40233 and 40717, the district shall withhold these revenues from the agency in an amount equal to the amount which was inappropriately expended. Any revenues withheld pursuant to this paragraph shall be redistributed to the other cities within the county, or to the county, to the extent the district determines that they have complied with the requirements of this chapter.
- (d) Any agency which receives funds pursuant to Section 44241 shall encumber and expend the funds within two years of receiving the funds, unless an application for funds pursuant to this chapter states that the project will take a longer period of time to implement and is approved by the district or the agency designated pursuant to subdivision (e) of Section 44241. In any other case, the district or agency may extend the time beyond two years, if the recipient of the funds applies for that extension and the district or agency, as the case may be, finds that significant progress has been made on the project for which the funds were granted.

## **APPENDIX B**

# LISTING OF AUDITED PROJECTS

## BAY AREA AIR QUALITY MANAGEMENT DISTRICT TRANSPORTATION FUND FOR CLEAN AIR PROGRAM Appendix B – Listing of Audited Projects For Audit No. 21

| TFCA<br>Project<br>Number | Project Sponsor                                     | <b>Project Description</b>                                                                | Final Project<br>Expenses |
|---------------------------|-----------------------------------------------------|-------------------------------------------------------------------------------------------|---------------------------|
| 19R00                     | BAAQMD                                              | Administration                                                                            | \$ 1,142,354.00           |
| 19R01                     | BAAQMD                                              | Enhanced Mobile Source & Commuter<br>Benefits Enforcement                                 | 89,994.00                 |
| 19R02                     | BAAQMD                                              | Vehicle Buy Back Program                                                                  | 117,043.00                |
| 19R03                     | BAAQMD                                              | Spare the Air/Intermittent Control Programs                                               | 1,699,041.00              |
| 17EV017                   | 601 Marshall Street Owner, LLC                      | Install 5 dual-port and 1 single-port level 2<br>(high) charging stations in Redwood City | 23,000.00                 |
| 16R12                     | Associated Students of San Jose<br>State University | Smart Pass Program                                                                        | 140,000.00                |
| 17R12                     | Associated Students of San Jose<br>State University | Smart Pass Program                                                                        | 139,329.00                |
| 18R05                     | Associated Students of San Jose<br>State University | Smart Pass Program                                                                        | 140,000.00                |
| 18R12                     | City of Emeryville                                  | Emeryville Go-Round Watergate Express<br>Project                                          | 67,177.00                 |
| 17EV004                   | MPVCA Brisbane, LLC                                 | Install 3 dual-port level 2 charging stations in Brisbane                                 | 12,000.00                 |
| 15R29A                    | Trillium USA Company, LLC                           | Upgrade existing CNG refueling station in Berkeley                                        | 127,191.00                |
|                           | Final Project Expenses                              |                                                                                           | \$ 3,697,129.00           |
|                           | Total Projects<br>Total Project Sponsors            |                                                                                           | 11<br>6                   |

# 04/22/2021 MOBILE SOURCE AND CLIMATE IMPACTS COMMITTEE

# ATTACHMENT 2

## BAY AREA AIR QUALITY MANAGEMENT DISTRICT

## TRANSPORTATION FUND FOR CLEAN AIR COUNTY PROGRAM MANAGER FUND

AUDIT NO. 21 SUMMARY REPORT



# BAY AREA AIR QUALITY MANAGEMENT DISTRICT TRANSPORTATION FUND FOR CLEAN AIR COUNTY PROGRAM MANAGER FUND

# **Table of Contents**

## Page

| 1. | Introduction                                       | 1  |
|----|----------------------------------------------------|----|
| 2. | Project Description                                | 1  |
| 3. | Audit Process                                      | 3  |
| 4. | County Program Manager Findings                    | 4  |
| 5. | Other Program Compliance Review                    | 5  |
| Ap | pendix:                                            |    |
| A  | A- Health and Safety Code Sections 44241 and 44242 | 7  |
| E  | 3- Listing of Audited Projects                     | 11 |

### **1 – INTRODUCTION**

The Bay Area Air Quality Management District (Air District), created by the California legislature in 1955, is the state's first regional agency dealing with air pollution. The Air District regulates stationary sources of air pollution within the nine San Francisco Bay Area counties in California. The Air District's jurisdiction includes Alameda County, Contra Costa County, Marin County, Napa County, City/County of San Francisco, San Mateo County, Santa Clara County, southern Sonoma County, and south-western Solano County. The primary mission of the Air District is to achieve ambient air quality standards designed to protect the public's health and the environment. The Air District is governed by a twenty-two-member Board of Directors who has the authority to develop and enforce regulations for the control of air pollution within its jurisdiction

## **2 – PROGRAM DESCRIPTION**

Health and Safety Code Section 44223 and 44225 authorize a surcharge on the motor vehicle registration fee (surcharge) to be used by the Bay Area Air Quality Management District (Air District) and local governments specifically for programs to reduce air pollution from motor vehicles. The Department of Motor Vehicles collects the surcharge and allocates the amounts to the Air District. The Air District administers these funds through the Transportation Fund for Clean Air (TFCA) Program. Under the TFCA Program, money is allocated to two funds: (1) 60% is placed in the Regional Fund and allocated to agencies on a competitive basis by the Air District and (2) 40% is placed in the County Program Manager Fund and allocated to designated agencies. Allowable projects under Health and Safety Code Section 44241 include the following:

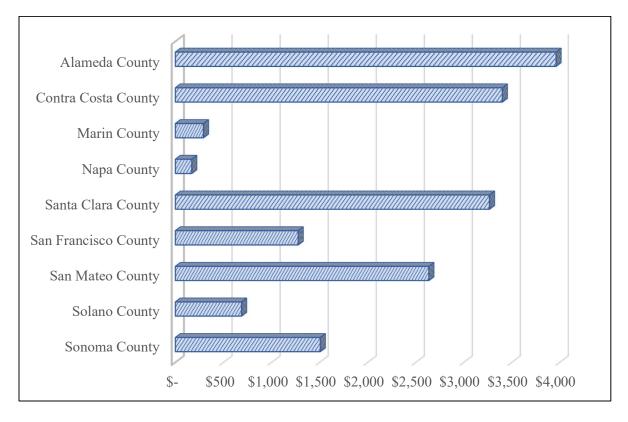
- The implementation of ridesharing programs.
- The purchase or lease of clean fuel buses for school districts and transit operators.
- The provision of local feeder bus or shuttle service to rail and ferry stations and to airports.
- Implementation and maintenance of local arterial traffic management, including, but not limited to, signal timing, transit signal preemption, bus stop relocation and "smart streets."
- Implementation of rail-bus integration and regional transit information systems.
- Implementation of demonstration projects in telecommuting and in congestion pricing of highways, bridges, and public transit.
- Implementation of vehicle-based projects to reduce mobile source emissions, including, but not limited to, engine repowers, engine retrofits, fleet modernization, alternative fuels, and advanced technology demonstrations.
- Implementation of a smoking vehicles program.
- Implementation of an automobile buy-back scrappage program operated by a governmental agency.
- Implementation of bicycle facility improvement projects that are included in an adopted countywide bicycle plan or congestion management program.
- The design and construction by local public agencies of physical improvements that support development projects that achieve motor vehicle emission reductions. The projects and the physical improvements shall be identified in an approved area-specific plan, redevelopment plan, general plan, or other similar plan.

## 2 – PROGRAM DESCRIPTION (continued)

State law requires that any agency receiving TFCA funding be subject to an audit, at least once every two years. Health and Safety Code Section 44242 provides the legal compliance guidelines for the Air District to follow in the event revenues are not spent appropriately or when projects do not result in emission reductions. Health and Safety Code Sections 44241 and 44242 are provided in Appendix A.

The Air District retained the firm of Simpson and Simpson LLP to conduct financial and compliance audits of completed projects funded through the County Program Manager Fund for the project period ended June 30, 2019.

The graph below reports the amount of TFCA Funds allocated to each of the individual County Program Managers for projects that closed during the period from July 1, 2017 through June 30, 2019. These audits were performed during the period of March 2020 through February 2021. A list of audited projects is provided in Appendix B.



## Total Funds Expended by County Program Manager for Projects Completed During the Period of July 1, 2017 through June 30, 2019 (in thousands)

## **3 – AUDIT PROCESS**

The audits were designed to address numerous financial and compliance objectives; however, the principal objectives of the audits were to (1) provide assurance that amounts reported in the Schedules of Expenditures are fairly stated, and (2) determine whether projects financed through the Air District's County Program Manager Fund met funding agreement requirements. The audit procedures were specifically designed for TFCA financial and compliance requirements, which is described below.

### Audit of the Schedules of Expenditures

The financial audits were conducted in accordance with auditing standards generally accepted in the United States of America and the standards applicable to financial audits contained in Government Auditing Standards, issued by the Comptroller General of the United States.

Procedures performed included, but were not limited to:

- Gaining an understanding of the County Program Managers' internal controls over financial reporting of the TFCA program through observation, inquiry, and supporting documentation.
- Tracing expenditures related to the TFCA program to the County Program Manager's accounting records.
- Validating TFCA expenditures related to vendor disbursements, payroll, and administrative charges to supporting documentation.
- Conducting interviews with County Program Managers to inquire about known, alleged or suspected fraud related to the program.

### Compliance Auditing Procedures

The audits were performed in accordance with the requirements outlined in the Health and Safety Code, individual funding agreements and Government Auditing Standards. The principal focus of the compliance auditing procedures was to ensure TFCA expenditures were paid in accordance with the program's objectives (Health and Safety Code Section (HSC) 44241). Compliance audits were planned and performed to obtain reasonable assurance about whether noncompliance with the types of compliance requirements referred to in the HSC could have a direct and material effect on projects reported in the Schedules occurred.

Auditing procedures performed included, but were not limited to:

- Testing expenditures for allowable costs in accordance with Section 44241 of the Health and Safety Code.
- Verifying that the project sponsor used the TFCA funds for the reduction of emissions from motor vehicles.

### 4 – COUNTY PROGRAM MANAGER FINDINGS

### <u>Contra Costa Transportation Authority - Finding No. 2019-1 – Program Administration – Payroll</u> <u>Expenditures</u>

### **TFCA Project Affected**

- Project Number: 18CC00
- Project Sponsor: Contra Costa Transportation Authority (Authority)
- Project Description: Program Administration (Material Weakness)

### Criteria

Payroll expenditures incurred by the Authority are required to be supported by employee time sheets as stipulated in the funding agreement between the Bay Area Air Quality Management District (Air District) and the Authority:

To maintain, and to require that each Sub-awardee maintain, employee time sheets documenting those hourly labor costs incurred in the implementation of this Agreement, including both administrative and Program Project implementation costs, or to establish an alternative method to document staff costs charged to the funded project.

Time sheets should reflect an employee's hours of actual time incurred on the program.

### Condition, Cause and Effect

We reviewed the total expenditures charged to TFCA Project 18CC00, Program Administration (Program), amounting to \$98,530.67 which is made up of payroll charges incurred during the time period of July 16, 2017 through June 30, 2018 for a total of four (4) Authority personnel.

The Authority provided time sheets supporting the total hours charged by the personnel. We identified that the hours charged to the Program was not based on actual hours incurred by the personnel but was based on a budgeted allocation of hours, established in the beginning of the year, which remains fixed throughout the fiscal year. The personnel enters their total hours worked on a daily basis for all of their job duties, but do not specifically track their time worked on the Program.

The Authority's payroll system will allocate a predetermined fixed percentage (estimated amount of time) to the Program and the Authority will evaluate the total payroll costs charged to the Program to ensure it did not exceed the legislatively mandated cap of 6.25% of their respective fiscal year's TFCA revenue distribution.

The Authority does have the capability for its personnel to track hours on a per project basis but have not implemented this requirement specifically over the Program. The Authority's lack of tracking personnel time incurred on the Program establishes an internal control environment in which the Authority would be unable to prevent or detect potential overcharges in payroll time incurred.

Consequently, the supporting documentation provided is not sufficient to support the total payroll costs charged amounting to \$98,530.67.

### 4 – COUNTY PROGRAM MANAGER FINDINGS (continued)

#### **Questioned Costs**

As a result, a total of \$98,530.67 represents unsupported payroll costs charged to TFCA Project 18CC00, Program Administration. The Schedule of Expenditures of Transportation Fund reflects an audit adjustment removing these costs from the Final Project Expenditures as of June 30, 2019.

#### Recommendation

We recommend that the Authority implement a time keeping system which requires employees who work on the Program to charge time based on actual hours incurred and not based on a fixed budgeted percentage.

#### Authority's Response

The Authority's Finance Department has historically reviewed and allocated time on the TFCA program administration based on actual time spent by staff implementing and managing the program funds. The Authority's historical role has been to review the list of duties by all staff carrying out the TFCA program. Staff would review on an annual basis and at the midyear budget the amount of time used to deliver the programs. These hours were added into the existing payroll system and allocated over the fiscal year as a percentage of payroll costs to reflect the percentage of time to deliver the program.

The Authority has recently implemented a new payroll timesheet system that has the capabilities to track hours on a bi-weekly basis and will utilize this system moving forward to allocate time spent on the implementation and tracking of the TFCA administrative program management.

The tasks involved by the Authority to deliver on the programs is as follows.

- Reporting to TFCA Authority Program Manager
- Reading of TFCA reports and coordinating with TFCA staff Authority Program Manager
- Board Letters prepared to allocate funding and programs Authority Program Manager and Administrative Staff
- Creating of templates to create contracts and PO's Authority Program Manager and Finance Staff
- Paying monthly invoices Authority Program Manager and Finance Staff
- Budget and Financial reporting on the TFCA fund Authority Program Manager and Finance Staff
- Working with all the county agencies and transportation agencies for updates and reporting and providing guidance Authority Program Manager

We confirm that we use the timesheet method above to calculate our County Program's Administrative Cost and will consistently follow the administrative procedure.

### **5 – OTHER PROGRAM COMPLIANCE REVIEW**

An Agreed Upon Procedures (AUP) engagement was performed to test the County Program Managers' compliance with other aspects of the TFCA Funding Agreement. These procedures were determined and prepared by the Air District for the auditors to perform.

The auditors issued a separate AUP Report over their results of the procedures performed.

APPENDIX A

# HEALTH AND SAFETY CODE SECTIONS 44241 AND 44242

### BAY AREA AIR QUALITY MANAGEMENT DISTRICT TRANSPORTATION FUND FOR CLEAN AIR COUNTY PROGRAM MANAGER FUND Appendix A - Health and Safety Code Sections 44241 and 44242 Audit No. 21 Summary Report

### 44241

- (a) Fee revenues generated under this chapter in the bay district shall be subvened to the bay district by the Department of Motor Vehicles after deducting its administrative costs pursuant to Section 44229.
- (b) Fee revenues generated under this chapter shall be allocated by the bay district to implement the following mobile source and transportation control projects and programs that are included in the plan adopted pursuant to Sections 40233, 40717, and 40919:
  - (1) The implementation of ridesharing programs.
  - (2) The purchase or lease of clean fuel buses for school districts and transit operators.
  - (3) The provision of local feeder bus or shuttle service to rail and ferry stations and to airports.
  - (4) Implementation and maintenance of local arterial traffic management, including, but not limited to, signal timing, transit signal preemption, bus stop relocation and "smart streets."
  - (5) Implementation of rail-bus integration and regional transit information systems.
  - (6) Implementation of demonstration projects in telecommuting and in congestion pricing of highways, bridges, and public transit. No funds expended pursuant to this paragraph for telecommuting projects shall be used for the purchase of personal computing equipment for an individual's home use.
  - (7) Implementation of vehicle-based projects to reduce mobile source emissions, including, but not limited to, engine repowers, engine retrofits, fleet modernization, alternative fuels, and advanced technology demonstrations.
  - (8) Implementation of a smoking vehicles program.
  - (9) Implementation of an automobile buy-back scrappage program operated by a governmental agency.
  - (10) Implementation of bicycle facility improvement projects that are included in an adopted countywide bicycle plan or congestion management program.
  - (11) The design and construction by local public agencies of physical improvements that support development projects that achieve motor vehicle emission reductions. The projects and the physical improvements shall be identified in an approved area-specific plan, redevelopment plan, general plan, or other similar plan.

### BAY AREA AIR QUALITY MANAGEMENT DISTRICT TRANSPORTATION FUND FOR CLEAN AIR COUNTY PROGRAM MANAGER FUND Appendix A - Health and Safety Code Sections 44241 and 44242 Audit No. 21 Summary Report

### 44241 (continued)

- (c) (1) Fee revenue generated under this chapter shall be allocated by the bay district for projects and programs specified in subdivision (b) to cities, counties, the Metropolitan Transportation Commission, transit districts, or any other public agency responsible for implementing one or more of the specified projects or programs. Fee revenue generated under this chapter may also be allocated by the bay district for projects and programs specified in paragraph (7) of subdivision (b) to entities that include, but are not limited to, public agencies, consistent with applicable policies adopted by the governing board of the bay district. Those policies shall include, but are not limited to, requirements for cost-sharing for projects subject to the policies. Fee revenues shall not be used for any planning activities that are not directly related to the implementation of a specific project or program.
  - (2) The bay district shall adopt cost-effectiveness criteria for fee revenue generated under this chapter that projects and programs are required to meet. The cost-effectiveness criteria shall maximize emissions reductions and public health benefits.
- (d) Not less than 40 percent of fee revenues shall be allocated to the entity or entities designated pursuant to subdivision (e) for projects and programs in each county within the bay district based upon the county's proportionate share of fee-paid vehicle registration.
- (e) In each county, one or more entities may be designated as the overall program manager for the county by resolutions adopted by the county board of supervisors and the city councils of a majority of the cities representing a majority of the population in the incorporated area of the county. The resolution shall specify the terms and conditions for the expenditure of funds. The entities so designated shall be allocated the funds pursuant to subdivision (d) in accordance with the terms and conditions of the resolution.
- (f) Any county, or entity designated pursuant to subdivision (e), that receives funds pursuant to this section, at least once a year, shall hold one or more public meetings for the purpose of adopting criteria for expenditure of the funds, if those criteria have been modified in any way from the previous year. Any county, or entity designed pursuant to subdivision (e), that receives funds pursuant to this section, at least once a year, shall also hold one or more public meetings to review the expenditure of revenues received pursuant to this section by any designated entity. If any county or entity designated pursuant to subdivision (e) that receives funds pursuant to this section has not allocated all of those funds within six months of the date of the formal approval of its expenditure plan by the bay district, the bay district shall allocate the unallocated funds in accordance with subdivision(c).

### BAY AREA AIR QUALITY MANAGEMENT DISTRICT TRANSPORTATION FUND FOR CLEAN AIR COUNTY PROGRAM MANAGER FUND Appendix A - Health and Safety Code Sections 44241 and 44242 Audit No. 21 Summary Report

### 44242

- (a) Any agency which receives funds pursuant to Section 44241 shall, at least once every two years, undertake an audit of each program or project funded. The audit shall be conducted by an independent auditor selected by the bay district in accordance with Division 2 (commencing with Section 1100) of the Public Contract Code. The district shall deduct any audit costs which will be incurred pursuant to this section prior to distributing fee revenues to cities, counties, or other agencies pursuant to Section 44241.
- (b) Upon completion of an audit conducted pursuant to subdivision (a), the bay district shall do both of the following:
  - (1) Make the audit available to the public and to the affected agency upon request.
  - (2) Review the audit to determine if the fee revenues received by the agency were spent for the reduction of air pollution from motor vehicles pursuant to the plan prepared pursuant to Sections 40233 and 40717.
- (c) If, after reviewing the audit, the bay district determines that the revenues from the fees may have been expended in a manner which is contrary to this chapter or which will not result in the reduction of air pollution from motor vehicles pursuant to that plan, the district shall do all of the following:
  - (1) Notify the agency of its determination.
  - (2) Within 45 days of the notification pursuant to paragraph (1), hold a public hearing at which the agency may present information relating to expenditure of the revenues from the fees.
  - (3) After the public hearing, if the district determines that the agency has expended the revenues from the fees in a manner which is contrary to this chapter or which will not result in the reduction of air pollution from motor vehicles pursuant to the plan prepared pursuant to Sections 40233 and 40717, the district shall withhold these revenues from the agency in an amount equal to the amount which was inappropriately expended. Any revenues withheld pursuant to this paragraph shall be redistributed to the other cities within the county, or to the county, to the extent the district determines that they have complied with the requirements of this chapter.
- (d) Any agency which receives funds pursuant to Section 44241 shall encumber and expend the funds within two years of receiving the funds, unless an application for funds pursuant to this chapter states that the project will take a longer period of time to implement and is approved by the district or the agency designated pursuant to subdivision (e) of Section 44241. In any other case, the district or agency may extend the time beyond two years, if the recipient of the funds applies for that extension and the district or agency, as the case may be, finds that significant progress has been made on the project for which the funds were granted.

# **APPENDIX B**

# LISTING OF AUDITED PROJECTS

# Alameda County Transportation Commission:

| Alameda County Transportation CommissionImage: Constraint of the constraint o | Project Description                                                         | TFCA<br>Project<br>Number | Final Project<br>Expenditures<br>through<br>6/30/2019 |
|-------------------------------------------------------------------------------------------------------------------------------------------------------------------------------------------------------------------------------------------------------------------------------------------------------------------------------------------------------------------------------------------------------------------------------------------------------------------------------------------------------------------------------------------------------------------------------------------------------------------------------------------------------------------------------------------------------------------------------------------------------------------------------------------------------------------------------------------------------------------------------------------------------------------------------------------------------------------------------------------------------------------------------------------------------------------------------------------------------------------------------------------------------------------------------------------------------------------------------------------------------------------------------------------------------------------------------------------------------------------------------------------------------------------------------------------------------------------------------------------------------------------------------------------------------------------------------------------------------------------------------------------------------------------------------------------------------------------------------------------------------------------------------------------------------------------------------------------------------------------------------------------------------------------------------------------------------------------------------------------------------------------------------------------------------------------------------------------------------|-----------------------------------------------------------------------------|---------------------------|-------------------------------------------------------|
| East Bay Greenway14ALA08135,146.75Countywide Bicycling, Transit and Carpool Promotion Programs16ALA02205,568.85Alameda County Guaranteed Ride Home and Countywide TDM Information Services16ALA03148,054.03ProgramTYALA0183,197.56Program Administration18ALA00123,925.11Countywide Guaranteed Ride Home and TDM Program, Fiscal Years 17/18 & 18/1918ALA00123,925.11Countywide Guaranteed Ride Home and TDM Program, Fiscal Years 17/18 & 18/1918ALA00125,263.84Alameda County Public Works Agency14ALA0190,000.00California State University, East Bay14ALA0190,000.00California State University, East Bay16ALA12123,000.00CSUEB Campus Shuttle II, Fiscal Years 15/16 (non-peak) & 15/17 (all hours)16ALA12123,000.00City of Albany16ALA0494,000.00Hearst Ave Class 2 Bike Lane Gap Closure16ALA0494,000.00City of Berkeley17ALA04326,570.12City of Hayward10ALA04326,570.12City of Hayward10ALA04140,000.00Post-project Monitoring/Retiming Activities for Arterial Management Project 10ALA0411ALA0718,700.00"A" Street Signal Upgrade and Coordination - Video Detection for 14ALA0515ALA0526,581.55City of Oakland11ALA07116,621.270akland Broadway B Shuttle116,621.27City of Oakland17ALA04353,000.00164,621.270akland Broadway B Shuttle116,621.27City of Oakland17ALA05153,000.00 </th <th></th> <th></th> <th></th>                                                                                                                                                                                                                                                                                                                                                                                                                                                                                                                                                                                                                                                                                                                                                                      |                                                                             |                           |                                                       |
| Countywide Bicycling, Transit and Carpool Promotion Programs16ALA02205,568.85Alameda County Guaranteed Ride Home and Countywide TDM Information Services<br>Program16ALA13148,054.03Program17ALA0183,197.56Program Administration18ALA00123,925.11Countywide SR2S Program, Fiscal Years 16/17 & 17/1817ALA0183,197.56Program Administration19ALA00123,925.11Countywide Cuaranteed Ride Home and TDM Program, Fiscal Years 17/18 & 18/1918ALA10217,646.30Program Administration19ALA00125,263.84Alameda County Public Works Agency<br>Fairmont Class II Bicycle Lanes14ALA0190,000.00California State University, East Bay<br>CSUEB C-Impus Shuttle II, Fiscal Years 15/16 (non-peak) & 15/17 (all hours)16ALA12123,000.00City of Albany<br>Marin Ave Class 2 Bike Lane Gap Closure16ALA0395,000.0095,000.00City of Berkeley<br>Berkeley Citywide Bicycle Parking Program16ALA0494,000.00Harst Ave Class 2 Bike Lanes17ALA0459,394.3959,394.39City of Fremont<br>Downtown Fremont to 1-880 Arterial Management10ALA04614,000.00Post-project Monitoring/Retiming Activities for Arterial Management Project 10ALA0411ALA0718,700.00"A" Street Signal Upgrade and Coordination14ALA05190,000.00"A" Street Signal Upgrade and Coordination - Video Detection for 14ALA0515ALA0526,581.55City of Oakland<br>City of Oakland16ALA07116,621.270akland Broadway B Shuttle17ALA06353,500.00                                                                                                                                                                                                                                                                                                                                                                                                                                                                                                                                                                                                                                                                                                                    | Alameda County GRH and TDM Information Services, Fiscal Years 13/14 - 14/15 | 14ALA12                   | \$ 252,092.12                                         |
| Alameda County Guaranteed Ride Home and Countywide TDM Information Services<br>Program<br>Countywide SR2S Program, Fiscal Years 16/17 & 17/1816ALA13148,054.03Program Administration18ALA00123,925.11Countywide Guaranteed Ride Home and TDM Program, Fiscal Years 17/18 & 18/1918ALA00123,925.11Countywide Guaranteed Ride Home and TDM Program, Fiscal Years 17/18 & 18/1918ALA10217,646.30Program Administration19ALA00125,263.84Alameda County Public Works Agency14ALA0190,000.00California State University, East Bay14ALA0190,000.00CSUEB Campus Shuttle II, Fiscal Years 15/16 (non-peak) & 15/17 (all hours)16ALA12123,000.00CSUEB - Hayward BART 2nd Shuttle, Fiscal Year17/1815/17 (all hours)16ALA0395,000.00City of Albany16ALA0395,000.00128,000.00128,000.00City of Berkeley16ALA0494,000.00128,000.00128,000.00City of Fremont16ALA0494,000.0016ALA0494,000.00Downtown Fremont to 1-880 Arterial Management16ALA04326,570.12City of Hayward1118,700.00"a'' Street Signal Upgrade and Synchronization10ALA04140,000.00Post-project Monitoring/Retiming Activities for Arterial Management Project 10ALA0411ALA0718,700.00"a'' Street Signal Upgrade and Coordination - Video Detection for 14ALA05100,000.0016ALA05120,000.00"a'' Street Signal Upgrade and Coordination - Video Detection for 14ALA05120,000.0016ALA07116,621.27 <t< td=""><td>East Bay Greenway</td><td>14ALA08</td><td>135,146.75</td></t<>                                                                                                                                                                                                                                                                                                                                                                                                                                                                                                                                                                                                                                                                         | East Bay Greenway                                                           | 14ALA08                   | 135,146.75                                            |
| Alameda County Guaranteed Ride Home and Countywide TDM Information Services<br>Program<br>Countywide SR2S Program, Fiscal Years 16/17 & 17/1816ALA13148,054.03Program Administration18ALA00123,925.11Countywide Guaranteed Ride Home and TDM Program, Fiscal Years 17/18 & 18/1918ALA00123,925.11Countywide Guaranteed Ride Home and TDM Program, Fiscal Years 17/18 & 18/1918ALA10217,646.30Program Administration19ALA00125,263.84Alameda County Public Works Agency14ALA0190,000.00California State University, East Bay14ALA0190,000.00CSUEB Campus Shuttle II, Fiscal Years 15/16 (non-peak) & 15/17 (all hours)16ALA12123,000.00CSUEB - Hayward BART 2nd Shuttle, Fiscal Year17/1815/17 (all hours)16ALA0395,000.00City of Albany16ALA0395,000.00128,000.00128,000.00City of Berkeley16ALA0494,000.00128,000.00128,000.00City of Fremont16ALA0494,000.0016ALA0494,000.00Downtown Fremont to 1-880 Arterial Management16ALA04326,570.12City of Hayward1118,700.00"a'' Street Signal Upgrade and Synchronization10ALA04140,000.00Post-project Monitoring/Retiming Activities for Arterial Management Project 10ALA0411ALA0718,700.00"a'' Street Signal Upgrade and Coordination - Video Detection for 14ALA05100,000.0016ALA05120,000.00"a'' Street Signal Upgrade and Coordination - Video Detection for 14ALA05120,000.0016ALA07116,621.27 <t< td=""><td>Countywide Bicycling, Transit and Carpool Promotion Programs</td><td>16ALA02</td><td>205,568.85</td></t<>                                                                                                                                                                                                                                                                                                                                                                                                                                                                                                                                                                                                                              | Countywide Bicycling, Transit and Carpool Promotion Programs                | 16ALA02                   | 205,568.85                                            |
| Countywide SR2S Program, Fiscal Years 16/17 & 17/18         17ALA01         83,197.56           Program Administration         18ALA00         123,925.11           Countywide Guaranteed Ride Home and TDM Program, Fiscal Years 17/18 & 18/19         18ALA10         217,646.30           Program Administration         19ALA00         125,263.84           Alameda County Public Works Agency         14ALA01         90,000.00           California State University, East Bay         16ALA12         123,000.00           CSUEB Campus Shuttle II, Fiscal Years 15/16 (non-peak) & 15/17 (all hours)         16ALA12         123,000.00           CSUEB Campus Shuttle, Fiscal Years 15/16 (non-peak) & 15/17 (all hours)         16ALA03         95,000.00           City of Albany         17ALA04         94,000.00         128,000.00           Marin Ave Class 2 Bike Lane Gap Closure         16ALA03         95,000.00           City of Berkeley         17ALA04         59,394.39           City of Fremont         17ALA04         59,394.39           City of Hayward         17ALF         10ALA04         614,000.00           Post-project Monitoring/Retiming Activities for Arterial Management Project 10ALA04         114,007         18,700.00           "A" Street Signal Upgrade and Synchronization         10ALA04         614,000.00         26,581.55                                                                                                                                                                                                                                                                                                                                                                                                                                                                                                                                                                                                                                                                                                               | Alameda County Guaranteed Ride Home and Countywide TDM Information Services | 16ALA13                   | 148,054.03                                            |
| Program Administration18ALA00123,925.11Countywide Guaranteed Ride Home and TDM Program, Fiscal Years 17/18 & 18/1918ALA10217,646.30Program Administration19ALA00125,263.84Alameda County Public Works Agency19ALA0190,000.00California State University, East Bay14ALA0190,000.00California State University, East Bay16ALA12123,000.00CSUEB Campus Shuttle II, Fiscal Years 15/16 (non-peak) & 15/17 (all hours)16ALA12123,000.00City of Albany17ALA09128,000.00Marin Ave Class 2 Bike Lane Gap Closure16ALA0395,000.00City of Berkeley16ALA0494,000.00Hearst Ave Class 2 Bike Lanes17ALA0459,394.39City of Fremont15ALA04326,570.12Downtown Fremont to 1-880 Arterial Management15ALA04614,000.00Post-project Monitoring/Retiming Activities for Arterial Management Project 10ALA0411ALA0718,700.00"A" Street Signal Upgrade and Coordination14ALA05190,000.00"A" Street Signal Upgrade and Coordination - Video Detection for 14ALA05190,000.00"A" Street Signal Upgrade and Coordination - Video Detection for 14ALA0510,0LA0526,581.55City of Oakland16,0LA07116,621.27Oakland Broadway B Shuttle7,118 & 18/1918,0LA0764,999.98                                                                                                                                                                                                                                                                                                                                                                                                                                                                                                                                                                                                                                                                                                                                                                                                                                                                                                                                                                 | ÷                                                                           | 1741 401                  | 92 107 56                                             |
| Countywide Guaranteed Ride Home and TDM Program, Fiscal Years 17/18 & 18/1918ALA10217,646.30Program Administration19ALA00125,263.84Alameda County Public Works Agency1Fairmont Class II Bicycle Lanes14ALA0190,000.00California State University, East Bay1CSUEB Campus Shuttle II, Fiscal Years 15/16 (non-peak) & 15/17 (all hours)16ALA12123,000.00CSUEB - Hayward BART 2nd Shuttle, Fiscal Years 15/16 (non-peak) & 15/17 (all hours)16ALA12123,000.00City of Albany117ALA09128,000.00Marin Ave Class 2 Bike Lane Gap Closure16ALA0395,000.00Berkeley117ALA0459,394.39City of Berkeley117ALA0459,394.39City of Fremont115ALA04326,570.12Downtown Fremont to 1-880 Arterial Management15ALA04614,000.00Post-project Monitoring/Retiming Activities for Arterial Management Project 10ALA0411ALA0718,700.00"A" Street Signal Upgrade and Coordination - Video Detection for 14ALA0515ALA0526,581.55City of Oakland116,621.270,841.00116,621.27Oakland Broadway B Shutle17ALA06353,500.0026,581.55City of Pleasanton164,209.0016,621.27Oakland Broadway B Shutle17ALA06353,500.00Pleasanton Trip Reduction Program, Fiscal Years 15/16 & 16/1716,6LA0853,000.00Pleasanton Trip Reduction Program, Fiscal Years 15/16 & 16/1716,ALA0764,999.98                                                                                                                                                                                                                                                                                                                                                                                                                                                                                                                                                                                                                                                                                                                                                                                                                                                        |                                                                             |                           |                                                       |
| Program Administration         19ALA00         125,263.84           Alameda County Public Works Agency            Fairmont Class II Bicycle Lanes         14ALA01         90,000.00           California State University, East Bay             CSUEB Campus Shuttle II, Fiscal Years 15/16 (non-peak) & 15/17 (all hours)         16ALA12         123,000.00           CSUEB - Hayward BART 2nd Shuttle, Fiscal Year17/18         17ALA09         128,000.00           City of Albany         1         16ALA03         95,000.00           City of Berkeley         16ALA04         94,000.00         16ALA04         94,000.00           City of Berkeley         16ALA04         94,000.00         17ALA04         59,394.39           City of Fremont         10ALA04         326,570.12         128,000.00           Downtown Fremont to I-880 Arterial Management         15ALA04         326,570.12           City of Hayward         1         1         13ALA05         190,000.00           Post-project Monitoring/Retiming Activities for Arterial Management Project 10ALA04         11ALA05         190,000.00           West "A" Street Signal Upgrade and Coordination - Video Detection for 14ALA05         15ALA05         26,581.55           City of Oakland         1         116,621.27         16ALA07         <                                                                                                                                                                                                                                                                                                                                                                                                                                                                                                                                                                                                                                                                                                                                                              | •                                                                           |                           | ,                                                     |
| Alameda County Public Works AgencyFairmont Class II Bicycle Lanes14ALA0190,000.00California State University, East BayCSUEB Campus Shuttle II, Fiscal Years 15/16 (non-peak) & 15/17 (all hours)16ALA12123,000.00CSUEB - Hayward BART 2nd Shuttle, Fiscal Year17/1817ALA09128,000.00City of Albany16ALA0395,000.00Marin Ave Class 2 Bike Lane Gap Closure16ALA0395,000.00City of Berkeley16ALA0494,000.00Hearst Ave Class 2 Bike Lanes17ALA0459,394.39City of Fremont10ALA0459,394.39Downtown Fremont to I-880 Arterial Management15ALA04326,570.12City of Hayward10ALA04Traffic Signal Controller Upgrade and Synchronization10ALA04614,000.00Post-project Monitoring/Retiming Activities for Arterial Management Project 10ALA0411ALA0718,700.00"A" Street Signal Upgrade and Coordination - Video Detection for 14ALA05190,000.0014ALA05190,000.00West "A" Street Signal Upgrade and Coordination - Video Detection for 14ALA0515ALA0526,581.5526,581.55City of Oakland16ALA07116,621.270akland Broadway B Shuttle17ALA06353,500.00City of Pleasanton16ALA07116,621.270akland Broadway B Shuttle1516 & 16/1716ALA0853,000.00Pleasanton Trip Reduction Program, Fiscal Years 15/16 & 16/1716ALA0853,000.00164,999.98                                                                                                                                                                                                                                                                                                                                                                                                                                                                                                                                                                                                                                                                                                                                                                                                                                                                                |                                                                             |                           |                                                       |
| Fairmont Class II Bicycle Lanes       14ALA01       90,000.00         California State University, East Bay                                                                                                                                                                                                                                                                                                                                                                                                                                                                                                                                                                                                                                                                                                                                                                                                                                                                                                                                                                                                                                                                                                                                                                                                                                                                                                                                                                                                                                                                                                                                                                                                                                                                                                                                                                                                                                                                                                                                                                                           | •                                                                           | 19ALA00                   | 125,263.84                                            |
| California State University, East BayCSUEB Campus Shuttle II, Fiscal Years 15/16 (non-peak) & 15/17 (all hours)16ALA12123,000.00CSUEB - Hayward BART 2nd Shuttle, Fiscal Year17/1817ALA09128,000.00City of AlbanyMarin Ave Class 2 Bike Lane Gap Closure16ALA0395,000.00City of BerkeleyBerkeley Citywide Bicycle Parking Program16ALA0494,000.00Hearst Ave Class 2 Bike Lanes17ALA0459,394.39City of Fremont326,570.12Downtown Fremont to I-880 Arterial Management15ALA04326,570.12City of Hayward18,700.00Post-project Monitoring/Retiming Activities for Arterial Management Project 10ALA0411ALA0718,700.00"A" Street Signal Upgrade and Coordination - Video Detection for 14ALA0515ALA0526,581.55City of Oakland16ALA07116,621.270akland Broadway B Shuttle15AL207City acks, Phase 1216ALA07116,621.270akland Broadway B Shuttle15ALA0433,500.00City of Pleasanton16ALA07116,621.27Pleasanton Trip Reduction Program, Fiscal Years 15/16 & 16/1716ALA0853,000.00Pleasanton Trip Reduction Program, Fiscal Years 15/16 & 16/1716ALA0853,000.00Pleasanton Trip Reduction Program, Fiscal Years 15/16 & 16/1716ALA0864,999.98                                                                                                                                                                                                                                                                                                                                                                                                                                                                                                                                                                                                                                                                                                                                                                                                                                                                                                                                                                     |                                                                             | 1441 401                  | 00,000,00                                             |
| CSUEB Campus Shuttle II, Fiscal Years 15/16 (non-peak) & 15/17 (all hours)16ALA12123,000.00CSUEB - Hayward BART 2nd Shuttle, Fiscal Year17/1817ALA09128,000.00City of AlbanyItal Auge 2000.0016ALA0395,000.00Marin Ave Class 2 Bike Lane Gap Closure16ALA0395,000.00City of BerkeleyItal Auge 2000.0016ALA0494,000.00Hearst Ave Class 2 Bike Lanes17ALA0459,394.39City of FremontItal Auge 2000.0015ALA0459,394.39Downtown Fremont to I-880 Arterial Management15ALA04326,570.12City of HaywardItal Auge 2000.0010ALA04614,000.00Post-project Monitoring/Retiming Activities for Arterial Management Project 10ALA0411ALA0718,700.00"A" Street Signal Upgrade and Coordination14ALA05190,000.00West "A" Street Signal Upgrade and Coordination - Video Detection for 14ALA0515ALA0526,581.55City of OaklandItal Auge 2000.00116,621.270akland Broadway B Shuttle17ALA06353,500.00City of PleasantonItal Auge 2000.00Ital Auge 2000.00116,621.2716ALA07116,621.27Oakland Broadway B ShuttleItal Auge 2000.0017ALA06353,500.0017ALA06353,000.00Pleasanton Trip Reduction Program, Fiscal Years 15/16 & 16/1716ALA0853,000.00Pleasanton Trip Reduction Program, Fiscal Years 15/16 & 16/1716ALA0864,999.98                                                                                                                                                                                                                                                                                                                                                                                                                                                                                                                                                                                                                                                                                                                                                                                                                                                                                               | •                                                                           | 14ALA01                   | 90,000.00                                             |
| CSUEB - Hayward BART 2nd Shuttle, Fiscal Year17/1817ALA09128,000.00City of AlbanyImage: Marin Ave Class 2 Bike Lane Gap Closure16ALA0395,000.00Marin Ave Class 2 Bike Lane Gap Closure16ALA0395,000.00City of BerkeleyImage: Marin Ave Class 2 Bike Lanes16ALA0494,000.00Hearst Ave Class 2 Bike Lanes17ALA0459,394.39City of FremontImage: Marin Ave Class 2 Bike Lanes17ALA0459,394.39Downtown Fremont to I-880 Arterial Management15ALA04326,570.12City of HaywardImage: Marin Marine Ma                                                                                                                                                                                                                                                                                        |                                                                             | 16 41 4 12                | 122 000 00                                            |
| City of Albany16ALA0395,000.00Marin Ave Class 2 Bike Lane Gap Closure16ALA0395,000.00City of Berkeley16ALA0494,000.00Hearst Ave Class 2 Bike Lanes17ALA0459,394.39City of Fremont15ALA04326,570.12Downtown Fremont to I-880 Arterial Management15ALA04326,570.12City of Hayward10ALA04614,000.00Post-project Monitoring/Retiming Activities for Arterial Management Project 10ALA0411ALA0718,700.00"A" Street Signal Upgrade and Coordination14ALA05190,000.00West "A" Street Signal Upgrade and Coordination - Video Detection for 14ALA0515ALA0526,581.55City of Oakland1116,621.27Oakland Broadway B Shuttle17ALA06353,500.00City of Pleasanton17ALA06353,000.00Pleasanton Trip Reduction Program, Fiscal Years 15/16 & 16/1716ALA0853,000.00Pleasanton Trip Reduction Program, Fiscal Years 17/18 & 18/1918ALA0764,999.98                                                                                                                                                                                                                                                                                                                                                                                                                                                                                                                                                                                                                                                                                                                                                                                                                                                                                                                                                                                                                                                                                                                                                                                                                                                                         |                                                                             |                           |                                                       |
| Marin Ave Class 2 Bike Lane Gap Closure16ALA0395,000.00City of Berkeley                                                                                                                                                                                                                                                                                                                                                                                                                                                                                                                                                                                                                                                                                                                                                                                                                                                                                                                                                                                                                                                                                                                                                                                                                                                                                                                                                                                                                                                                                                                                                                                                                                                                                                                                                                                                                                                                                                                                                                                                                               |                                                                             | 1/ALA09                   | 128,000.00                                            |
| City of BerkeleyIBerkeley Citywide Bicycle Parking Program16ALA0494,000.00Hearst Ave Class 2 Bike Lanes17ALA0459,394.39City of FremontIDowntown Fremont to I-880 Arterial Management15ALA04326,570.12City of HaywardITraffic Signal Controller Upgrade and Synchronization10ALA04614,000.00Post-project Monitoring/Retiming Activities for Arterial Management Project 10ALA0411ALA0718,700.00"A" Street Signal Upgrade and Coordination14ALA05190,000.00West "A" Street Signal Upgrade and Coordination - Video Detection for 14ALA0515ALA0526,581.55City of OaklandIIICityRacks, Phase 1216ALA07116,621.27Oakland Broadway B Shuttle17ALA06353,500.00City of PleasantonIIIPleasanton Trip Reduction Program, Fiscal Years 15/16 & 16/1716ALA0853,000.00Pleasanton Trip Reduction Program, Fiscal Years 17/18 & 18/1918ALA0764,999.98                                                                                                                                                                                                                                                                                                                                                                                                                                                                                                                                                                                                                                                                                                                                                                                                                                                                                                                                                                                                                                                                                                                                                                                                                                                                | • •                                                                         | 16 41 402                 | 05 000 00                                             |
| Berkeley Citywide Bicycle Parking Program16ALA0494,000.00Hearst Ave Class 2 Bike Lanes17ALA0459,394.39City of Fremont15ALA04326,570.12Downtown Fremont to I-880 Arterial Management15ALA04326,570.12City of Hayward10ALA04614,000.00Post-project Monitoring/Retiming Activities for Arterial Management Project 10ALA0411ALA0718,700.00"A" Street Signal Upgrade and Coordination14ALA05190,000.00West "A" Street Signal Upgrade and Coordination - Video Detection for 14ALA0515ALA0526,581.55City of Oakland116ALA07116,621.27Oakland Broadway B Shuttle17ALA06353,500.00353,500.00City of PleasantonI16ALA0853,000.00Pleasanton Trip Reduction Program, Fiscal Years 15/16 & 16/1716ALA0853,000.00Pleasanton Trip Reduction Program, Fiscal Years 17/18 & 18/1918ALA0764,999.98                                                                                                                                                                                                                                                                                                                                                                                                                                                                                                                                                                                                                                                                                                                                                                                                                                                                                                                                                                                                                                                                                                                                                                                                                                                                                                                    | L L                                                                         | TOALAUS                   | 95,000.00                                             |
| Hearst Ave Class 2 Bike Lanes17ALA0459,394.39City of Fremont15ALA04326,570.12Downtown Fremont to I-880 Arterial Management15ALA04326,570.12City of Hayward10ALA04614,000.00Post-project Monitoring/Retiming Activities for Arterial Management Project 10ALA0411ALA0718,700.00"A" Street Signal Upgrade and Coordination14ALA05190,000.00West "A" Street Signal Upgrade and Coordination - Video Detection for 14ALA0515ALA0526,581.55City of Oakland16ALA07116,621.27Oakland Broadway B Shuttle17ALA06353,500.00City of Pleasanton16ALA0853,000.00Pleasanton Trip Reduction Program, Fiscal Years 15/16 & 16/1716ALA0853,000.00Pleasanton Trip Reduction Program, Fiscal Years 17/18 & 18/1918ALA0764,999.98                                                                                                                                                                                                                                                                                                                                                                                                                                                                                                                                                                                                                                                                                                                                                                                                                                                                                                                                                                                                                                                                                                                                                                                                                                                                                                                                                                                         |                                                                             | 16 41 404                 | 04 000 00                                             |
| City of Fremont15ALA04326,570.12Downtown Fremont to I-880 Arterial Management15ALA04326,570.12City of Hayward10ALA04614,000.00Post-project Monitoring/Retiming Activities for Arterial Management Project 10ALA0411ALA0718,700.00"A" Street Signal Upgrade and Coordination14ALA05190,000.00West "A" Street Signal Upgrade and Coordination - Video Detection for 14ALA0515ALA0526,581.55City of OaklandCityRacks, Phase 1216ALA07116,621.27Oakland Broadway B Shuttle17ALA06353,500.00353,500.00City of PleasantonPleasanton Trip Reduction Program, Fiscal Years 15/16 & 16/1716ALA0853,000.00Pleasanton Trip Reduction Program, Fiscal Years 17/18 & 18/1918ALA0764,999.98                                                                                                                                                                                                                                                                                                                                                                                                                                                                                                                                                                                                                                                                                                                                                                                                                                                                                                                                                                                                                                                                                                                                                                                                                                                                                                                                                                                                                         |                                                                             |                           | ,                                                     |
| Downtown Fremont to I-880 Arterial Management15ALA04326,570.12City of Hayward10ALA04614,000.00Post-project Monitoring/Retiming Activities for Arterial Management Project 10ALA0411ALA0718,700.00"A" Street Signal Upgrade and Coordination14ALA05190,000.00West "A" Street Signal Upgrade and Coordination - Video Detection for 14ALA0515ALA0526,581.55City of Oakland16ALA07116,621.27Oakland Broadway B Shuttle17ALA06353,500.00City of Pleasanton16ALA0853,000.00Pleasanton Trip Reduction Program, Fiscal Years 15/16 & 16/1716ALA0853,000.00Pleasanton Trip Reduction Program, Fiscal Years 17/18 & 18/1918ALA0764,999.98                                                                                                                                                                                                                                                                                                                                                                                                                                                                                                                                                                                                                                                                                                                                                                                                                                                                                                                                                                                                                                                                                                                                                                                                                                                                                                                                                                                                                                                                      |                                                                             | 1/ALA04                   | 39,394.39                                             |
| City of Hayward10ALA04614,000.00Post-project Monitoring/Retiming Activities for Arterial Management Project 10ALA0411ALA0718,700.00"A" Street Signal Upgrade and Coordination14ALA05190,000.00West "A" Street Signal Upgrade and Coordination - Video Detection for 14ALA0515ALA0526,581.55City of Oakland16ALA07116,621.27Oakland Broadway B Shuttle17ALA06353,500.00City of Pleasanton116ALA0853,000.00Pleasanton Trip Reduction Program, Fiscal Years 15/16 & 16/1716ALA0853,000.00Pleasanton Trip Reduction Program, Fiscal Years 17/18 & 18/1918ALA0764,999.98                                                                                                                                                                                                                                                                                                                                                                                                                                                                                                                                                                                                                                                                                                                                                                                                                                                                                                                                                                                                                                                                                                                                                                                                                                                                                                                                                                                                                                                                                                                                   | •                                                                           | 15 41 404                 | 226 570 12                                            |
| Traffic Signal Controller Upgrade and Synchronization10ALA04614,000.00Post-project Monitoring/Retiming Activities for Arterial Management Project 10ALA0411ALA0718,700.00"A" Street Signal Upgrade and Coordination14ALA05190,000.00West "A" Street Signal Upgrade and Coordination - Video Detection for 14ALA0515ALA0526,581.55City of Oakland16ALA07116,621.27Oakland Broadway B Shuttle17ALA06353,500.00City of Pleasanton10ALA0853,000.00Pleasanton Trip Reduction Program, Fiscal Years 15/16 & 16/1716ALA0853,000.00Pleasanton Trip Reduction Program, Fiscal Years 17/18 & 18/1918ALA0764,999.98                                                                                                                                                                                                                                                                                                                                                                                                                                                                                                                                                                                                                                                                                                                                                                                                                                                                                                                                                                                                                                                                                                                                                                                                                                                                                                                                                                                                                                                                                              |                                                                             | IJALA04                   | 520,570.12                                            |
| Post-project Monitoring/Retiming Activities for Arterial Management Project 10ALA0411ALA0718,700.00"A" Street Signal Upgrade and Coordination14ALA05190,000.00West "A" Street Signal Upgrade and Coordination - Video Detection for 14ALA0515ALA0526,581.55City of OaklandCityRacks, Phase 1216ALA07116,621.27Oakland Broadway B Shuttle17ALA06353,500.00City of PleasantonPleasanton Trip Reduction Program, Fiscal Years 15/16 & 16/1716ALA0853,000.00Pleasanton Trip Reduction Program, Fiscal Years 17/18 & 18/1918ALA0764,999.98                                                                                                                                                                                                                                                                                                                                                                                                                                                                                                                                                                                                                                                                                                                                                                                                                                                                                                                                                                                                                                                                                                                                                                                                                                                                                                                                                                                                                                                                                                                                                                 | • •                                                                         | 1041 404                  | 614 000 00                                            |
| "A" Street Signal Upgrade and Coordination14ALA05190,000.00West "A" Street Signal Upgrade and Coordination - Video Detection for 14ALA0515ALA0526,581.55City of Oakland16ALA07116,621.27Oakland Broadway B Shuttle17ALA06353,500.00City of Pleasanton16ALA0716ALA08Pleasanton Trip Reduction Program, Fiscal Years 15/16 & 16/1716ALA0853,000.00Pleasanton Trip Reduction Program, Fiscal Years 17/18 & 18/1918ALA0764,999.98                                                                                                                                                                                                                                                                                                                                                                                                                                                                                                                                                                                                                                                                                                                                                                                                                                                                                                                                                                                                                                                                                                                                                                                                                                                                                                                                                                                                                                                                                                                                                                                                                                                                         |                                                                             |                           |                                                       |
| West "A" Street Signal Upgrade and Coordination - Video Detection for 14ALA0515ALA0526,581.55City of Oakland                                                                                                                                                                                                                                                                                                                                                                                                                                                                                                                                                                                                                                                                                                                                                                                                                                                                                                                                                                                                                                                                                                                                                                                                                                                                                                                                                                                                                                                                                                                                                                                                                                                                                                                                                                                                                                                                                                                                                                                          |                                                                             |                           |                                                       |
| City of Oakland16ALA07116,621.27CityRacks, Phase 1216ALA07116,621.27Oakland Broadway B Shuttle17ALA06353,500.00City of Pleasanton16ALA0853,000.00Pleasanton Trip Reduction Program, Fiscal Years 15/16 & 16/1716ALA0853,000.00Pleasanton Trip Reduction Program, Fiscal Years 17/18 & 18/1918ALA0764,999.98                                                                                                                                                                                                                                                                                                                                                                                                                                                                                                                                                                                                                                                                                                                                                                                                                                                                                                                                                                                                                                                                                                                                                                                                                                                                                                                                                                                                                                                                                                                                                                                                                                                                                                                                                                                           |                                                                             |                           |                                                       |
| CityRacks, Phase 12         16ALA07         116,621.27           Oakland Broadway B Shuttle         17ALA06         353,500.00           City of Pleasanton         16ALA07         16ALA08         53,000.00           Pleasanton Trip Reduction Program, Fiscal Years 15/16 & 16/17         16ALA08         53,000.00           Pleasanton Trip Reduction Program, Fiscal Years 17/18 & 18/19         18ALA07         64,999.98                                                                                                                                                                                                                                                                                                                                                                                                                                                                                                                                                                                                                                                                                                                                                                                                                                                                                                                                                                                                                                                                                                                                                                                                                                                                                                                                                                                                                                                                                                                                                                                                                                                                     |                                                                             | IJALA0J                   | 20,301.35                                             |
| Oakland Broadway B Shuttle17ALA06353,500.00City of Pleasanton16ALA0853,000.00Pleasanton Trip Reduction Program, Fiscal Years 15/16 & 16/1716ALA0853,000.00Pleasanton Trip Reduction Program, Fiscal Years 17/18 & 18/1918ALA0764,999.98                                                                                                                                                                                                                                                                                                                                                                                                                                                                                                                                                                                                                                                                                                                                                                                                                                                                                                                                                                                                                                                                                                                                                                                                                                                                                                                                                                                                                                                                                                                                                                                                                                                                                                                                                                                                                                                               | •                                                                           | 16AI A07                  | 116 621 27                                            |
| City of PleasantonPleasanton Trip Reduction Program, Fiscal Years 15/16 & 16/1716ALA0853,000.00Pleasanton Trip Reduction Program, Fiscal Years 17/18 & 18/1918ALA0764,999.98                                                                                                                                                                                                                                                                                                                                                                                                                                                                                                                                                                                                                                                                                                                                                                                                                                                                                                                                                                                                                                                                                                                                                                                                                                                                                                                                                                                                                                                                                                                                                                                                                                                                                                                                                                                                                                                                                                                          | •                                                                           |                           |                                                       |
| Pleasanton Trip Reduction Program, Fiscal Years 15/16 & 16/1716ALA0853,000.00Pleasanton Trip Reduction Program, Fiscal Years 17/18 & 18/1918ALA0764,999.98                                                                                                                                                                                                                                                                                                                                                                                                                                                                                                                                                                                                                                                                                                                                                                                                                                                                                                                                                                                                                                                                                                                                                                                                                                                                                                                                                                                                                                                                                                                                                                                                                                                                                                                                                                                                                                                                                                                                            | •                                                                           | I/ALA00                   | 555,500.00                                            |
| Pleasanton Trip Reduction Program, Fiscal Years 17/18 & 18/1918ALA0764,999.98                                                                                                                                                                                                                                                                                                                                                                                                                                                                                                                                                                                                                                                                                                                                                                                                                                                                                                                                                                                                                                                                                                                                                                                                                                                                                                                                                                                                                                                                                                                                                                                                                                                                                                                                                                                                                                                                                                                                                                                                                         | •                                                                           | 1641 408                  | 53 000 00                                             |
|                                                                                                                                                                                                                                                                                                                                                                                                                                                                                                                                                                                                                                                                                                                                                                                                                                                                                                                                                                                                                                                                                                                                                                                                                                                                                                                                                                                                                                                                                                                                                                                                                                                                                                                                                                                                                                                                                                                                                                                                                                                                                                       | · ·                                                                         |                           |                                                       |
|                                                                                                                                                                                                                                                                                                                                                                                                                                                                                                                                                                                                                                                                                                                                                                                                                                                                                                                                                                                                                                                                                                                                                                                                                                                                                                                                                                                                                                                                                                                                                                                                                                                                                                                                                                                                                                                                                                                                                                                                                                                                                                       |                                                                             | IOALAU/                   | 07,222.20                                             |
| LAVTA Rte 30 BRT Operations, Fiscal Years 17/18-18/19 17ALA10 318,000.00                                                                                                                                                                                                                                                                                                                                                                                                                                                                                                                                                                                                                                                                                                                                                                                                                                                                                                                                                                                                                                                                                                                                                                                                                                                                                                                                                                                                                                                                                                                                                                                                                                                                                                                                                                                                                                                                                                                                                                                                                              | • • • •                                                                     | 1741 410                  | 318 000 00                                            |
| Total                                                                                                                                                                                                                                                                                                                                                                                                                                                                                                                                                                                                                                                                                                                                                                                                                                                                                                                                                                                                                                                                                                                                                                                                                                                                                                                                                                                                                                                                                                                                                                                                                                                                                                                                                                                                                                                                                                                                                                                                                                                                                                 | *                                                                           | 1/212/110                 |                                                       |

# **Contra Costa Transportation Authority:**

| Project Sponsor                                                | TFCA<br>Project<br>Number | Final Project<br>Expenditures<br>through<br>6/30/2019 |
|----------------------------------------------------------------|---------------------------|-------------------------------------------------------|
| Contra Costa Transportation Authority                          |                           |                                                       |
| Central/East SOV Trip/Emissions Reduction Program              | 17CC02                    | \$ 801,666.00                                         |
| Central/East SOV Trip/Emissions Reduction Program              | 18CC02                    | 821,004.00                                            |
| West CC Transportation Advisory Committee                      |                           |                                                       |
| West Contra Costa Commute Incentive Program                    | 14CC01                    | 65,142.00                                             |
| West County Employer Outreach                                  | 14CC02                    | 130,000.00                                            |
| Countywide Guaranteed Ride Home Program                        | 14CC03                    | 115,000.00                                            |
| City of San Ramon                                              |                           |                                                       |
| 511CC Countywide Vanpool Incentive Program                     | 15CC04                    | 66,475.00                                             |
| 511CC Southwest Student Program                                | 15CC05                    | 122,015.00                                            |
| West Contra Costa Transportation Advisory Committee            |                           |                                                       |
| West Contra Costa County Emissions/Trip Reduction Program      | 16CC01                    | 396,811.00                                            |
| West Contra Costa Trip Reduction Program                       | 17CC01                    | 319,677.00                                            |
| City of San Ramon                                              |                           |                                                       |
| Southwest Contra Costa County Emissions/Trip Reduction Program | 16CC03                    | 214,840.00                                            |
| 511CC Countywide Vanpool Incentive Program                     | 16CC04                    | 66,475.00                                             |
| Southwest Contra Costa County Emissions/Trip Reduction Program | 17CC03                    | 283,602.00                                            |
| Total                                                          |                           | \$ 3,402,707.00                                       |

# **Transportation Authority of Marin:**

| Project Description                                        | TFCA<br>Project<br>Number | Final Project<br>Expenditures<br>through<br>6/30/2019 |
|------------------------------------------------------------|---------------------------|-------------------------------------------------------|
| Transportation Authority of Marin                          |                           |                                                       |
| Tam Junction Improvements Class 2 Bike Project Gap Closure | 16MAR02                   | \$ 80,000.00                                          |
| Program Administration                                     | 18MAR00                   | 22,602.44                                             |
| Marin County                                               |                           |                                                       |
| Olive Avenue Class 2 Bicycle Lane Gap Closure              | 14MAR02                   | 13,923.00                                             |
| City of Mill Valley                                        |                           |                                                       |
| Miller Avenue Bicycle and Pedestrian Gap Closures          | 14MAR03                   | 175,000.00                                            |
| Final Project Expenses                                     |                           | \$ 291,525.44                                         |
| Total                                                      |                           |                                                       |

# Napa County Transportation and Planning Agency:

| Project Description                               | TFCA<br>Project<br>Number | E  | inal Project<br>xpenditures<br>ugh 6/30/2019_ |
|---------------------------------------------------|---------------------------|----|-----------------------------------------------|
| City of Napa                                      |                           |    |                                               |
| Tulocay Creek Bridge and Trail                    | 16NAP02                   | \$ | 125,000.00                                    |
| Solano Napa Commuter Information (SNCI)           |                           |    |                                               |
| SNCI Napa County Marketing and Commute Incentives | 17NAP03                   |    | 37,262.67                                     |
| Napa Valley Transportation Authority              |                           |    |                                               |
| Program Administration                            | 18NAP00                   |    | 7,573.59                                      |
| Total                                             |                           | \$ | 169,836.26                                    |

# Santa Clara Valley Transportation Authority:

| Project Description                                                                                                          | TFCA<br>Project<br>Number | Final Project<br>Expenditures<br>through<br>6/30/2019 |
|------------------------------------------------------------------------------------------------------------------------------|---------------------------|-------------------------------------------------------|
| Santa Clara Valley Transportation Authority                                                                                  |                           |                                                       |
| Capitol Expressway Pedestrian Improvements                                                                                   | 15SC12                    | \$ 198,000.00                                         |
| Program Administration                                                                                                       | 18SC00                    | 155,161.69                                            |
| DASH Shuttle                                                                                                                 | 18SC07                    | 870,000.00                                            |
| Program Administration                                                                                                       | 19SC00                    | 160,039.00                                            |
| City of Santa Clara                                                                                                          |                           |                                                       |
| Saratoga Signal Timing & Interconnect Project                                                                                | 15SC07                    | 498,000.00                                            |
| Tasman Drive Bicycle Lanes                                                                                                   | 16SC08                    | 95,000.00                                             |
| City of Sunnyvale                                                                                                            |                           |                                                       |
| Mathilda- Sunnyvale Saratoga Corridor Signal Timing Improvements                                                             | 16SC03                    | 156,284.05                                            |
| Wolfe Road Corridor Signal Timing Improvements                                                                               | 16SC10                    | 98,329.43                                             |
| Homestead Road Corridor Signal Timing Improvements                                                                           | 16SC11                    | 105,124.09                                            |
| Fremond Avenue Signal Timing Improvements                                                                                    | 17SC05                    | 55,321.00                                             |
| Mary Avenue Signal Timing Improvements                                                                                       | 17SC06                    | 98,724.00                                             |
| Hollenbeck Avenue Signal Timing Improvements                                                                                 | 17SC07                    | 59,869.00                                             |
| Remington Drive Signal Timing Improvements                                                                                   | 17SC08                    | 38,897.00                                             |
| Mary Avenue Bicycle and Traffic Calming Project                                                                              | 17SC12                    | 245,000.00                                            |
| County of Santa Clara Roads and Airports Department                                                                          |                           |                                                       |
| Weekend Signal Timing Coordination of Capitol Expressway, Foothill Expressway, Lawrence Expressway, and San Tomas Expressway | 17SC10                    | 180,000.00                                            |
| Central, Montague, and Oregon-Page Mill Expressway Weekend Signal Timing Coordination                                        | 18SC10                    | 240,000.00                                            |
| City of San Jose                                                                                                             |                           |                                                       |
| Electric Vehicle Charging Stations at Library & Community Centers                                                            | 18SC11                    | 14,000.00                                             |
| Total                                                                                                                        |                           | \$ 3,267,749.26                                       |

# San Francisco County Transportation Authority:

| Project Description                                               | TFCA<br>Project<br>Number | Final Project<br>Expenditures<br>through<br>6/30/2019 |
|-------------------------------------------------------------------|---------------------------|-------------------------------------------------------|
| San Francisco County Transportation Authority                     |                           |                                                       |
| Program Administration                                            | 18SF00                    | \$ 46,003.08                                          |
| Program Administration                                            | 19SF00                    | 47,493.70                                             |
| San Francisco Department of Public Health                         |                           |                                                       |
| San Francisco General Hospital Shuttle: BART Loop Expansion Pilot | 16SF02                    | 23,105.88                                             |
| San Francisco Municipal Transportation Agency                     |                           |                                                       |
| Regional Bicycle Sharing Pilot - Phase 1B                         | 14SF04                    | 388,208.00                                            |
| Short Term Bicycle Parking                                        | 16SF04                    | 366,925.00                                            |
| Short-Term Bicycle Parking                                        | 17SF04                    | 335,988.00                                            |
| San Francisco Department of the Environment                       |                           |                                                       |
| San Francisco Emergency Ride Home Program                         | 17SF03                    | 30,924.54                                             |
| Emergency Ride Home Program                                       | 18SF03                    | 38,117.47                                             |
| Total                                                             |                           | \$ 1,276,765.67                                       |

## City/County Association of Governments of San Mateo County:

| Project Description                                             | TFCA<br>Project<br>Number | Final Project<br>Expenditures<br>through<br>6/30/2019 |
|-----------------------------------------------------------------|---------------------------|-------------------------------------------------------|
| City/County Association of Governments of San Mateo County      |                           |                                                       |
| San Mateo County Smart Corridor - South San Francisco Expansion | 17SM05                    | \$ 131,871.54                                         |
| Program Administration                                          | 18SM00                    | 45,987.01                                             |
| Countywide Carpool Incentive Program                            | 18SM04                    | 675,000.00                                            |
| Program Administration                                          | 19SM00                    | 40,206.22                                             |
| Peninsula Traffic Congestion Relief Alliance                    |                           |                                                       |
| Countywide Voluntary Trip Reduction Program                     | 18SM01                    | 600,000.00                                            |
| Countywide Voluntary Trip Reduction Program                     | 19SM01                    | 600,000.00                                            |
| SamTrans                                                        |                           |                                                       |
| SamTrans Bike Racks on Buses                                    | 17SM04                    | 160,128.00                                            |
| SamTrans Shuttle Program                                        | 18SM02                    | 110,000.00                                            |
| SamTrans Shuttle Program                                        | 19SM02                    | 110,000.00                                            |
| SamTrans and City of San Carlos                                 |                           |                                                       |
| San Carlos Transit Connector Shuttle                            | 17SM03                    | 162,860.00                                            |
| Total                                                           |                           | \$ 2,636,052.77                                       |

# Solano Transportation Authority:

| Project Description                                              | TFCA<br>Project<br>Number | Final Project<br>Expenditures<br>through<br>6/30/2019 |
|------------------------------------------------------------------|---------------------------|-------------------------------------------------------|
| Solano Transportation Authority                                  |                           |                                                       |
| Program Administration                                           | 18SOL00                   | \$ 19,555.00                                          |
| Solano Transportation Authority/Solano Napa Commuter Information |                           |                                                       |
| Solano Commute Alternatives Outreach and Incentives Program      | 16SOL01                   | 220,000.00                                            |
| Solano Commute Alternatives Outreach and Incentives Program      | 17SOL01                   | 340,664.00                                            |
| Suisun City                                                      |                           |                                                       |
| Driftwood Drive SR2S Path Project                                | 16SOL02                   | 108,076.00                                            |
| Total                                                            |                           | \$ 688,295.00                                         |

# **Sonoma County Transportation Authority:**

| Project Sponsor                                                                     | TFCA<br>Project<br>Number | Final Project<br>Expenditures<br>through<br>6/30/2019 |
|-------------------------------------------------------------------------------------|---------------------------|-------------------------------------------------------|
| Sonoma County Transportation Authority                                              |                           |                                                       |
| Program Administration                                                              | 15SON00                   | \$ 29,675.00                                          |
| Program Administration                                                              | 18SON00                   | 40,151.56                                             |
| Program Administration                                                              | 19SON00                   | 39,679.91                                             |
| City of Petaluma                                                                    |                           |                                                       |
| Old Redwood Hwy & East Washington/Washington St. Signal Timing                      | 16SON05                   | 100,000.00                                            |
| Petaluma Transit - Youth Bus Pass Subsidy Program                                   | 17SON06                   | 13,000.00                                             |
| Petaluma Transit Marketing                                                          | 17SON07                   | 67,731.00                                             |
| Petaluma Transit: Transit Signal Priority Project                                   | 17SON08                   | 52,724.26                                             |
| Petaluma Transit Marketing                                                          | 18SON02                   | 96,514.00                                             |
| Petaluma Transit Marketing                                                          | 19SON01                   | 100,786.00                                            |
| City of Santa Rosa                                                                  |                           |                                                       |
| Santa Rosa EV Chargers, Public Access Courthouse Square Reunification Project       | 17SON02                   | 24,995.37                                             |
| Trip Reduction Incentive Programs                                                   | 18SON01                   | 280,817.00                                            |
| City of Santa Rosa - Transit Division                                               |                           |                                                       |
| Santa Rosa Trip Reduction Incentive Programs                                        | 17SON01                   | 234,670.00                                            |
| City of Sebastopol                                                                  |                           |                                                       |
| Sebastopol Local City Streets Bikeway Gap Closures - Class 2, Class 3, and Sharrows | 17SON05                   | 50,000.00                                             |
| Sonoma County Department of Transportation and Public Works                         |                           |                                                       |
| Charles M. Schulz - Sonoma County Airport (STS) EV Infrastructure                   | 19SON04                   | 33,000.00                                             |
| Sonoma County Transit                                                               |                           |                                                       |
| Transit Marketing Program                                                           | 16SON02                   | 140,199.00                                            |
| Sonoma County Transit - SMART / Airport Area Shuttle                                | 17SON04                   | 70,000.00                                             |
| Town of Windsor                                                                     |                           |                                                       |
| Windsor Protective-Permissive Left Turn Phasing                                     | 15SON05                   | 132,941.84                                            |
| Total                                                                               |                           | \$ 1,506,884.94                                       |

### BAY AREA AIR QUALITY MANAGEMENT DISTRICT Memorandum

- To: Chairpersons David Canepa and Katie Rice, and Members of the Mobile Source and Climate Impacts Committee
- From: Jack P. Broadbent Executive Officer/APCO

Date: April 14, 2021

Re: Transportation Fund for Clean Air County Program Manager Expenditure Plans for Fiscal Year Ending 2022

## RECOMMENDED ACTIONS

Recommend Board of Directors:

- 1. Approve the allocation of new Transportation Fund for Clean Air (TFCA) revenue to each of the nine County Program Managers (CPM) for Fiscal Year Ending (FYE) 2022, as listed in Column A of Table 1; and
- 2. Authorize the Executive Officer/APCO to enter into funding agreements with the CPMs for TFCA revenues to be programmed in FYE 2022 as listed in Column C of Table 1.

## BACKGROUND

In 1991 the California State Legislature authorized the Bay Area Air Quality Management District (Air District) to impose a \$4 surcharge on motor vehicles registered within the nine-county Bay Area to fund projects that reduce on-road motor vehicle emissions. The legislative requirements that enable the use of the funds are codified in California Health and Safety Code (HSC) Sections 44241 and 44242.

Forty percent of new TFCA revenue is passed through to the designated CPM in each of the nine counties within the Air District's jurisdiction based on each county's proportionate share of vehicle registration fees collected. The Air District awards the other sixty percent to eligible projects and programs it implements directly (e.g., Spare the Air) and to the TFCA Regional Fund program.

Pursuant to HSC Section 44241, CPMs must award TFCA funds to eligible projects within six months of the Air District Board of Directors' (Board) approval of their expenditure plans. Annually, CPMs submit expenditure plans to the Air District specifying the status of their prior year funding that is available for reprogramming and interest accrued. The Board adopted the policies and cost-effectiveness criteria for expenditure of CPM TFCA funds in FYE 2022 on November 18, 2020.

## DISCUSSION

The Air District received proposed expenditure plans from all nine CPMs. Table 1 shows the TFCA monies that are estimated to be available to CPMs in FYE 2022:

- **Column A** shows the new revenue projected to accrue from Department of Motor Vehicles (DMV) revenue from each county's proportionate share of vehicle registration fees collected.
- **Column B** shows TFCA carry-over funds available for reprogramming as reported by CPMs in their expenditure plans. Carry-over funds include TFCA monies from projects that were recently completed under budget and/or canceled, and any interest earned.
- **Column C** shows total amount of TFCA funds that are estimated to be available to CPMs in FYE 2022 (sum of values in columns A and B).

| _                                                   | -                             |                            |                              |
|-----------------------------------------------------|-------------------------------|----------------------------|------------------------------|
|                                                     | Α                             | В                          | С                            |
| County Program Manager                              | Estimated New<br>TFCA Revenue | Reprogrammed<br>TFCA Funds | Total FYE 2022<br>TFCA Funds |
| Alameda County Transportation<br>Commission         | \$1,907,600                   | \$488,347                  | \$2,395,947                  |
| Contra Costa Transportation<br>Authority            | \$1,541,700                   | \$110,838                  | \$1,652,538                  |
| Transportation Authority of Marin                   | \$335,800                     | \$21,146                   | \$356,946                    |
| Napa Valley Transportation<br>Authority             | \$191,700                     | \$15,489                   | \$207,189                    |
| San Francisco County<br>Transportation Authority    | \$672,700                     | \$101,754                  | \$774,454                    |
| San Mateo City/County<br>Association of Governments | \$1,055,800                   | \$193,328                  | \$1,249,128                  |
| Santa Clara Valley Transportation<br>Authority      | \$2,362,600                   | \$531,044                  | \$2,893,644                  |
| Solano Transportation Authority                     | \$376,200                     | \$10,956                   | \$387,156                    |
| Sonoma County Transportation<br>Authority           | \$542,900                     | \$13,262                   | \$556,162                    |
| TOTAL                                               | \$8,987,000                   | \$1,486,164                | \$10,473,164                 |

# Table 1: Proposed Allocation of Funding for County Program Managers in FYE 2022

## BUDGET CONSIDERATION/FINANCIAL IMPACT

None. TFCA revenue is generated from DMV registration fees collected and 40% of the TFCA funds are passed through to the CPMs. Administrative costs for the CPMs and the Air District are reimbursed by TFCA program revenue.

Respectfully submitted,

Jack P. Broadbent Executive Officer/APCO

Prepared by: <u>Hannah Cha</u> Reviewed by: <u>Ken Mak, Minda Berbeco, and Karen Schkolnick</u>

## BAY AREA AIR QUALITY MANAGEMENT DISTRICT Memorandum

| To: | Chairpersons David Canepa and Katie Rice, and Members        |
|-----|--------------------------------------------------------------|
|     | of the Mobile Source Committee and Climate Impacts Committee |

From: Jack P. Broadbent Executive Officer/APCO

Date: April 14, 2021

Re: <u>Clean Cars for All Program Funding</u>

## **RECOMMENDED ACTIONS**

Recommend the Committee:

- 1. Adopt a resolution authorizing the Executive Officer/APCO to accept, obligate, and expend up to \$3 million from the California Air Resources Board for the Bay Area Clean Cars for All Program; and
- 2. Authorize the Executive Officer/APCO to enter into all agreements necessary to accept, obligate, and expend this funding.

## BACKGROUND

Through the Clean Cars for All Program (Program or CCFA) the Air District provides incentives for low-income households (up to 400% of the Federal Poverty Level) to retire older, high-polluting vehicles and replace them with a newer, cleaner vehicle or with alternative transportation options (e.g. Transit card or e-bikes). Vehicles eligible for purchase or lease include hybrid electric, plug-in hybrid, or electric vehicles. The Program reduces criteria pollutants and greenhouse gas emissions throughout the Bay Area and supports the goal of equitable access to electric vehicles and clean transportation.

The Program was launched in March 2019 through an initial \$5 million grant from the California Air Resources Board (CARB) from the California Climate Investments (CCI) initiative that puts Cap-and-Trade dollars to work reducing greenhouse gas emissions. CARB requirements focused Program funding for disadvantages communities (based on CalEnviroScreen) which limited program eligibility to 76 zip codes in the Bay Area.

On February 6, 2019, the Air District's Board of Directors authorized the acceptance of additional CARB funding from the Volkswagen settlement fund. This agreement between the Air District and CARB was finalized in June 2019 and provided an additional \$5 million over two years. In December 2019, the Air District Board of Directors authorized the acceptance of an additional \$4 million in CARB CCI funds for the Program. These funds were quickly allocated and in the absence of new state funding the Air District allocated \$10 million in Transportation Fund for

Clean Air (TFCA) funds to continue support and operations for the Program in 2020. The Air District allocates TFCA program funds under the statutory authority and requirements set forth in the California Health and Safety Code Sections 44241 and 44242.

The demand for the CCFA incentives has steadily increased since the Program began. As of early April 2021, over 1,760 applications have been awarded in the Bay Area. The projects completed to date reduce more than 13 tons of criteria pollutants and more than 3,400 tons of tailpipe Carbon Dioxide (CO2) emissions per year. The Program quickly allocates new funding to qualified low-income residents and is an important tool in achieving our air quality and climate goals.

# DISCUSSION

In January 2021, CARB notified the Air District that up to \$3 million was available in Air Quality Improvement Program (AQIP) funds for the Air District's Clean Cars for All Program. CARB requires the Air District Board of Directors adopt a resolution to accept these funds before it will enter into a contract with the Air District for the additional Program funds.

This funding will allow the Air District to continue providing incentives to low-income residents in disadvantaged communities. Up to 15% of the funds may be used by the Air District to administer the Program, with 10% available to support Air District staff costs to manage applications and cases. The remaining 5% may be used to subcontract with third party entities to help increase participation from low-income consumers in disadvantaged communities. Additional updates about the Clean Cars for All Program will be shared as part of the staff presentation.

# BUDGET CONSIDERATION/FINANCIAL IMPACT

None. These funds from CARB are considered "pass-through" funds, which are offered to grantees directly or to reduce the purchase or lease costs for vehicles. Funds from CARB also cover Air District staff and other program costs.

Respectfully submitted,

Jack P. Broadbent Executive Officer/APCO

Prepared by:Tin LeReviewed by:Anthony Fournier

Attachment 6A: Resolution Accepting Clean Cars for All Program funds from the California Air Resources Board

# AGENDA 6A - ATTACHMENT

# BAY AREA AIR QUALITY MANAGEMENT DISTRICT

# RESOLUTION NO. 2021-\_\_\_\_

## A Resolution Accepting Clean Cars for All Program Funds From the California Air Resources Board

WHEREAS, the purpose of this Resolution is to authorize the Bay Area Air Quality Management District (Air District) to accept, obligate, and expend up to \$3 million, in funding from the California Air Resources Board (CARB), to administer the Bay Area Clean Cars for All Program; and to authorize the Executive Officer/Air Pollution Control Officer to execute all necessary agreements, required documents, and amendments required to expend this funding;

WHEREAS, item 3900-101-3119 of the California Budget Act of 2020 (Senate Bill 74, Mitchell, Chapter 6, Statutes of 2020) directed Air Quality Improvement Program (AQIP) funds for Mobile Source programs like the Clean Cars for All Program (previously named the EFMP and EFMP Plus-up Program), a vehicle retirement and replacement program;

WHEREAS, in January 2021, CARB staff notified the Air District that CARB will award at least \$3 million in FY 2020-21 AQIP Funds to the Air District to support the Bay Area Clean Cars for All Program;

WHEREAS, CARB will authorize a grant of up to \$3 million to the Air District to continue to implement the Clean Cars for All program, upon approval by the Board of Directors to accept such grant of funds;

NOW, THEREFORE, BE IT RESOLVED that the Board of Directors hereby approves the Air District's acceptance of CARB funds and commits the Air District to comply with the CARB Clean Cars for All regulatory requirements.

BE IT FURTHER RESOLVED that the Board of Directors hereby approves the Executive Officer/Air Pollution Control Officer to accept, obligate, and execute all agreements, required documents, and any amendments thereto to implement and carry out the purposes of this resolution.

The foregoing resolution was duly and regularly introduced, passed and adopted at a regular meeting of the Board of Directors of the Bay Area Air Quality Management District on the Motion of Director \_\_\_\_\_\_, seconded by Director \_\_\_\_\_\_, on the \_\_\_\_\_ day of \_\_\_\_\_\_, 2021 by the following vote of the Board:

| AYES:    |                                                                                                        |
|----------|--------------------------------------------------------------------------------------------------------|
| NOES:    |                                                                                                        |
| ABSTAIN: |                                                                                                        |
| ABSENT:  |                                                                                                        |
| ATTEST:  | Cindy Chavez<br>Chair of the Board of Directors<br>John Bauters<br>Secretary of the Board of Directors |