

DISTRICT

AGENDA: 4

Proposed Fiscal Year End 2016 Budget Budget and Finance Committee

April 22, 2015

Jeff McKay Deputy Air Pollution Control Officer





Status of Current Fiscal Year End (FYE) 2015

Review of Revenue and Expenditure FYE 2016

Review of Proposed Policy Recommendations



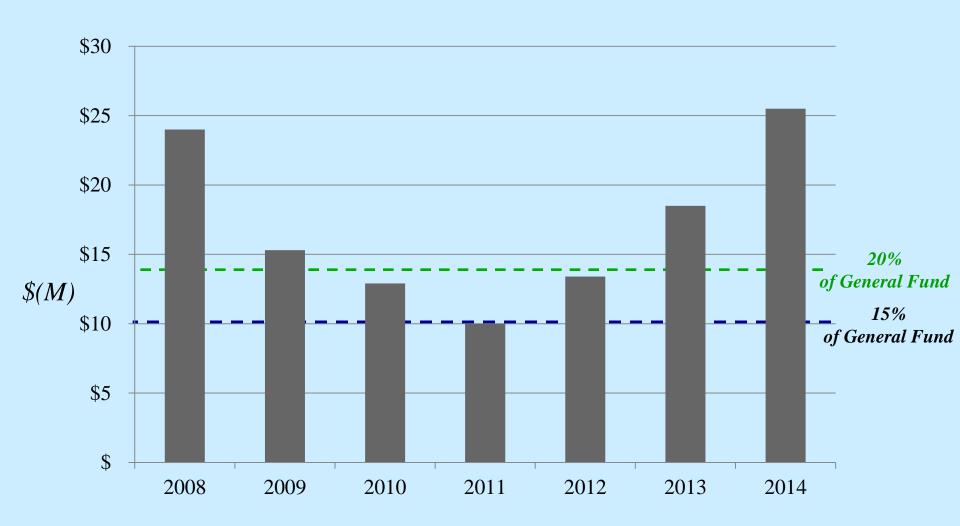
Out of \$65 M Budget

As of April 2015:

- Permit Fee revenue on target
- Property Tax revenue on target
- Expenditures on target



DISTRICT RESERVE FUNDS Audited Values





APPROVED RESERVE TRANSFERS FYE 2015

During FYE 2015 Board Approved Transfers:

- \$1M for 375 Beale Street Design and Construction
- \$1.4M for JDE Software Upgrade

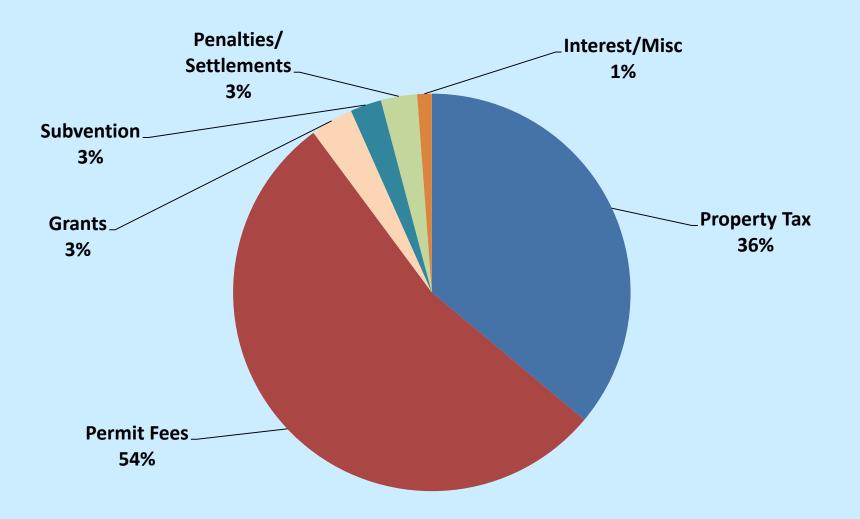


(Excludes New Building Financing)

- \$72.5 M General Fund Budget
- Incorporates Cost Recovery Policy
- Additional GHG funding for 2 new positions
- Hire Staff: From 329 to 334 filled positions
- Addresses Retirement Liabilities
- Includes 2.6% COLA
- Use of Reserves & Proposed Reserve Policy



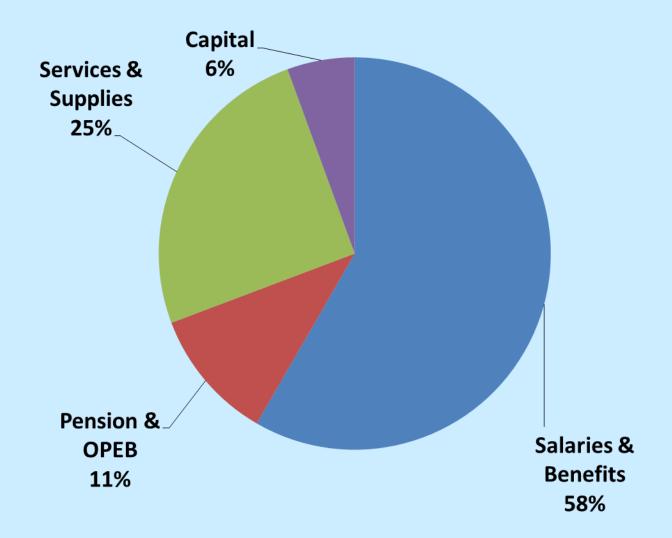
GENERAL FUND REVENUE SOURCES (FYE 2016 Proposed Budget)



Excludes Building Proceeds

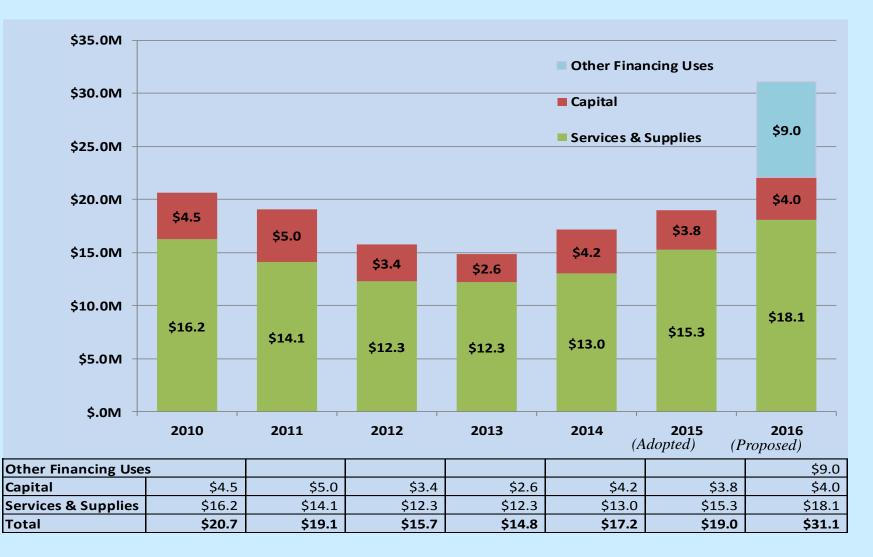


GENERAL FUND EXPENDITURES (FYE 2016 Proposed Budget)



Excludes Building Financing

CAPITAL and SERVICES & SUPPLIES





- Fourth year of Cost Recovery Policy
 - Average 6.4% fee increase in FYE 2016 budget
 - Additional GHG fees to cover new programs
 - Strong involvement by regulated community



CLIMATE PROGRAM STAFFING

- Implementation of the Air District's 10-Point Climate Action Work Plan
- 4.6 cents per ton of GHG implemented over 2 years
 - 4 Positions (2 in 2015 and 2 in 2016)
 - Planning (2)
 - Inspection (1)
 - Technical (1)



FYE 2015 Budgeted Positions	329
FYE 2016 Recommended Positions	5
Total Budgeted Positions	334



FYE 2016 FUND BALANCE SUMMARY

	6/30/2014	6/30/2015	6/30/2016
FUND BALANCES	Audited	Projected	Projected
Reserve for Building and Facilities	\$ 500,000	\$ 500,000	\$ -
Reserve for Capital Equipment Contingency	\$ 1,000,000	\$ 1,000,000	\$ 1,360,000
Reserve for Economic Contingency (20%)	\$ 10,114,309	\$ 10,114,309	\$ 14,501,024
Reserve for Fleet Contingency	\$ -	\$ -	\$ 1,000,000
Reserve for IT-Desktop Equipment	\$ 500,000	\$ 500,000	\$ 500,000
Reserve for IT - Event Response	\$ 500,000	\$ 500,000	\$ 500,000
Reserve for JD Edwards Software Upgrade	\$ 1,000,000	\$ 1,000,000	\$ -
Reserve for Pension & Post Employment Liability	\$ 1,800,000	\$ 1,800,000	\$ 1,600,000
Reserve for Tech- GHG Monitoring Equipment	\$ 360,900	\$ 360,900	\$ 360,900
Reserve for Tech- Meterological Network Equipment	\$ 417,100	\$ 417,100	\$ 417,100
Reserve for Tech- Mobile Monitoring Instruments	\$ 450,000	\$ 450,000	\$ 450,000
Reserve for GHG Abatement Technology Study	\$ -	\$ -	\$ 500,000
Reserve for Woodsmoke Program	\$ -	\$ -	\$ 1,000,000
Reserve for Worker's Comp Self -Funding	\$ 1,000,000	\$ 1,000,000	\$ 1,000,000
Unreserved and Undesignated	\$ 7,404,751	\$ 7,404,751	\$ -
Prior Approved Transfers	\$ -	\$ (1,858,036)	\$ -
Proposed Use of Fund Balance	\$ -	\$ -	\$ (1,316,825)
TOTAL SPECIAL RESERVES	\$ 25,047,060	\$ 23,189,024	\$ 21,872,199
Building Proceeds	\$ 14,668,200	\$ 14,668,200	\$ 14,168,200
Building Financing Cost	-	(500,000)	(9,000,000)
TOTAL BUILDING PROCEEDS	\$ 14,668,200	\$ 14,168,200	\$ 5,168,200
TOTAL FUND BALANCE	\$ 39,715,260	\$ 37,357,224	\$ 27,040,399

13



FYE 2016 USE OF RESERVES RECOMMEDATIONS

375 Beale Building Acquisition	\$9,000,000
Information Technology	\$900,000
Lab & Monitoring Equipment	\$416,825
	\$10,316,825



- Current Fund Balance Policy: 15% of General Fund Expenditures
 - FYE 2016 Budget of \$73M = \$11M (minimum)
 - Proposed Policy: 20% = \$14.5M (minimum)



CalPERS Retirement

- \$232M Obligation 77% Funded
- \$53M Unfunded
- ➢ OPEB Medical
 - \$50M Obligation 40% Funded
 - \$30M Unfunded



- CalPERS projects required contributions will increase from about 15% of salary to about 20% of salary over five years.
- \blacktriangleright Required contribution (ARC) FYE 2016 = \$5.25M
- ➢ Proposed FYE 2016 Prefund = \$250,000:
 - 105% of ARC = \$5.5M



- Reduce year-to-year changes in future budgets
- Use CalPers return on funds to reduce future obligations



- ➢ Unfunded Liability =\$30M
- ➢ FYE2016 OPEB Estimated Normal Cost = \$2M
- > Propose continuation of prefund amount = 3M
- Proposed Policy: 90% minimum funded level
- > No target date in Policy



➢ 375 Beale Street projected acquisition date: January 2016

- Contribution of \$9M; reducing obligation
- FYE 2016 Monthly Base Financing is \$100,000
- HOA approximately \$1M/year, SSO additional
- ➢ 939 Ellis Street monthly lease of \$91,925
 - Lease becomes \$114,906 beginning October 1, 2015



SUMMARY Budget FYE 2016

- Budget balanced
- ➢ Reserve drawdown of \$1.3M
- Budgeted positions increased to 334
- > Other Post-Employment Benefits (OPEB):
 - Contribution remains at \$3M
 - 90% Funding Target
- ➤ Additional CalPERS contribution (\$250K)
- ➢ Minimum Reserve increased to 20% of Budget



RECOMMENDATIONS

- Consider recommending that the Board of Directors:
 - 1. Adopt the FYE 2016 Proposed Budget
 - 2. Approve 20% Minimum Reserve Policy
 - 3. Approve 90% OPEB Funding Target Policy





- > April 15 Held 1st Public Hearing on Proposed Fees
- > May $20 1^{st}$ Public Hearing on Proposed Budget
- > June $3 2^{nd}$ Public Hearing and Adoption of:
 - 1. Proposed Fees
 - 2. Proposed Budget

AGENDA: 5



Bay Area Air Quality Management District

Budget & Finance Committee Meeting April 22, 2015

Third Quarter Financial Report Fiscal Year Ending (FYE) 2015

Stephanie Osaze Finance Manager



BAY AREA Air Quality Management

General Fund Reporting on 3rd Quarter financial results (July 1, 2014 – March 31, 2015):

- Revenues
- Expenditures
- Investments
- General Fund Balance
- Purchasing Report Requirements



3rd Quarter Results FYE 2015

BAY AREA

AIR QUALITY

MANAGEMENT

DISTRICT

General Fund - Revenues

Major Categories	FYE 2015 Budget	'E 2015 Actual s of 3/31/2015)	Percentage of Budgeted Revenues	
County receipts	\$ 22,523,540	\$	14,143,237	63%
Permit Fees	\$ 27,519,936	\$	26,344,843	96%
Title V Permit Fees	\$ 3,867,100	\$	4,039,072	104%
Asbestos Fees	\$ 2,300,000	\$	2,387,824	104%
Toxic Inventory Fees	\$ 554,359	\$	361,974	65%
Penalties and Settlements	\$ 1,720,000	\$	1,876,389	109%
Interest Revenue	\$ 190,000	\$	137,312	72%
Miscellaneous Revenue	\$ 114,717	\$	67,193	59%
Total Revenues	\$ 58,789,652	\$	49,357,843	84%



Revenue Comparison

BAY AREA

AIR QUALITY

MANAGEMENT

DISTRICT

Prior Year vs. Current Year

		FYE 2014		FYE 2015		
	(As d	of March 31, 2014)	(As	s of March 31, 2015)	<u>\$</u> [DIFFERENCE
County receipts	\$	13,680,809	\$	14,143,237	\$	462,428
Permit Fee receipts	\$	24,241,276	\$	26,344,843	\$	2,103,567
Title V Permit Fees	\$	3,379,635	\$	4,039,072	\$	659,437
Asbestos Fees	\$	2,020,834	\$	2,387,824	\$	366,991
Toxic Inventory Fees	\$	439,115	\$	361,974	\$	(77,141)
Penalties and Settlements	\$	2,306,306	\$	1,876,389	\$	(429,917)
Interest Revenue	\$	598,623	\$	137,312	\$	(461,311)
Miscellaneous Revenue	\$	113,609	\$	67,193	\$	(46,416)
TOTAL REVENUES	\$	46,780,206	\$	49,357,843	\$	2,577,637



3rd Quarter Results FYE 2015

BAY AREA AIR QUALITY

MANAGEMENT

DISTRICT

General Fund - Expenses

Major Categories	FY 2015 Budget			E 2015 Actual s of 3/31/2015)	Percentage of Budgeted Expenditures
* Personnel - Salaries	\$	35,030,516	\$	24,978,191	71%
* Personnel - Fringe Benefits	\$	15,399,074	\$	12,125,074	79%
Operational Services and Supplies	\$	21,267,586	\$	10,858,632	51%
Capital Outlay	\$	5,295,352	\$	2,621,384	50%
Total Expenditures	\$	76,992,528	\$	50,583,281	66%
* Consolidated (Includes Special Fu	nds)				



Expenditure Comparison

BAY AREA Air Quality

MANAGEMENT

DISTRICT

Prior Year vs. Current Year

		FYE 2014 (As of March 31, 2014)	FYE 2015 (As of March 31, 2015)	\$ [DIFFERENCE
*Personnel - Salaries	\$	24,366,343	\$ 24,978,191	\$	611,848
*Personnel - Fringe Benefits	\$	11,437,961	\$ 12,125,074	\$	687,113
Operational Services and Supplies	\$	9,785,438	\$ 10,858,632	\$	1,073,194
Capital Outlay	\$	2,370,226	\$ 2,621,384	\$	251,158
TOTAL EXPENDITURES	\$	47,959,968	\$ 50,583,281	\$	2,623,313
*Consolidated includes Special Fun	ds				



AIR QUALITY

MANAGEMENT

3rd Quarter Results FYE 2015

Investments

DISTRICT

Cash and Investments with County Treasury:							
(Based on the March 2015 Account Balance)							
General Fund	\$52,512,174						
TFCA	\$74,112,609						
MSIF	\$34,423,877						
Carl Moyer	\$2,159,235						
CA Goods Movement	\$13,097,006						
TOTAL	<u>\$176,304,901</u>						



General Fund - Fund Balance

AIR QUALITY	FUND BALANCES	6/30/2014 Audited	Bo	ard Approved Transfer	6/30/2015 Projected
DISTRICT		muncu		ITansiei	Hojecteu
2.0.0					
	Reserve for Building and Facilities	\$ 500,000	\$	(500,000)	\$ -
	Reserve for Capital Equipment Contingency	\$ 1,000,000			\$ 1,000,000
	Reserve for Economic Contingency	\$ 10,114,309			\$ 10,114,309
	Reserve for IT-Desktop Equipment	\$ 500,000			\$ 500,000
	Reserve for IT- Event Response	\$ 500,000			\$ 500,000
	Reserve for JD Edwards Software Upgrade	\$ 1,000,000	\$	(1,000,000)	\$ _
	Reserve for Pension & Post Employment Liability	\$ 1,800,000			\$ 1,800,000
	Reserve for Tech- GHG Monitoring Equipment	\$ 360,900			\$ 360,900
	Reserve for Tech- Meterological Network Equipment	\$ 417,100			\$ 417,100
	Reserve for Tech- Mobile Monitoring Instruments	\$ 450,000			\$ 450,000
	Reserve for Worker's Comp Self - Funding	\$ 1,000,000			\$ 1,000,000
	Unreserved and Undesignated	\$ 7,404,751	\$	(358,036)	\$ 7,046,715
	TOTAL SPECIAL RESERVES	\$ 25,047,060	\$	(1,858,036)	\$ 23,189,024
	Building Proceeds	\$ 14,668,200	\$	(500,000)	\$ 14,168,200
	TOTAL BUILDING PROCEEDS	\$ 14,668,200	\$	(500,000)	\$ 14,168,200
	TOTAL FUND BALANCE	\$ 39,715,260	\$	(2,358,036)	\$ 37,357,224
					 8



Section 4.3 of the Purchasing Procedures states:

Recurring payments of routine business needs such as utilities, licenses, office supplies etc. that are more than \$70,000 shall be presented in the Quarterly Financial Report.

In an effort of full disclosure, the list also includes benefit payments.



FYE 2015 Vendor Payments

BAY AREA

AIR QUALITY

MANAGEMENT

DISTRICT

Cumulative Vendor Payments in Excess of \$70,000 without Board Review

	VENDOR NAME	AMOUNT PAID (July 2014 - March 2015)	Explanation
1	ALLIANT INSURANCE SERVICES	416,584	Various Business Insurance Policies
2	CA PUBLIC EMPLOYEE RETIREMENT SYSTEM	4,716,788	Health Insurance Plan
3	CA PUBLIC EMPLOYEE RETIREMENT SYSTEM	6,373,962	Retirement Benefits & 457 Supplemental Plan
4	САРСОА	620,241	Pass through EPA grants
5	COMPUCOM SYSTEMS, INC.	150,120	Microsoft license agreement
6	COMPUTER DISCOUNT WAREHOUSE	77,249	IT Servers Maintenance
7	CSAC EXCESS INSURANCE AUTHORITY	551,941	Life Insurance Plan & LTD Insurance
8	CUBIC TRANSPORTATIONS SYSTEMS	241,312	Clipper Transit Subsidy
9	DIRECT MAIL CENTER	84,222	Bulk Mailing Services
10	EMPLOYEE BENEFIT SPECIALISTS	189,611	Medical & Dependent Care Flexible Spending Plan
11	ENTERPRISE FLEET SERVICES	379,404	Fleet Leasing and Maintenance services



FYE 2015 Vendor Payments

BAY AREA Air Quality

MANAGEMENT

DISTRICT

Cumulative Vendor Payments in Excess of \$70,000 without Board Review

	VENDOR NAME	AMOUNT PAID (July 2014 - March 2015)	Explanation
12	EPLUS TECHNOLOGY, INC.	138,543	Cisco Maintenance and Support
13	HARTFORD LIFE INS. CO.	303,873	457 Supplemental Insurance
14	NETAPP INC.	85,198	SF & SAC Net Application Support
15	PACIFIC GAS & ELECTRIC COMPANY	309,566	Utilities
16	PREFERRED BENEFIT INSURANCE AD	521,198	Dental Insurance Plan
17	RENNE SLOAN HOLTZMAN & SAKAI	138,868	Human Resources Consulting Services
18	RICHMOND PARKWAY BUSINESS PARK	166,950	Building Lease
19	SONOMA TECHNOLOGY INC.	119,873	Programming & Special Studies
20	THERMO ENVIRONMENTAL INSTRUMENTS	153,580	Air monitoring and source test instrumentation
21	VERIZON WIRELESS	146,630	Cell phone services

AGENDA: 6



Budget & Finance Committee

April 22, 2015

Renewal of IT Infrastructure

Damian Breen Deputy Air Pollution Control Officer



- Procurement Through 6 Year Lease
 - Flattens annual infrastructure expenditures
 - Creates a uniform and supportable environment
 - Takes advantage of volume discount pricing
- 2010 Procurement
 - \$2M capital lease for IT infrastructure
 - \$368,000 annual payments due in July for 6 years
 - Final payment due July 2015, Fiscal Year Ending (FYE) 16



CURRENT INFRASTRUCTURE



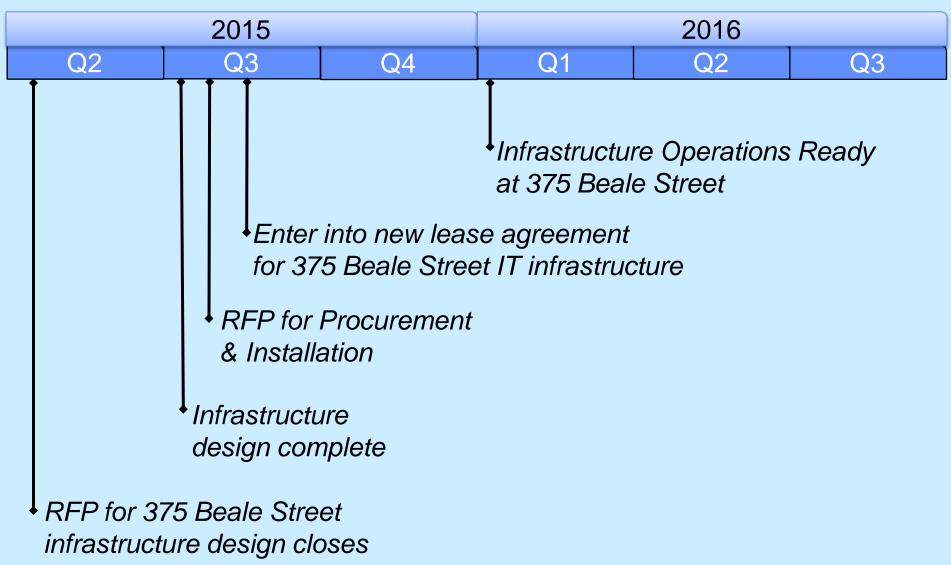


NEW IT PROCUREMENT

- New IT Infrastructure Cycle for 375 Beale Street Move
 - Board approved prepayment of previous lease
 - New infrastructure cycle to start with move
- New Infrastructure Implementation
 - Bids received for 375 Beale Street IT infrastructure design services RFP
 - Procurement and installation of new infrastructure in early FYE 16

BAYAREA AIRQUALITY MANAGEMENT District

PROJECTED TIMELINE





CURRENT ACTION

- Informational Only No Current Action Required
- Upcoming Actions
 - The Board will be asked to approve award of infrastructure design contract on the May 6, 2015 consent calendar
 - The Board will be asked to approve a new infrastructure implementation contract and lease in early FYE 16