

DISTRICT

# Proposed Amendments to Regulation 3: Fees

Budget & Finance Committee Meeting March 26, 2014

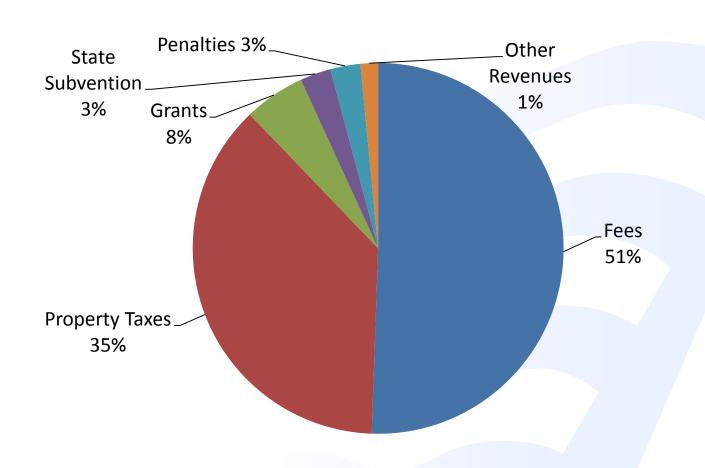
> Jeff McKay Deputy Air Pollution Control Officer



#### **Presentation Outline**

- 1. Cost Recovery Background
- 2. Draft Fee Amendments
- 3. Public comments received
- 4. Rule Development Schedule

### **Revenue Sources - FYE 2013**





## **Cost Recovery Background**

- ➤ Air District has authority to assess fees to recover the reasonable costs of regulating stationary sources
- Fee revenue falls short of overall full cost recovery
  - FYE 2010: Cost recovery = 64%
  - FYE 2011: Cost recovery = 67%
  - FYE 2012: Cost recovery = 76%
  - FYE 2013: Cost recovery = 80%
- > Cost recovery gap is filled by county tax revenue



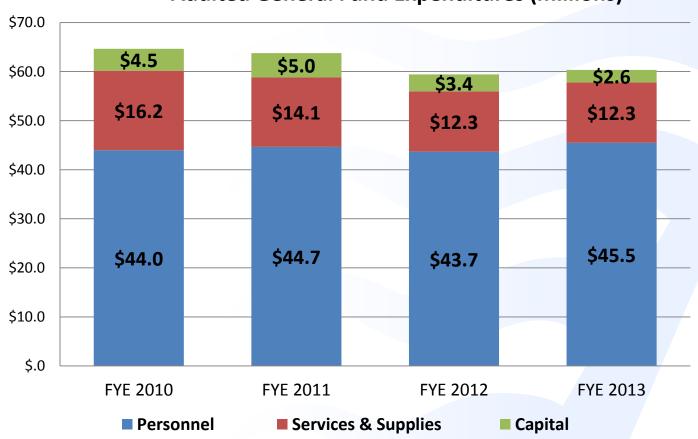
### **Cost Recovery Policy**

- > Sets goal of increasing cost recovery to 85% by FYE 2016
- Fee amendments are made in consideration of cost recovery analyses conducted at the fee schedule-level
- ➤ Air District implements feasible cost containment measures



### **Trends in Cost Cutting**

#### **Audited General Fund Expenditures (millions)**







Revenue from Fee Schedule	Change in Fees	Fee Schedules
Exceeds 95% of costs	2% increase (CPI)	C, G-5, M, N, Q,U,V
85 – 95% of costs	7% increase	B, D, I
75 – 84% of costs	8% increase	F, G-4
Less than 75% of costs	9% increase	A, E, G-1, G-2, G-3, H, K, L, P, R, S



#### **Fee Schedules with 2% increase**

• Schedule C: Stationary Containers for the Storage of Organic

Liquids

• Schedule G-5: Petroleum Refinery Flares

Schedule M: Major Stationary Source Fees

• Schedule N: Toxic Inventory Fees

Schedule Q: Contaminated Soil & Removal of Underground

Storage Tanks

• Schedule U: Indirect Source Fees

• Schedule V: Open Burning Fees



#### **Fee Schedules with 7% increase**

• Schedule B: Combustion of Fuel

• Schedule D: Gasoline Transfer at Gasoline Dispensing

Facilities, Bulk Plants & Terminals

• Schedule I: Dry Cleaners

#### **Fee Schedules with 8% increase**

• Schedule F: Misc. Sources (storage silos, abrasive blasting)

• Schedule G-4: Misc. Sources (cement kilns, sulfur removal &

coking units, acid manufacturing)



#### **Fee Schedules with 9% increase**

• Schedule A: Hearing Board Fees

• Schedule E: Solvent Evaporating Sources

• Schedule G-1: Misc. Sources (glass manufacturing, soil

remediation)

• Schedule G-2: Misc. Sources (asphaltic concrete, furnaces)

• Schedule G-3: Misc. Sources (metal melting, cracking units)

• Schedule H: Semiconductor and Related Operations

• Schedule K: Solid Waste Disposal Sites

• Schedule L: Asbestos Operations

• Schedule P: Major Facility Review Fees

• Schedule R: Equipment Registration Fees

• Schedule S: Naturally Occurring Asbestos Operations





#### **Greenhouse Gas Fees**

- ➤ Increase from \$0.048 to \$0.09 per metric ton of carbon dioxide equivalent emissions
- ➤ Necessary to implement Board's Climate Protection Resolution
- ➤ Increase in revenue expected to be \$800,000
- ➤ 4 to 15% overall increase in permit fees
- > 500 facilities impacted



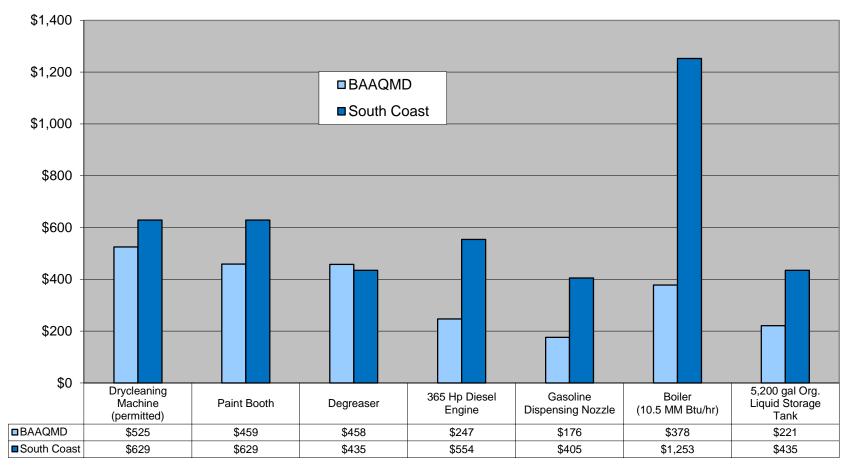
# Impact on Small Businesses

#### ➤ Proposed FYE 2015 fee increases:

Facility Type	Facility Description	Fee Increase	Total Fee
Gas Station	10 multi-product gasoline nozzles	\$186	\$2,932
Dry Cleaner (permitted)	One machine: 1,400 lb/yr Perc emissions	\$31	\$556
Dry Cleaner (registered)	One machine: 800 lb/yr VOC emissions	\$14	\$173
Auto Body Shop	One spray booth: 400 gal/yr paint	\$37	\$495
Back-up Generator	One 300 hp engine	\$15	\$262



### Bay Area/South Coast AQMD Fee Comparison - FYE 2014








#### **Public Comments**

- Feb. 18, 2014 Public workshop
  - Two attendees plus webcast audience
- > No written comments received to date



### Rule Development Schedule

- **≻** February 18, 2014
  - Public workshop
- > April 16, 2014
  - Board of Directors first public hearing to receive testimony only
- > June 4, 2014
  - Board of Directors second public hearing to consider adoption
- > July 1, 2014
  - Proposed effective date of fee amendments





#### **OUTLINE**

- Status of Current Year (Fiscal Year End 2014)
- Overview of Revenue and Expenditure FYE 2015
- Detailed Review of Revenue and Expenditure



## Revenue Projections for Current Fiscal Year FYE 2014

#### Out of \$64 M Budget

As of March, 2014:

- o Permit Fee revenue slightly under budget
- Property Tax revenue on target
- Expenditures on target

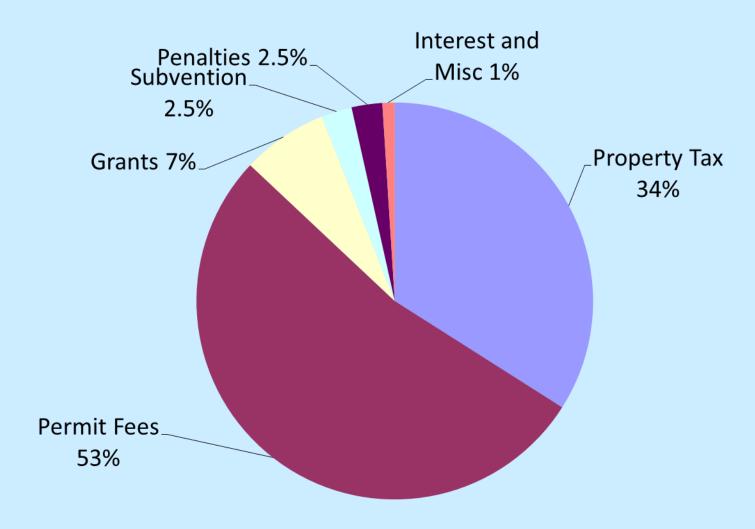


## **OVERVIEW Proposed Budget for FYE 2015**

- \$ 65.6 M General Fund Budget
- Incorporates Cost Recovery Policy
- New GHG Funding for 4 new positions
- Hire Staff: From 310 to 329 filled positions
- Addresses Retirement Liabilities
- Anticipates new EA Contract
- Reserves Allocated for some Capital Items

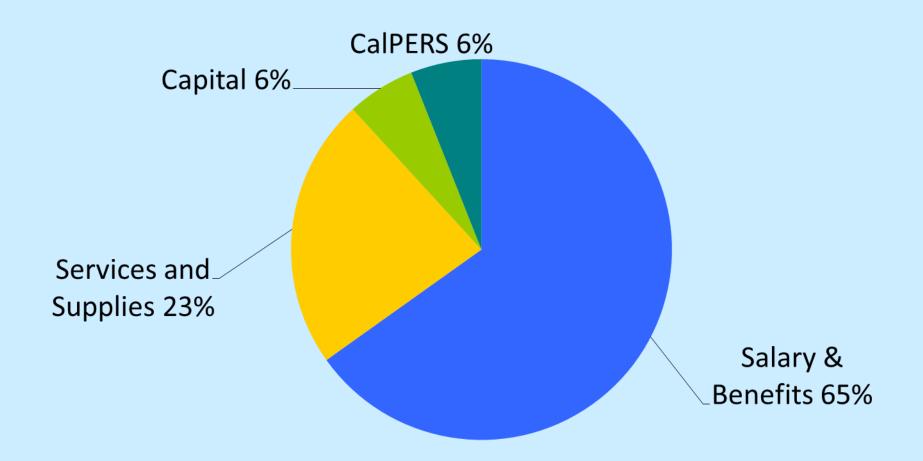


## GENERAL FUND REVENUE SOURCES (FYE 2015 PROPOSED BUDGET)



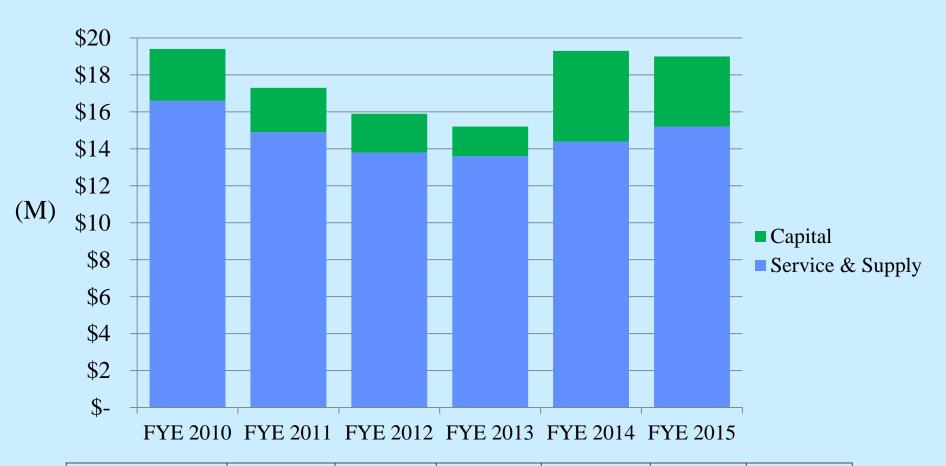


## GENERAL FUND EXPENDITURES (FYE 2015 PROPOSED BUDGET)





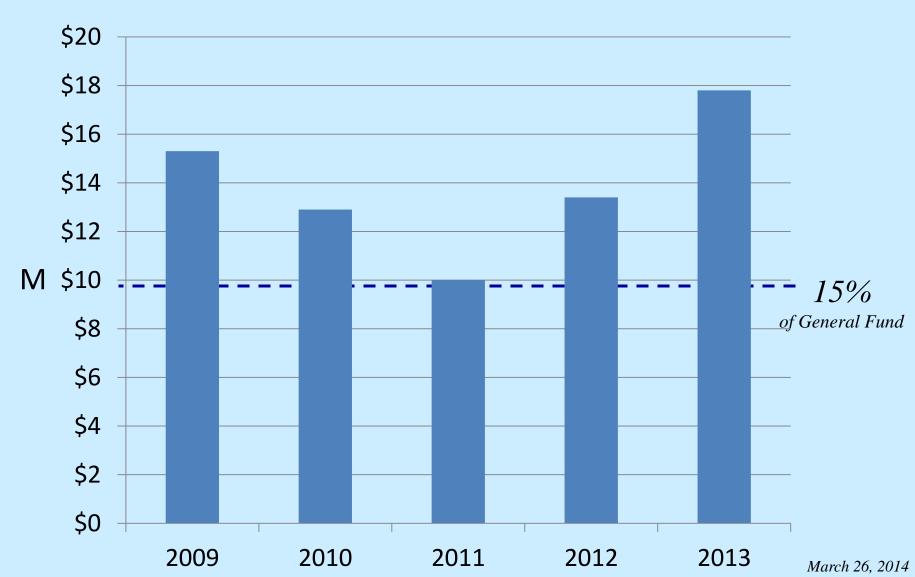
#### **EXPENSE** and **CAPITAL**



	<u>FY</u>	E 2010	<u>FY</u>	<u>′E 2011</u>	<u>FY</u>	<u>′E 2012</u>	<u>F\</u>	/E 2013	<u>FY</u>	<u>E 2014</u>	<u>FY</u>	E 2015
Service & Supply	\$	16.6	\$	14.9	\$	13.8	\$	13.6	\$	14.4	\$	15.2
Capital	\$	2.8	\$	2.4	\$	2.1	\$	1.6	\$	4.9	\$	3.8
Total	\$	19.40	\$	17.30	\$	15.90	\$	15.20	\$	19.30	\$	19.00



## **DISTRICT RESERVE FUNDS**Audited Values





## RESERVES DESIGNATED FOR SPECIFIC CAPITAL ITEMS

JD Edwards Software Upgrade	\$ 3	1,000,000
IT-Desktop Equipment	\$	500,000
IT-Event Response	\$	500,000
GHG Monitoring Equipment	\$	360,900
Meterological Network Equipment	\$	417,100
Mobile Monitoring Instruments	\$	450,000



#### **CURRENT STAFFING LEVELS**

Total Authorized	365
Current Level	310
Current Vacancies	55



#### STRATEGIC STAFFING PRINCIPLES

- Ensure mandated programs are supported
- Hire for positions that will enhance operational efficiencies in the future
- Hire to advance policy direction from the Board
- Implement 10-Point Climate Action Work Plan
- Identify shared services efficiencies for upcoming move
- Continually evaluate priorities



#### STAFFING CONSIDERATIONS

- Reviewed the Agency from the ground up
- Executive Management Input
- Evaluated needs to meet our goals and decided to fill
   15 vacancies



#### FILLED VACANCIES FOR FYE 2015

Division	Title
Planning	Rule Development Manager
Planning	Senior Advanced Projects Advisor
Technical	Administrative Secretary
Technical	Air Quality Instrument Specialist
Compliance & Enforcement	Air Quality Inspector (5)
Compliance & Enforcement	Secretary
Administration	Human Resources Analyst
Engineering	Air Quality Engineering Manager
Engineering	Senior Air Quality Engineer
Information Services	Information Services Manager
Information Services	Air Quality Instrument Specialist



#### **CLIMATE PROGRAM STAFFING**

- Implementation of the Air District's 10-Point Climate Action Work Plan
- The Air District's ground breaking GHG Fee will be modified in FYE 2015 Budget
  - An increase of 4.6 cents per ton of GHG
- 4 Positions
  - Planning (2)
  - Inspection (1)
  - Technical (1)



#### STAFFING LEVELS IN FYE 2015

<b>Current Filled Positions</b>	310
Fill Current Vacant Positions	15
<b>Climate Protection Positions</b>	4
Total Budgeted Positions	329



#### FEES

Third year of Cost Recovery Policy

• Average 6.4% Fee increase in FYE 2015 budget

Additional GHG Fees to cover new programs

Strong involvement by Regulated Community



#### **UNFUNDED LIABILITIES**

- CalPERS Retirement
  - > \$220 M Obligation
  - > \$59 M Unfunded
- OPEB Medical
  - > \$51 M Obligation
  - > \$32 M Unfunded



## UNFUNDED LIABILITIES RESPONSE

- CalPERS will increase required contributions from about 12% of salary to about 20% of salary over five years.
- OPEB Medical District has increased contribution to \$3 M.



#### SUMMARY Budget FYE 2015

- Budget balanced
- Current 310 positions increased to 329 in Budget
- Other Post-Employment Benefits (OPEB):
  - Contribution increased to \$3 M